
State of Rhode Island and Providence Plantations

# Personnel Supplement



# Fiscal Year 2008

Donald L. Carcieri, Governor

# Personnel Supplement

# **Table of Contents**

### Page

Introduction and Summary	I-1
Statewide Summary Table	I-12
Agency Summary Table	
FTE Table	
Changes in Full-Time Equivalent Positions from FY 2007 to FY 2008	

#### **General Government**

Department of Administration	
Central Management	3
Legal Services	5
Accounts and Control	7
Budgeting	9
Purchasing	11
Auditing	13
Human Resources	14
Personnel Appeal Board	17
Facilities Management	
Capital Projects and Property Management	
Information Technology	
Library and Information Services	
Statewide Planning	
Security Services	
Energy Resources	
Internal Service Programs	
Assessed Fringe Benefit Savings	
Shut Down Days Savings	
Limited Service Position Savings	
Layoff Savings	47
Demonstrate of Duciness Desculation	
Department of Business Regulation	50
Central Management	
Banking and Securities Regulation	
Commercial Licensing and Racing and Athletics	
Insurance Regulation	
Board of Accountancy	
Department of Labor and Training	
Central Management	61
Workforce Development Services	
Workforce Regulation and Safety	
Income Support	
Injured Workers Services	
Labor Relations Board	

#### General Government - (continued)

Department of Revenue	
Office of the Director of Revenue	
Office of Revenue Analysis	
Lottery Division	
Office of Property Valuation	
Taxation	
Registry of Motor Vehicles	
Legislature	
General Assembly	
Fiscal Advisory Staff to House Finance Committee	
Legislative Council	
Joint Committee on Legislative Services	
Office of the Auditor General	
Office of the Lieutenant Governor	
Secretary of State	
Administration	
Corporations	
State Archives	
Elections and Civics	
State Library	
Office of Public Information	
Internal Service Programs	
Office of the General Treasurer	
General Treasury	
State Retirement System	
Unclaimed Property	
Rhode Island Refunding Bond Authority	
Crime Victim Compensation	
Boards for Design Professionals	
Board of Elections	
Rhode Island Ethics Commission	
Office of the Governor	
Public Utilities Commission	
Rhode Island Commission on Women	

### **Human Services**

Office of Health and Human Services
-------------------------------------

#### Human Services- (continued)

Department of Children, Youth and Families	
Central Management	
Children's Behavioral Health Services	
Juvenile Correctional Services	
Child Welfare	
Department of Elderly Affairs	
Department of Health	
Central Management	
State Medical Examiner	
Family Health	
Health Services Regulation	
Environmental Health	
Health Laboratories	
Disease Prevention and Control	
Department of Human Services	
Central Management	
Child Support Enforcement	
Individual and Family Support	
Veterans' Affairs	
Health Care Quality, Financing and Purchasing	
Department of Mental Health, Retardation, and Hospitals	
Central Management	
Hospitals and Community System Support	
Services for the Developmentally Disabled	
Integrated Mental Health Services	
Hospitals and Community Rehabilitative Services	
Substance Abuse	
Internal Service Programs	
Office of the Child Advocate	
Commission on the Deaf and Hard of Hearing	
Rhode Island Developmental Disabilities Council	
Governor's Commission on Disabilities	
Commission for Human Rights	
Office of the Mental Health Advocate	

#### Education

Department of Elementary and Secondary Education	
Administration of the Comprehensive Education Strategy	
Davies Career and Technical School	
Rhode Island School for the Deaf	
Education Aid	

#### Education- (continued)

Public Higher Education	
Board of Governors/Office of Higher Education	
University of Rhode Island	
Rhode Island College	
Community College of Rhode Island	
Rhode Island Council on the Arts	
Rhode Island Atomic Energy Commission	
Rhode Island Higher Education Assistance Authority	
Rhode Island Historical Preservation and Heritage Commission	
Rhode Island Public Telecommunications	
Authority-WSBE/Channel 36	
-	

## **Public Safety**

Attorney General	
Criminal	
Civil	
Bureau of Criminal Identification	
General	
Department of Corrections	
Central Management	
Parole Board	
Institutional Corrections	
Community Corrections	
Internal Service Programs	
Judicial Department	
Supreme Court	
Superior Court	
Family Court	
District Court	
Traffic Tribunal	
Workers' Compensation Court	
Military Staff	
National Guard	
Emergency Management	
E-911 Emergency Telephone System	
Fire Safety Code Board of Appeal and Review	
Rhode Island State Fire Marshal	
Commission on Judicial Tenure and Discipline	
Rhode Island Justice Commission	
Municipal Police Training Academy	
State Police	
Office of the Public Defender	

Page

#### **Natural Resources**

Department of Environmental Management	
Office of the Director	
Bureau of Natural Resources	
Bureau of Environmental Protection	
Coastal Resources Management Council	
State Water Resources Board	

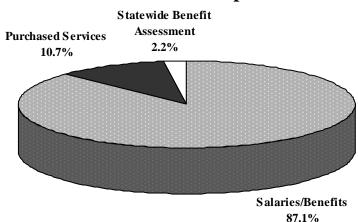
## Transportation

Department of Transportation	
Central Management	
Management and Budget	
Infrastructure (Engineering)	
Infrastructure (Maintenance)	

Footnotes	
Glossary	
Glossary	

# Introduction and Summary Tables

The Governor's FY 2008 recommended budget finances personnel at \$1.7 billion. This includes \$1.493 billion for salary and benefits (87.1 percent), \$182.3 million for purchased services (10.7 percent), and \$32.4 million (2.2 percent) for such statewide benefits as severance, unemployment and workers compensation that are funded by a statewide assessment. This total includes expenditures financed from general revenues, federal grants, restricted receipts, other funds, and internal service funds. After adjusting to reflect internal service fund personnel expenditures in the personnel category rather than as an operating expense, personnel expenditures constitute approximately 24.2 percent of the state budget, the second largest category of spending (after assistance, grants and benefits).



FY 2008 Personnel Expenditures

Personnel expenditures recommended for FY 2008 include a net increase of \$114.0 million, or 7.1 percent, from the FY 2007-revised budget. Direct salaries grew by 5.9 percent. Fringe benefits grow at a rate of 16.3 percent, greater than salaries due to the higher growth in retirement (18.6 percent) and health benefits (18.3 percent). These increases are offset by decreases in overtime (14.6 percent) and purchased services (7.3 percent).

#### **Personnel Initiatives**

The Governor also recommends several measures to reform the personnel system so as to reduce costs both in the payment of benefits and in reductions of personnel. In the *Personnel Supplement*, the following statewide items are shown as savings adjustments within the Department of Administration to be reallocated at a later date, in four separate sub-programs.

#### Privatization of Food and Housekeeping Services

In pursuit of the Governor's fiscal fitness initiative, the Governor recommends the privatization of housekeeping and food services at Eleanor Slater hospital and food service at the Veterans' Home. In each instance, significant savings are projected.

The Dietary Services at Eleanor Slater Hospital will be privatized. Currently, these services are performed inhouse. There are 98.0 positions involved in providing dietary services to the patients at Eleanor Slater (covering both campuses). The total personnel costs associated with these positions in FY 2008 are projected at \$5,896,362. Additional operating costs for supplies (food) are \$1,248,227. The total cost before adjustment

for unemployment benefits for providing in-house dietary service in FY 2008 was projected at \$7,144,589. The average census (number of actual patients) projected for Eleanor Slater in FY 2008 is 363. The average census (363) multiplied by the number of days (365) yields a total of 132,495 patient days. The patient days multiplied by the number of meals (3.1) yields a volume of 410,734 meals for FY 2008. The total cost (\$7,144,589) divided by the total number of meals (410,734) provides the average cost meal per meal of \$17.39 (rounded to the nearest penny).

The cost to privatize this function is estimated at \$2,148,138 which is derived by multiplying the industry estimate (\$5.23) per meal by the total number of meals (410,734). Subtracting the State's estimated cost to provide in-house service in FY 2008 (\$7,144,589) minus the estimate to privatize (\$2,148,138) yields a total savings estimate of all funds of \$4,996,451 for the full Fiscal Year. This amount is then adjusted for unemployment benefits, including 90 days health insurance post-employment and 26 weeks of employment benefits by a total amount of \$1,338,845. The adjusted amount net cost (4,996,451 - \$1,338,845) is \$3,657,606. The total funds allocation for general revenue is 47%. Therefore, the general revenue savings is \$1,719,075.

The Housekeeping Services at Eleanor Slater Hospital will be privatized effective in June 2007. Currently, these services are performed in-house. There are 85.0 positions involved in providing Housekeeping Services to the patients at Eleanor Slater (covering both campuses). The total personnel costs associated with these positions in FY 2008 are projected at \$4,979,474 Additional operating costs for Housekeeping are not included. The total cost therefore for providing in-house dietary service in FY 2008 was projected at \$4,979,474.

The square footage reported to the Federal Government for the Eleanor Slater Hospital in their cost allocation plan was 581,000 square feet. Using an estimate of 90% of the total space, a calculation of the cleanable square footage is 522,900 square feet. The cost (\$4,979,474) divided by the cleanable square footage yields a cost of \$9.52 per square foot.

The cost to privatize this function is estimated at \$2,128,203 which is derived by multiplying the industry estimate (\$4.07) per square foot by the total number cleanable square feet (522,900). Subtracting the State's estimated cost to provide in-house service in FY 2008 (\$4,979,474) minus the estimate to privatize (\$2,128,203) yields a total savings of all funds of \$2,851,271. This amount is then adjusted for unemployment benefits, including 90 days health insurance post-employment and 26 weeks of employment benefits by an amount of \$1,128,827. The adjusted amount net cost (2,851,271 - \$1,128,827) is 1,722,444 for the full Fiscal Year. The total funds allocation for general revenue is 47%. Therefore, the general revenue savings is \$809,549.

The Dietary Services at Rhode Island Veteran's Home will be privatized. Currently, these services are performed in-house. There are 31 financed positions involved in providing dietary services to the patients at the Veteran's Home. The total personnel costs associated with these positions in FY 2008 are projected at \$1,967,458. Additional operating costs for supplies (food) are projected at \$740,500. Budgeted costs are thus \$2,707,958.

The census (number of actual patients) for Veteran's Group Home is 252. The census (252) multiplied by the number of days (365) yields a total of 91,980 patient days. The patient days multiplied by the number of meals (3.1) yielding a volume of 285,138 meals for FY 2008.

The cost to privatize this function is estimated at \$1,491,272 which is derived by multiplying the industry estimate (\$5.23) per meal by the total number of meals (285,138). Subtracting the State's estimated cost to provide in-house service in FY 2008 (\$3,063,356) minus the estimate to privatize (\$1,491,272) yields a total savings estimate of all funds of \$1,572,084 for the full Fiscal Year. This amount is then adjusted for unemployment benefits, including 90 days health insurance post-employment and 26 weeks of employment benefits by a total amount of \$447,635. The total cost minus the post-employment benefits. All funds are General Revenue, therefore, the General Revenue savings is projected at \$769,051.

#### Statewide Reduction in Force

The Governor recommends that State Government operate with fewer state employees and that several measures be taken to reduce the overall cost of the workforce. The Governor recommends instituting layoffs for 168 non-union employees and union newly hired employees. In order to effect this change by July 1, 2007, State agency directors will be asked to identify low priority activities or areas which have excess management or line staff. The department directors will identify employees working in these areas and will work with the Office of Human Resources to implement the layoffs in accordance with personnel rules and regulations and collective bargaining unit agreements. To achieve these savings the administration would provide notice to the unions by March 1, 2007. It is projected that this reduction will save \$9.3 million in general revenues in FY 2008. These savings are budgeted in the Department of Administration, and would be allocated to agencies.

#### Agency Specific Reduction in Force

The Governor recommends targeted reductions in personnel in certain agencies based upon specific programmatic reductions. These are reflected as program reductions in each agency, and can include both filled and vacant FTE positions.

#### Shut Down Days

The Governor recommends the shut down of all non-essential operations for four days in FY 2007 and three days in FY 2008. For FY 2007, employees will take leave without pay on one day per month in March, April, May and June. For FY 2008, employees will take leave without pay on Friday November 23<sup>rd</sup>, Monday December 24<sup>th</sup>, and Monday December 31<sup>st</sup>. Any employees working in 24/7 operations would be compensated at straight time pay. It is projected that implementation of this measure would save \$6.0 million in general revenues and \$9.6 million from all fund sources in FY 2007 and \$4.8 million in general revenues and \$7.7 million from all fund sources in FY 2008.

#### Limited Service Positions

The state currently employs individuals funded from certain federal funds and other sources through an outside vendor. The vendor charges the state an additional 22.5% fee of the hourly rate to pay FICA and administrative costs. A new class of position would be created by legislation to allow for individuals to be hired as "limited service" employees thereby avoiding the administrative costs. These limited specific period positions would be hired under a contractual arrangement that would allow for limiting the duration of the hire to a certain period. The positions would receive worker's compensation but no other benefits. This would satisfy the need to staff projects often funded by federal funds or private foundation grants in a more cost-effective manner. It is projected that implementation of this measure would save a net of \$0.7 million from general revenues and a net of \$1.4 million from all funds in FY 2008.

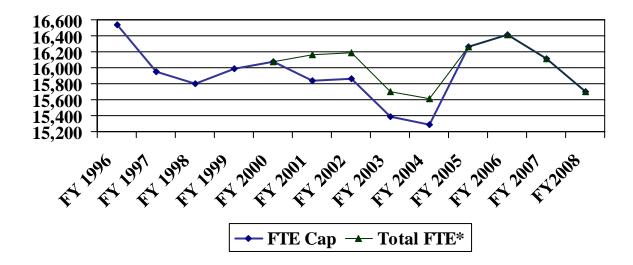
#### Assessed Fringe Benefit/Worker's Compensation

The Assessed Fringe Benefit Fund is funded through a rate of payroll charged to agencies, and is used to pay for worker's compensation claims and administration, severance pay, and unemployment insurance. The Administration budget includes (all funds) savings of \$4.965 million in FY 2007, (general revenue \$2.758 million) reflecting a reduction in the rate which will reduce the surplus carried forward from FY 2006 and establish an FY 2007 rate that will yield the required amount. The FY 2008 all funds savings of \$993,251 (general revenue \$540,589) reflects anticipated savings from outsourcing the State's worker's compensation claims processing and administration. No FTE positions have been reduced in the budget from this initiative at this time, but this will be reviewed again after completion of the procurement process.

#### Medical Benefits Savings

The Governor recommends the following changes in medical benefits to mitigate the rising cost of this category of expenditure:

- Utilize a surplus generated in the health insurance fund to offset the costs of FY 2007 medical benefits. State agencies will not be charged for the cost of employees medical benefits for the last four pay periods in FY 2007. This is estimated to save \$14.2 million from general revenues and \$27.4 million from all fund sources, net of corresponding percent of premium co-share reductions.
- Lower the cost of budgeted medical insurance in FY 2008 based upon medical claims trend and arrangement with the insurance provider. This is estimated to save \$3.0 million from general revenue sources and \$5.8 million from all fund sources, which is a reduction of 3.0 percent.
- Implement a change in the accounting for the cost of retired state employees Tier I retiree health subsidies which will result in the subsidy moving from a 100 percent general revenue funded cost to a component in the percent of pay calculation reflected as a direct charge to all sources of funds in a department's personnel budget. This is estimated to save a net \$5.8 million from general revenues in FY 2007.
- Similarly, for the Teacher Tier I subsidy, the amount required each year will be determined through analysis of self-insured claims rather than a calculation between the active and retiree rates. FY 2007 costs will be covered by the significant surplus from FY 2006, resulting in a general revenue savings of \$2.3 million in FY 2007.
- Delay the creation of a "Retiree Health Care Trust Fund" for the purpose of financing retiree health benefits and paying down the current unfunded liability. The FY 2008 budget planning values were predicated on a rate of 8.57 percent of payroll, in order to finance the unfunded liability. The pay-as-you-go rate is estimated at 3.63 percent of payroll, which is a reduction of 57.6 percent from budgeted amounts. The Governor recommends this issue be addressed next year.



#### **Full Time Equivalent Positions**

#### Full-Time Equivalent Positions (FTE)

The FY 2007 final enacted budget contained 16,038.0 full-time equivalent (FTE) positions, including 785.0 FTEs that are federal/sponsored research positions in Higher Education. The enacted cap reflects the distribution of a legislated increase in turnover of 5.1 percent among all state agencies. In order to both maintain the current level of services and augment staffing to address certain critical needs, while reflecting existing vacancies, the Governor recommends an increase of 68.7 FTEs in the FY 2007-revised FTE cap, producing a total FTE level of 16,106.7. The majority of the increase is due to the addition of FTE's due to unachieved turnover by most state agencies. The increase also reflects both vacancy reductions and current service additions in such agencies as Elderly Affairs, Military Staff and the State Police, as well as the transfer of 14.0 positions from Administration to Transportation, E-911, and Mental Health, Rehabilitation and Hospitals.

In FY 2008, the Governor recommends a total FTE level of 15,701.8, including Higher Education federal/sponsored research positions, a net decrease of 404.9 FTE's. In addition to the Reduction in Force Initiative, the Governor's FTE recommendation reflects both program reductions, including the privatization of food service and housekeeping services at state institutions, and significant program augmentations, as well as reductions due to unfunded vacancies. Also in FY 2008, there are FTE transfers to and from various agencies to the Department of Administration. The Governor has recommended an intense review of State organizational structures and business practices, as positions are vacated through retirements or attrition. The targeted reductions are shown in tables included with the *Personnel Supplement*. In addition, the Governor's FY 2008 budget addresses specific needs in individual departments and agencies, as well as program reduction and major privatization initiatives, designed to streamline the provision of state government services in the most efficient manner possible.

In **General Government**, the Governor recommends a net decrease of 179.8 in FY 2008 from the FY 2007 revised budget. There is a 168.0 FTE reduction in Administration due to the Reduction in Force Initiative. The remaining 11.8 FTE reduction is in the following agencies. In Administration, 15.0 fewer FTEs are recommended, reflecting program reductions in Accounts and Control (1.0), Human Resources (2.0) and

Facilities Management (8.0), as well as the transfer of 9.0 FTEs to the newly created Department of Revenue, and the transfer of 3.0 FTE's from Environmental Management. In Labor and Training, 12.0 fewer FTE's are recommended, due to funding reductions in Income Support (12.3) and Worker's Compensation (2.0), as well as funding shifts in Workforce Safety of 1.3 and in Regulations/Safety of 1.0. The Governor recommends the addition of 4.2 FTE's in the Legislature (auditor, legislative aides, and legal counsel), and 2.0 investigator FTE's in the Ethics Commission.

In **Human Services**, the Governor recommends a net decrease of 238.2 FTE in FY 2008. The Governor recommends the addition of 21.0 FTE's in Children Youth and Families to man the new training school. In Human Services, the recommended addition is 2.0 FTE's in Individual and Family Support for eligibility reviews and 1.0 FTE in Health Care Quality to manage DCYF Medicaid caseloads. Offsetting these increases are the following program reductions:

- 31.0 FTE's in Human Services in dietary services in the Veterans Affairs program due to privatization.
- 38.3 FTE's in Mental Health, Retardation and Hospitals for Group home clients and for Hospital consolidations.
- 98.0 FTE's in Mental Health, Retardation and Hospitals reflecting the proposed privatization of food services at Eleanor Slater and Zambarano Hospitals.
- 85.0 FTE's in Mental Health, Retardation and Hospitals reflecting the proposed privatization of housekeeping services at Eleanor Slater and Zambarano Hospitals.
- 7.9 FTE in program reductions in Maternal/Child Health (administrative and data collecting) and Environmental Health (lead analysis, state/federal mandates) in the Department of Health.
- 2.0 FTE's for reductions due to unfilled vacancies in Elderly Affairs and the Governor's Commission on Disabilities.

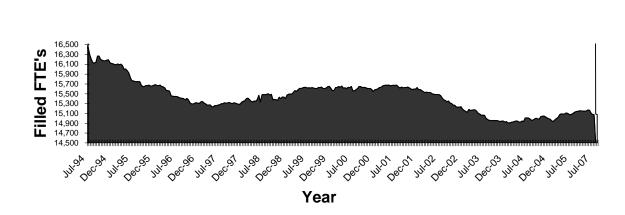
In **Education**, the Governor recommends an increase of 16.0 FTEs in FY 2008, 3.0 in Elementary and Secondary Education in the School Construction Aid program, and 13.0 in Public Higher Education. 3.0 FTEs are for Rhode Island College in the Nursing program. 10.0 FTEs are in URI, 3.0 for the Nursing program, and 7.0 auxiliary FTEs.

In **Public Safety**, the Governor recommends a net increase of 13.0 FTEs in FY 2008, reflecting program and other changes in the following agencies:

- Corrections: The Governor recommends 4.0 FTE's to perform start-up and shakedown activities at the Reintegration Center scheduled to open now in July of 2008. The Governor also recommends the addition of 6.0 correctional officers to reverse an FY 2007 vacancy reduction.
- State Police: The Governor recommends 7.0 additional FTE's, 2.0 supervising the Airport Police, 2.0 in the Fusion Center, and 3.0 in the SafeKids and RILEYTS programs for local governments.
- Military Staff: the Governor recommends 1.0 additional FTE funded by federal Emergency Management funds for the Mapping Modernization Support program. (This is in addition to the 5.0 maintenance FTE's added in both FY 2007 and FY 2008, three-fourths funded from National Guard Bureau federal funds).
- Judiciary: the Governor recommends a reduction of 4.0 FTE's 1.0 due to a vacancy, and 3.0 in the Adult Drug Court due to the loss of federal funds.
- Public Defender: the Governor recommends a reduction of 1.0 FTE in the Adult Drug Court.

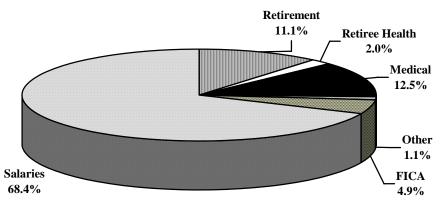
In **Natural Resources** and **Transportation**, in Environmental Management, in FY 2008 the Governor recommends a reduction of 15.9 FTEs. 3.0 in the Administrative Adjudication Unit are transferred to Administration. 12.9 are program and vacancy reductions in the Director's Office (5.0), in Natural Resources (2.0), and the Environmental Protection (3.0) programs. In Transportation, the Governor's recommends no change from the FY 2007 revised level, which includes 7.0 FTEs centralized in the Information Technology initiative that are transferred back from Administration.

As directed by the Governor, the overall filled FTE level must be constrained not only through careful management by cabinet directors of existing and upcoming vacancies, but also major initiatives to reduce or privatize program functions. Actual filled FTE positions as of December 23, 2006 were 15,050.8, 50.8 less than the 2005 level of 15,101.6, which in turn were 91.7 more than the December 2004 level of 15,009.9. The current filled level reflects in part the hiring of State Police troopers and Correctional Officers recruits from the training classes held during FY 2006. The filled level of 15,050.8 FTE is 799.8 FTEs (5.0 percent) less than the enacted cap of 15,850.6. In the FY 2008 budget, turnover (all funds) is estimated to be 3.7 percent of salaries, compared to the FY 2007 enacted rate of 3.8 percent (The FY 2007 revised rate is 4.8 percent). The turnover level reflects in part the centralization process in the Department of Administration, as well as the increased constraints on filling existing vacancies, which now requires approval of the Governor's Staff.



**FTE Filled positions** 

General revenue finances 51.6 percent of FY 2008 personnel expenditures. Federal funds finance 21.9 percent. Other Funds (primarily college tuition funds) finance 22.3 percent. Restricted receipts and internal service funds finance the remaining 4.2 percent. This document contains all expenditures for personnel, including those of the internal service funds, as noted above. Since internal service positions are financed through charges to state agencies categorized as operating expenses, totals shown in this document will differ in some cases from personnel costs shown in complementary documents of the FY 2008 Budget.



#### FY 2008 Salaries and Benefits

#### Salaries and Benefits

The largest category of personnel expenditures is for salaries and benefits. Salaries and benefits (including temporary and seasonal) represent \$1,488.2 billion or 87.1 percent of total personnel costs. Salaries, including payroll accrual, overtime, holiday, and other salary-related items, equal \$1,026.0 million and fringe benefits equal \$462.2 million. \$15.9 million is included under Contract Reserve funds for unnegotiated COLA/Medical Co-Pay amounts with various unions, primarily correctional officers. Fringe benefit payments include \$166.1 million for retirement costs, \$186.4 million for medical benefits (including \$184.5 million for benefit plans and \$1.9 million for medical benefits-salary disbursements), \$30.6 million for retiree health benefits, \$72.6 million for FICA, and \$6.6 million for other benefits, including group life insurance and other contract stipends. In addition, the statewide benefit assessment, consistent with federal OMB Circular A-87, is included to finance severance, unemployment, employee assistance, workers' compensation payments and administrative costs, and DLT employer assessments, and totals \$32.4 million.

Salaries have increased by 11.4 percent in the FY 2008 Revised Budget over FY 2006 (unaudited expenditures). The increase reflects step and longevity increases, as well as a contract reserve of \$9.4 million in FY 2007, (and \$15.9 million in FY 2008) for the Department of Corrections, reflecting estimated increase resulting from salary and benefit increases remaining to be negotiated with correctional officers. It appeared at the time of preparation of the budget that a settlement with the RIBCO was unlikely, since the Budget Office had heard that arbitration was being pursued. All retroactive payments for RIBCO are reflected in FY2008. A 7.0 percent increase due to step, longevity COLA/medical co-pay adjustments (discussed below) are offset by changes in personnel benefits and other measures designed to reduce the impact of rising salary and benefit costs. These latter reductions are depicted in the Department of Administration as separate programs. The proposed distribution of these reductions among the state departments and agencies is shown in the accompanying table.

Concurrent with this COLA adjustment was the establishment of a co-pay of health insurance premiums by these employees. The co-pay is five percent of health, vision and dental insurance premiums for all single and

family plans. However, for employees with gross wages less than \$35,000 (after recognizing the two percent COLA), the co-pay was three percent on family plans. For Council 94 (the State's largest union), and certain other collective bargaining units, a cost of living adjustment of 4%, 4%, 3%, 3% was negotiated for FY 2005-FY 2008 at the close of FY 2005. This was paired with co-sharing of health insurance premiums equal to 2.5% of salary, plus 0.5% of other wages, for each period. This package was accepted with a 1.5% lump-sum retroactive payment for salaries for FY 2005 to reflect a netting of the insurance co-share obligation. The retroactive payment was accrued back to FY 2005 as an expenditure for Council 94, and a similar adjustment was accrued back for the non-union classified personnel, the Office of the Governor, and unclassified State Police and Lottery.

In FY 2007 and FY 2008, a three percent salary cost of living adjustment is budgeted. For Council 94 and any union that agreed to the percent of salary co-share for health insurance, the co-share will remain at 2.5% of salary, plus 0.5% of other wages. For non-union, and other groups agreeing to the percent of premium plan, there will be an additional adjustment to employee health insurance co-pays. For employees with salaries over \$75,000, the share is eight, twelve, and fifteen percent of health, vision and dental insurance premiums for all single and family plans for FY 2006, FY 2007 and FY 2008. For employees with salaries over \$35,000 but less than \$75,000, the share is six, nine, and twelve percent of health, vision and dental insurance premiums for all single and family plans. However, for employees with gross wages less than \$35,000 who are accessing family plans, the co-premium will be four, six, and eight percent on family plans. For both fiscal years, the COLA is recorded as an increase to salaries, overtime, holiday pay, retirement, FICA, payroll accrual and assessed fringe benefit. The health insurance co-pays are recorded as reductions to the various health codes. There continues to be a waiver which affords a \$2,004 payment to employees opting out of the State's health plan. Higher Education employees have adopted slightly different packages, but the co-share is based upon the percent of premium option.

Fringe benefit adjustments increase by 14.9 percent in FY 2007 over FY 2006, and by 16.3 percent in FY 2008 over FY 2007 revised. Within these increases, retirement has increased by 45.0 percent in FY 2007 over FY 2006, and an additional 18.6 percent in FY 2008 over FY 2007 revised. Within state agency budgets, state employer retirement contributions are budgeted at 18.4 and 20.77 percent of payroll for FY 2007 and FY 2008. FICA increases by 4.9 percent in FY 2007 and by 5.90 percent in FY 2008, reflecting increased personnel costs from COLA adjustments.

For medical benefits, the recommended budget for FY 2008 includes an overall increase of 13.9 percent over FY 2006 actual expenditure levels. For FY 2007, the recommended level of medical benefits is \$157.6 million, significantly less than FY 2006 actual. Fiscal year 2007 budget instructions were initially based on an estimated increase of 150 percent from the FY 2006 revised level. Medical benefit costs were revised in the final planning stages to reflect four pay period holidays in which state departments will not be charged for the costs of medical benefits. These holidays are possible due to an FY 2006 surplus, additional revenue in FY 2007, and the estimated excess of revenue of expenses in FY 2007. Medical benefits have also been reduced by centralized personnel reform initiatives and changes trends (see above), producing \$7.0 million in savings. For FY 2008, the recommended revised budget amount for FY 2007. The Governor's recommendation includes a decrease of 3.0 percent from the initial estimate of 8.1 percent over FY 2007 working rates, based on actual claim experience.

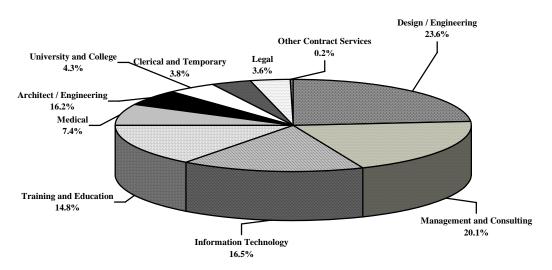
The Governor recommends a retiree health budget of \$26.1 million in FY 2007 revised and \$30.6 million in FY 2008, a growth rate of 129.4 percent in FY 2008 from FY 2006, and 17.2 percent from FY 2007 revised to FY 2008. In FY 2007, the final increase of 13.1 percent for the retiree health payroll percentage was higher

than the initial planning value and results from a change in accounting for the state employee portion of the subsidy. In FY 2008, the rate increases from 3.1 percent to 3.63 percent. The recommendation is based on the Governor's medical care Cost Initiative discussed in more detail above.

Workers' compensation costs budgeted directly in the agencies in FY 2007 and FY 2008 are \$118,416 and \$95,816, respectively and are funded in the Departments of Corrections and Children, Youth and Families. These amounts reflect the continuation of wages in excess of those amounts received as a result of the Workers' Compensation statute (primarily as a result of assault cases). Since FY 2001, all workers' compensation costs, as well as unemployment insurance and unused leave severance payments, have been paid from a separate Assessed Fringe Benefits Administrative Fund. The fund will be financed by a statewide benefit assessment of 3.9 percent of direct salaries that is charged to every department and agency in this document. (See the Glossary section of the book for an explanation of the components of the Assessed Fringe Benefit Fund recommended in FY 2008).

#### **Purchased Services**

Purchased Services costs in the FY 2008 Budget are \$182.3 million, and represent 10.7 percent of total personnel costs. Expenditures in this category are for services provided by outside contractors in cases where special expertise is needed or where it would be less efficient to hire full-time employees. Major categories of expenditure are management and consulting services (comprising 20.1 percent of the total), design and engineering services (comprising 23.6 percent), training and education services (comprising 14.8 percent), medical services (7.4 percent), and information technology services (comprising 16.5 percent).



### FY 2008 Purchased Services

Expenditures in FY 2007 revised are \$15.1 million more than FY 2006, a 15.5 percent decrease in spending for these services. Expenditures in FY 2008 are \$14.3 million less than FY 2007. In addition to the \$7.2 million reduction in other consultant services due in part to the Governor's Limited Period Position proposal, the greatest decreases are in management and consultant services (\$2.2 million), design and engineering services, (\$1.6 million), training and education services (\$2.4 million), and university/college services (\$1.4 million). Building and Grounds services increase by \$2.8 million. A major reason for the decline is the finalization of project work in FY 2007.

The various sections of the Personnel Supplement contain the personnel costs for each agency and program in state government for FY 2007 and FY 2008. All positions and their respective costs are displayed. Footnotes will assist readers in understanding variances between the years. Footnotes are included in the back section of this document. Additionally, there are a number of terms used in the Personnel Supplement that are not part of every day usage. A Glossary with extended explanations is included in the back of the Personnel Supplement. For more information on the codes used to identify the pay scales, refer to the Glossary. Pay scales are also reflected on the State's Human Resources web site.

# Personnel Supplement Statewide Summary

	FY 2	2007	FY 2	008
	FTE Positions	Cost	FTE Positions	Cost
<b>Distribution by Category</b>				
Classified	10,515.1	517,657,968	10,559.8	556,814,830
Unclassified	2,485.8	151,643,969	2,502.0	158,267,062
Nonclassified	2,751.8	195,591,932	2,770.7	205,545,387
Overtime		58,871,937		50,163,722
Program Reduction	(1.4)	(79,315)	(311.2)	(13,149,487)
Reduction in Force - Salary Component	· · · ·	-	(168.0)	(6,920,760)
Turnover		(41,473,888)		(33,772,867)
Cost Allocation Legal Services (1)		(152,388)		(191,713)
Salaries	15,751.3	\$882,060,215	15,353.3	\$916,756,174
Benefits				
Retirement		140,096,125		166,103,964
Medical		157,561,293		186,399,907
FICA		68,529,283		72,569,202
Retiree Health		26,069,232		30,565,664
Other		5,288,279		6,570,811
Holiday Pay		7,332,244		7,667,467
Payroll Accrual		4,431,797		4,824,190
Salaries and Benefits	15,751.3	\$1,291,368,468	15,353.3	\$1,391,457,379
Cost per FTE Position		81,985		90,629
Temporary and Seasonal		70,670,101		80,903,795
Unemployment Compensation		33,397		5,006,113
Statewide Benefit Assessment		26,200,416		32,418,040
Retroactive Payment (2)		9,410,214		15,885,289
Worker's Compensation (assault)		118,416		95,816
Payroll Costs	15,751.3	\$1,397,801,012	15,353.3	\$1,525,766,432

 Cost Allocation from Administration to operating expenditures for legal expenses in Labor & Training (\$59.774/\$62,166) and in DHS/Child Support (\$59,774/\$62,166)

(2) Reflects estimated retroactive payments not yet negotiated.

# Personnel Supplement Statewide Summary

	FY 2	2007	FY 20	008
Purchased Services		Cost		Cost
Contractual Services				
Medical Services		13,272,826		13,527,726
Design & Engineering Services		44,796,436		43,148,504
Training & Educational Services		29,424,602		26,981,155
Buildings and Grounds Maintenance		7,566,155		10,366,063
Information Technology		31,690,496		30,103,895
Legal Services		6,846,863		6,530,661
Management & Consultant Services		39,007,508		36,765,228
Clerical & Temporary Services		7,262,431		6,697,423
Other Contract Services		7,460,084		235,294
University/Colleges Services		9,292,759		7,932,649
Total		\$196,620,160		\$182,288,598
Total Personnel	15,751.3	\$1,594,421,172	15,353.3	\$1,708,055,030

	<u>FY 2007</u>		<b>FY 2</b>	2008
	FTE	Cost	FTE	Cost
<b>Distribution by Source of Funds</b>				
General Revenue	8,749.8	833,531,484	8.244.4	881,663,938
Federal Funds	3,114.4	362,680,204	2,916.7	373,342,859
Restricted Receipts	465.0	58,709,298	496.2	60,588,937
Internal Service Funds	117.6	10,068,720	117.6	10,768,652
Other Special Funds	2,875.9	280,994,042	3,142.9	331,239,644
Federal/Garvee/MF/Bond Proceeds	-	[\$11,545,419]	-	[\$12,594,332]
Other Funds Third Party-Research	428.6	48,437,424	435.5	50,451,000
Reconcile to FTE Authorization	355.4		348.5	
Total: All Funds	16,106.7	\$1,594,421,172	15,701.8	\$1,708,055,030

# **Agency Summary**

	FY 2007	FY 2007	FY 2008	FY 2008
	FTE Positions	Personnel Costs	FTE Positions	Personnel Costs
General Government Administration	1 045 0	04 020 507	882.2	01 (10 000
	1,065.2 103.0	84,929,597	103.0	81,618,820
Business Regulation	467.9	10,330,315	455.9	11,155,352
Labor & Training	407.9 294.0	42,235,202	455.9 298.2	41,744,141
Legislature Office of the Lieutenant Governor	294.0 9.5	28,777,263 814,121	298.2 9.5	30,798,502
	9.5 56.0		9.5 56.0	871,336 4,874,920
Secretary of State General Treasurer	56.0 86.5	4,726,115	56.0 86.5	
	4.0	10,189,024	4.0	10,076,770
Boards For Design Professionals Board Of Elections	4.0 14.0	295,189		318,722
		1,527,372	14.0	1,387,760
Rhode Island Ethics Commission	12.0	1,099,741	14.0	1,378,721
Office of the Governor	46.0 45.7	4,363,599	46.0	4,588,025
Public Utilities Commission	45.7 473.0	5,855,065	45.7 482.0	6,057,273
Revenue Rhode Island Commission on Women	473.0	35,818,267	402.0	39,701,620
Subtotal - General Government	2,677.8	86,158 <b>231,047,028</b>		95,498 234 667 460
Subtotal - General Government	2,077.0	231,047,028	2,498.0	234,667,460
Human Services				
Children, Youth, and Families	789.0	81,482,271	810.0	84,238,705
Elderly Affairs	48.0	4,472,510	47.0	4,657,298
Health	465.6	54,246,060	457.7	56,026,737
Human Services	1,111.0	130,893,640	1,083.0	137,241,245
Mental Health, Retardation, & Hosp.	1,824.3	154,304,059	1,603.0	159,191,680
Office of the Child Advocate	5.8	513,972	5.8	540,102
Commission On the Deaf	3.0	340,209	3.0	367,839
RI Developmental Disabilities Council	2.0	242,457	2.0	255,486
Governor's Commission on Disabilities	6.6	613,910	5.6	624,208
Office of Health and Human Services	5.0	3,292,204	5.0	6,540,349
Commission for Human Rights	14.5	1,055,016	14.5	1,144,574
Office of the Mental Health Advocate	3.7	391,949	3.7	419,665
Subtotal - Human Services	4,278.5	431,848,257	4,040.3	451,247,888
Education				
Elementary and Secondary Education	332.2	49,906,610	335.2	51,561,730
Public Higher Education(1)	4,339.8	411,333,829	4,352.8	457,919,530
RI Council On The Arts	8.6	1,501,930	8.6	3,757,562
RI Atomic Energy Commission	8.6	907,640	8.6	949,759
Higher Education Assistance Authority	46.0	8,441,206	46.0	9,234,043
Historical Preservation & Heritage Comm.	17.6	1,475,059	17.6	1,575,354
Public Telecommunications Authority	20.0	1,810,224	20.0	1,940,985
Subtotal - Education	<b>4,772.8</b>	475,376,498	<b>4,788.8</b>	526,938,963

# **Agency Summary**

Public Safety				
Attorney General	234.8	20,760,690	234.8	21,963,219
Corrections	1,498.6	140,067,441	1,508.6	172,024,266
Judicial	732.5	73,760,572	728.5	77,059,190
Military Staff	109.0	8,412,570	110.0	9,120,928
E-911 Emergency Telephone System	53.6	5,617,619	53.6	4,177,911
Fire Safety Code Board of Appeal	3.0	263,231	3.0	285,254
RI State Fire Marshal	36.0	2,304,244	36.0	2,569,985
Commission on Judicial Tenure & Discipline	1.0	103,443	1.0	111,932
Rhode Island Justice Commission	7.6	627,102	7.6	660,084
Municipal Police Training Academy	4.0	406,269	4.0	410,561
State Police	273.0	39,838,325	280.0	37,315,762
Office of the Public Defender	93.5	8,275,074	92.5	8,764,555
Subtotal - Public Safety	3,046.6	300,436,580	3,059.6	334,463,647
Natural Resources				
Environmental Management	505.3	53,880,805	489.4	51,700,539
Coastal Resources Management Council	30.0	3,457,103	30.0	3,216,920
Water Resources Board	9.0	1,897,061	9.0	1,685,655
Subtotal - Natural Resources	544.3	59,234,969	528.4	56,603,114
Transportation				
Transportation	786.7	96,477,840	786.7	104,133,958
Subtotal - Transportation	786.7	96,477,840	786.7	104,133,958
Total	16,106.7	1,594,421,172	15,701.8	1,708,055,030

(1)Includes 785.0 FTEs in FY2006 and FY 2007 that are supported by Sponsored Research Funds and are included in the overall FTE cap.

# **Full-Time Equivalent Positions**

	FY 2005	FY 2006	FY 2007 Enacted	FY 2007 Revised**	FY 2008**
<b>General Government</b>					
Administration	877.7	777.9	1,077.3	1,065.2	882.2
Business Regulation	109.0	110.0	102.7	103.0	103.0
Labor & Training	513.7	510.7	467.9	467.9	455.9
Legislature	280.0	289.0	275.2	294.0	298.2
Office of the Lieutenant Governor	10.0	10.0	9.5	9.5	9.5
Secretary of State	59.0	59.0	55.9	56.0	56.0
General Treasurer	87.5	87.5	86.2	86.5	86.5
Boards for Design Professionals	4.0	4.0	3.8	4.0	4.0
Board Of Elections	15.0	15.0	14.3	14.0	14.0
Rhode Island Ethics Commission	12.0	12.0	11.4	12.0	14.0
Office of the Governor	47.5	49.5	46.0	46.0	46.0
Public Utilities Commission	46.0	46.0	45.7	45.7	45.7
Revenue	425.5	492.0	472.1	473.0	482.0
Rhode Island Commission on Women	1.0	1.0	0.9	1.0	1.0
Subtotal - General Government	2,487.9	2,463.6	2,668.9	2,677.8	2,498.0
Human Services					
Children, Youth, and Families	849.8	849.8	789.8	789.0	810.0
Elderly Affairs	52.0	52.0	50.5	48.0	47.0
Health	497.9	499.4	465.6	465.6	457.7
Human Services	1,069.6	1,173.4	1,111.0	1,111.0	1,083.0
Mental Health, Retardation, & Hospitals	1,992.7	1,992.7	1,817.3	1,824.3	1,603.0
Office of the Child Advocate	5.8	6.1	5.8	5.8	5.8
Commission On the Deaf & Hard of Hearing	3.0	3.0	2.8	3.0	3.0
RI Developmental Disabilities Council	2.0	2.0	2.0	2.0	2.0
Governor's Commission on Disabilities	6.6	6.6	6.3	6.6	5.6
Office of Health and Human Services			5.0	5.0	5.0
Commission for Human Rights	15.0	15.0	14.4	14.5	14.5
Office of the Mental Health Advocate	3.7	3.7	3.5	3.7	3.7
Subtotal - Human Services	4,498.1	4,603.7	4,274.0	4,278.5	4,040.3
Education					
Elementary and Secondary Education	333.1	339.1	124.5	131.2	134.2
Davies	-	-	133.0	133.0	133.0
School for the Deaf	-	-	68.0	68.0	68.0
Elementary Secondary Education - Total	333.1	339.1	325.5	332.2	335.2
Office of Higher Education Non-Sponsored Research	22.0	22.0	21.0	21.0	21.0
URI Non-Sponsored Research	1,952.6	1,959.6	1,940.1	1,940.1	1,943.1
RIC Non-Sponsored Research	856.2	859.2	843.5	843.5	853.5
CCRI Non-Sponsored Research	725.9	748.9	750.2	750.2	750.2
Higher Education - Total Non-Sponsored	3,556.7	3,589.7	3,554.8	3,554.8	3,567.8

# **Full-Time Equivalent Positions**

	FY 2005	FY 2006	FY 2007 Enacted	FY 2007 Revised**	FY 2008**
RI Council On The Arts	7.0	8.0	8.6	8.6	8.6
RI Atomic Energy Commission	8.6	8.6	8.2	8.6	8.6
Higher Education Assistance Authority	46.0	46.0	45.6	46.0	46.0
Historical Preservation and Heritage Commission	17.6	17.6	17.0	17.6	17.6
Public Telecommunications Authority	22.0	22.0	21.4	20.0	20.0
Subtotal - Education	3,991.0	4,031.0	3,981.1	3,987.8	4,003.8
Public Safety					
Attorney General	230.5	234.5	221.9	234.8	234.8
Corrections	1,586.0	1,589.0	1,498.6	1,498.6	1,508.6
Judicial	743.5	742.0	723.4	732.5	728.5
Military Staff	98.0	105.0	103.1	109.0	110.0
E-911	50.6	53.6	49.9	53.6	53.6
Fire Safety Code Board of Appeal and Review	3.0	3.0	2.8	3.0	3.0
RI State Fire Marshal	32.0	38.0	36.1	36.0	36.0
Commission on Judicial Tenure and Discipline	1.0	1.0	0.9	1.0	1.0
Rhode Island Justice Commission	9.0	8.5	6.4	7.6	7.6
Municipal Police Training Academy	4.0	4.0	3.7	4.0	4.0
State Police	274.0	282.0	268.5	273.0	280.0
Office of the Public Defender	87.5	93.5	93.5	93.5	92.5
Subtotal - Public Safety	3,119.1	3,154.1	3,008.8	3,046.6	3,059.6
Natural Resources					
Environmental Management	538.7	531.3	503.5	505.3	489.4
Coastal Resources Management Council	29.0	30.0	28.5	30.0	30.0
Water Resources Board	9.0	9.0	8.5	9.0	9.0
Subtotal - Natural Resources	576.7	570.3	540.5	544.3	528.4
Transportation					
Transportation	811.7	809.7	779.7	786.7	786.7
Subtotal - Transportation	811.7	809.7	779.7	786.7	786.7
<b>Total Non Sponsored</b>	15,484.5	15,632.4	15,253.0	15,321.7	14,916.8
Higher Education Sponsored Research *					
Office	1.0	1.0	1.0	1.0	1.0
CCRI	100.0	100.0	100.0	100.0	100.0
RIC	78.0	82.0	82.0	82.0	82.0
URI	602.0	602.0	602.0	602.0	602.0
Subtotal Sponsored Research	781.0	785.0	785.0	785.0	785.0
<b>Total Personnel Authorizations</b>	16,265.5	16,417.4	16,038.0	16,106.7	15,701.8
Total Personnel **	16,265.5	16,417.4	16,038.0	16,106.7	15,701.8

\*A total of 785.0 FTE positions in Higher Education in FY 2008 represent FTE's supported by sponsored research funds. Commencing in FY2005, these positions were included in the overall FTE Cap. In addition, there are separate caps for each program and for sponsored/non-sponsored research FTE's.

\*\*See Changes in Full-Time Equivalent Positions from FY 2007 for explanation of FY 2008 Final Enacted

# Changes to Full-Time Equivalent Positions FY 2007/FY 2008

	FY 2007 Revised	Program Reductions	Vacancy Reductions	Program Adds	Transfers	FY 2008 Recommend	FY 2007-2008 Variance
General Government							
Administration	1,065.2	(11.0)		2.0	(6.0)	882.2	(183.0)
Reduction In Force		(168.0)					
Business Regulation	103.0					103.0	-
Labor & Training	467.9	(14.3)		2.3		455.9	(12.0)
Legislature	294.0			4.2		298.2	4.2
Office of the Lieutenant Governor	9.5					9.5	-
Secretary of State	56.0					56.0	-
General Treasurer	86.5					86.5	-
Boards for Design Professionals	4.0					4.0	-
Board Of Elections	14.0					14.0	-
Rhode Island Ethics Commission	12.0			2.0		14.0	2.0
Office of the Governor	46.0					46.0	-
Public Utilities Commission	45.7					45.7	-
Revenue	473.0				9.0	482.0	9.0
Rhode Island Commission on Women	1.0					1.0	-
Subtotal - General Government	2,677.8	(193.3)	-	10.5	3.0	2,498.0	(179.8)
Human Services							
Children, Youth, and Families	789.0			21.0		810.0	21.0
Elderly Affairs	48.0		(1.0)			47.0	(1.0)
Health	465.6	(6.5)	(1.6)	0.2		457.7	(7.9)
Human Services	1,111.0			3.0		1,083.0	(28.0)
Privartization		(31.0)					
Mental Health, Retardation, & Hospitals	1,824.3	(38.3)				1,603.0	(221.3)
Privartizations		(183.0)					
Office of the Child Advocate	5.8					5.8	-
Commission On the Deaf & Hard of Hearing	3.0					3.0	-
RI Developmental Disabilities Council	2.0					2.0	-
Governor's Commission on Disabilities	6.6		(1.0)			5.6	(1.0)
Office of Health and Human Services	5.0					5.0	-
Commission for Human Rights	14.5					14.5	-
Office of the Mental Health Advocate	3.7					3.7	-
Subtotal - Human Services	4,278.5	(258.8)	(3.6)	24.2	-	4,040.3	(238.2)
Education							
Elementary and Secondary Education	131.2			3.0		134.2	3.0
Davies	133.0					133.0	-
School for the Deaf	68.0					68.0	-
Elementary Secondary Education - Total	332.2	-	-	3.0	-	335.2	3.0
Office of Higher Educ. Non-Spon.Research	21.0					21.0	-
URI Non-Sponsored Research	1,940.1			3.0		1,943.1	3.0
RIC Non-Sponsored Research	843.5			10.0		853.5	10.0
CCRI Non-Sponsored Research	750.2					750.2	0.0
Higher Education - Total Non-Sponsored	3,554.8	-	-	13.0	-	3,567.8	13.0
RI Council On The Arts	8.6					8.6	-
RI Atomic Energy Commission	8.6					8.6	-
Higher Education Assistance Authority	46.0					46.0	-
Historical Preservation and Heritage Comm.	17.6					17.6	-
Public Telecommunications Authority	20.0					20.0	-
Subtotal - Education	3,987.8	-	-	16.0	-	4,003.8	16.0

# Changes to Full-Time Equivalent Positions FY 2007/FY 2008

	FY 2007	Program	Vacancy	0	Transfers	FY 2008	FY 2007-2008
<b>D-1</b> 12-6-6-6-	Revised	Reductions	Reductions	Adds		Recommend	Variance
Public Safety	224.9					224.9	
Attorney General	234.8			10.0		234.8	-
Corrections	1,498.6	(2,0)	(1.0)	10.0		1,508.6	10.0
Judicial	732.5 109.0	(3.0)	(1.0)	1.0		728.5	(4.0)
Military Staff				1.0		110.0	1.0
E-911 Emergency Telephone System	53.6					53.6	-
Fire Safety Code Board of Appeal and Review	3.0					3.0	-
RI State Fire Marshal	36.0					36.0	-
Commission on Judicial Tenure and Discipline	1.0					1.0	-
Rhode Island Justice Commission	7.6					7.6	-
Municipal Police Training Academy	4.0					4.0	-
State Police	273.0			7.0		280.0	7.0
Office of the Public Defender	93.5	(1.0)				92.5	(1.0)
Subtotal - Public Safety	3,046.6	(4.0)	(1.0)	18.0	-	3,059.6	13.0
Natural Resources	505.2	(10.0)	(2,0)		(2.0)	490.4	(15.0)
Environmental Management	505.3	(10.0)	(2.9)		(3.0)	489.4	(15.9)
Coastal Resources Management Council	30.0					30.0	-
Water Resources Board	9.0					9.0	-
Subtotal - Natural Resources	544.3	(10.0)	(2.9)	-	(3.0)	528.4	(15.9)
Transportation							
Transportation	786.7					786.7	-
Subtotal - Transportation	786.7	-	-	-	-	786.7	-
<b>T</b> ( )	15 001 5			<0 <b>-</b>		140160	
Total	15,321.7	(466.1)	(7.5)	68.7	-	14,916.8	(404.9)
Higher Education Sponsored Research							
Office	1.0					1.0	-
CCRI	100.0					100.0	-
RIC	82.0					82.0	-
URI	602.0					602.0	-
Subtotal Sponsored Research	785.0	-	-	-	-	785.0	-
<b>Total Personnel Authorizations</b>	16,106.7	(466.1)	(7.5)	68.7	-	15,701.8	(404.9)
Higher Education Exempt Sponsored Research *	-	-	-	-	-	-	-
Total Personnel	16,106.7	(466.1)	(7.5)	68.7	-	15,701.8	(404.9)

# General Government

# Department of Administration Agency Summary

	FY 2007		FY 2008			
-	FTE	Cost	FTE	Cost		
Classified	847.7	41,484,906	844.7	53,867,355		
Unclassified	217.5	11,281,697	216.5	11,610,599		
Overtime		1,016,915		590,551		
Program Reduction		-	(11.0)	(559,964)		
Reduction in Force - Salary Component		-	(168.0)	(6,920,760)		
Turnover		(1,752,966)		(1,650,060)		
Cost Allocations to Other Programs		(687,448)		(757,266)		
Cost Allocations from Other Programs		535,060		565,553		
<b>Total Salaries</b>	1,065.2	\$51,878,164	882.2	\$56,746,008		
Benefits						
Retirement		9,390,861		9,798,088		
Medical		10,049,451		10,036,247		
FICA		3,981,339		4,313,548		
Retiree Health		1,853,455		1,990,763		
Contract Stipends		117,000		106,000		
Holiday Pay		76,806		48,512		
Payroll Accrual		296,124		277,699		
<b>Total Salaries and Benefits</b>	1,065.2	\$77,643,200	882.2	\$83,316,865		
Cost Per FTE Position		72,891		94,442		
Temporary and Seasonal		297,093		40,495		
Unemployment Compensation		-		1,979,653		
Statewide Benefit Assessment		(3,078,269)		720,149		
Retroactive COLA Payment		63,396		-		
Payroll Costs	1,065.2	\$74,925,420	882.2	\$86,057,162		
Purchased Services						
Medical Services		4,987		4,939		
Design and Engineering Services		481,421		372,472		
Educational/Professional/Art Services		525,193		13,500		

# Department of Administration Agency Summary

	FY	2007	FY 2008		
	FTE	Cost	FTE	Cost	
Buildings and Grounds Maintenance		1,543,769		1,447,938	
Information Technology		500,000		562,000	
Legal Services		314,500		134,500	
Management and Consultant Services		3,831,915		1,455,808	
Clerical and Temporary Services		253,971		125,660	
Other Contract Services		2,548,421		(8,555,159)	
Total		\$10,004,177		(\$4,438,342)	
<b>Total Personnel</b>	1,065.2	\$84,929,597	882.2	\$81,618,820	
Distribution by Source of Funds					
General Revenue	829.3	65,191,279	641.5	58,744,330	
Federal Funds	123.8	11,731,318	126.4	12,602,175	
Restricted Receipts	23.0	1,746,303	23.3	2,038,357	
Other Funds	37.1	574,657	39.0	2,155,547	
Internal Service Funds	52.0	5,686,040	52.0	6,078,411	
<b>Total: All Funds</b>	1,065.2	\$84,929,597	882.2	\$81,618,820	

## Department of Administration Central Management

		FY 2007		FY 2008		
	<u>Grade</u>	FTE	Cost	FTE	Cost	
Classified						
Executive Director (DOA) Operations	0150 A	1.0	134,816	1.0	138,860	
Associate Director (Financial Management)	0144 A	1.0	118,595	1.0	122,143	
Supervising Accountant	0131 A	1.0	70,762	1.0	72,875	
Programming Services Officer	0131 A	1.0	70,855	1.0	72,970	
Prin. Human Services Business Officer	0A28 A	1.0	67,661	1.0	69,691	
Chief Implementation Aide	0128 A	2.0	124,074	2.0	127,757	
Supvr. of Billing & Accounts Receivable	03527 A	1.0	58,137	1.0	59,866	
Management and Methods Analyst	0322 A	1.0	45,871	1.0	48,692	
Assistant Administrative Officer	0121 A	1.0	45,586	1.0	46,954	
Junior Resource Specialist	0319 A	1.0	42,901	1.0	44,187	
Subtotal		11.0	\$779,258	11.0	\$803,995	
Unclassified						
Director of Administration	0949K	1.0	110,321	1.0	110,321	
Supervisor of Fiscal Services	5234 A	1.0	91,182	1.0	93,898	
Policy Analyst	0833 A	1.0	71,910	1.0	76,644	
Special Assistant to the Director	0832 A	1.0	79,865	1.0	82,244	
Principal Technical Support Analyst	5339 A	1.0	74,469	1.0	76,645	
Asst. Administrative Officer	0821 A	1.0	48,561	1.0	51,792	
Junior Resource Specialist	03519 A	1.0	38,368	1.0	39,518	
Subtotal	05517 A	7.0	\$514,676	7.0	\$531,062	
Subtotai		7.0	φ <b>314,070</b>	7.0	φ551,002	
Overtime			3,200		1,600	
Cost Allocations to Planning			(52,286)		(54,274)	
Cost Allocations to Internal Service Funds			(31,843)		(32,794)	
<b>Total Salaries</b>		18.0	\$1,213,005	18.0	\$1,249,589	
Benefits						
Retirement			227,187		263,793	
Medical			144,372		170,594	
FICA			89,421		91,432	
Retiree Health			37,487		45,307	
Payroll Accrual			6,078		6,589	
<b>Total Salaries and Benefits</b>		18.0	\$1,717,550	18.0	\$1,827,304	

## Department of Administration Central Management

		F	Y 2007	F	FY 2008	
	<u>Grade</u>	FTE	Cost	FTE	Cost	-
Cost Per FTE Position			95,419		101,517	
Temporary and Seasonal			18,564		-	
Statewide Benefit Assessment			45,972		48,673	
Payroll Costs		18.0	\$1,782,086	18.0	\$1,875,977	
Purchased Services						
Legal Services			9,500	(1)	9,500	(1)
Total			\$9,500		\$9,500	
<b>Total Personnel</b>		18.0	\$1,791,586	18.0	\$1,885,477	
Distribution by Source of Funds						
General Revenue		14.1	1,400,436	15.8	1,659,165	
Federal Funds		2.7	266,258	2.2	226,312	
Restricted Receipts		1.2	124,892	-	-	
Total: All Funds		18.0	\$1,791,586	18.0	\$1,885,477	

## Department of Administration Legal Services

		FY 2007		F		
	<b>Grade</b>	FTE	Cost	FTE	Cost	-
Classified						
Executive Director, Dept. of Administration	0150 A	1.0	124,487	1.0	132,381	
Labor Relations Administrator	0146 A	1.0	121,346	1.0	126,346	
Chief Hearing Officer	0711 F	-	-	1.0	123,550	(2)
Hearing Officer	0914 F	-	-	2.0	238,830	(2)
Admin. & Legal Support Svcs. Administrator	0143 A	1.0	103,995	1.0	107,115	
Administrator Adjudication	0140 A	2.0	187,296	2.0	193,923	
Chief of Legal Services	0139 A	3.0	275,423	3.0	284,399	
Deputy Chief of Legal Services	0137 A	3.0	232,724	3.0	240,794	
Legal Counsel (MHRH)	0136 A	1.0	83,265	1.0	83,265	
Senior Legal Counsel	0134 A	7.0	480,788	7.0	499,243	
Legal Counsel	0132 A	0.6	40,172	0.6	41,449	
Asst Labor Relations Hearing Officer	0132 A	1.0	61,413	1.0	66,309	
Motor Vehicle Appeals Officer	0324 A	7.0	340,893	-	-	(3)
Implementation Aide	0122 A	1.0	36,282	1.0	37,414	
Assistant Administrative Officer	0121 A	1.0	46,496	1.0	48,630	
Legal Assistant	0119 A	3.0	117,909	3.0	121,129	
Senior Word Processing Typist	0312 A	1.0	28,800	1.0	29,369	
Subtotal		33.6	2,281,289	29.6	2,374,146	
Overtime			20,000		_	
Turnover			(128,280)		(158,440)	
Cost Allocation to Purchasing			(31,122)		(33,095)	
Cost Allocation to Assessed Fringe Benefit IS	F		(299,721)		(317,323)	
Cost Allocation to DHS/Child Support			(59,774)		(62,166)	
Cost Allocation to Labor and Training			(92,614)		(129,547)	
<b>Total Salaries</b>		33.6	1,689,778	29.6	1,673,575	
Benefits						
Retirement			304,738		347,602	
Medical			228,782		241,474	
FICA			124,577		121,000	
Retiree Health			51,321		78,657	

## Department of Administration Legal Services

		FY 2007		F	FY 2008	
	<u>Grade</u>	FTE	Cost	FTE	Cost	-
Holiday Pay Payroll Accrual			331 8,577		150 8,954	
<b>Total Salaries and Benefits</b>		33.6	\$2,408,104	29.6	\$2,471,412	
Cost Per FTE Position			71,670		83,494	
Statewide Benefit Assessment			62,936		65,269	
Payroll Costs		33.6	\$2,471,040	29.6	\$2,536,681	
Purchased Services						
Legal Services			260,000	(4)	100,000	(4)
Total			\$260,000		\$100,000	
<b>Total Personnel</b>		33.6	\$2,731,040	29.6	\$2,636,681	
Distribution by Source of Funds						
General Revenue		32.6	2,616,536	28.6	2,514,624	
Other Funds		1.0	114,504	1.0	122,057	
<b>Total: All Funds</b>		33.6	\$2,731,040	29.6	\$2,636,681	

#### Department of Administration Accounts and Control

		FY 2007		F	Y 2008
	<u>Grade</u>	FTE	Cost	FTE	Cost
Controller	0146 A	1.0	128,298	1.0	132,136
Associate Controller	0143 A	2.0	217,788	2.0	224,246
Supervisor Fin Reporting & Fin Mgmt	0135 A	3.0	233,736	3.0	240,711
Investigative Auditor	0133 A	1.0	76,906	1.0	79,192
Supervising Accountant	0831 A	1.0	61,765	1.0	65,599
Chief Preaudit Supervisor	0131 A	2.0	134,777	2.0	140,895
Prin. Accounting Policy & Methods Analyst	0828 A	3.0	169,024	3.0	176,073
<b>Business Management Officer</b>	0B26 A	1.0	53,456	1.0	55,317
Fiscal Management Officer	0B26 A	3.0	160,616	3.0	172,061
Asset Protection Officer	0324 A	2.0	102,621	2.0	105,688
Accounting Policy & Methods Analyst	0323 A	2.0	92,433	2.0	99,326
Management & Methods Analyst	0322 A	2.0	89,570	2.0	94,547
Supervising Preaudit Clerk	0821 A	1.0	47,557	1.0	48,984
Principal Purchasing Technician	0319 A	1.0	44,522	1.0	45,840
Central Payroll Office Preaudit Clerk	0317 A	4.0	159,956	4.0	167,306
Central Accounts Payable Preaudit Clerk	0317 A	4.0	155,085	4.0	162,844
Schedule and Recording Clerk	0312 A	2.0	75,283	2.0	77,530
Sr. Word Processing Typist	0312 A	1.0	32,759	1.0	33,741
Subtotal		36.0	\$2,036,152	36.0	\$2,122,036
Overtime			30,000		17,826
Program Reduction			-	(1.0)	(84,137) <sup>(5)</sup>
<b>Total Salaries</b>		36.0	\$2,066,152	35.0	\$2,055,725
Benefits					
Retirement			374,653		423,271
Medical			354,521		413,596
FICA			154,445		154,028
Retiree Health			68,801		79,681
Payroll Accrual			10,252		10,773
<b>Total Salaries and Benefits</b>		36.0	\$3,028,824	35.0	\$3,137,074
Cost Per FTE Position			84,134		89,631

#### Department of Administration Accounts and Control

		FY 2007		F	Y 2008
Statewide Benefit Assessment	<u>Grade</u>	<u>FTE</u>	<u>Cost</u> 77,374	<u>FTE</u>	<u>Cost</u> 79,476
<b>Total Personnel</b>		36.0	\$3,106,198	35.0	\$3,216,550
<b>Distribution by Source of Funds</b> General Revenue		36.0	3,106,198	35.0	3,216,550
<b>Total: All Funds</b>		36.0	\$3,106,198	35.0	\$3,216,550

# Department of Administration Budgeting

		FY 2007		F	FY 2008	
	<u>Grade</u>	FTE	Cost	FTE	Cost	-
Classified						
Executive Director/Budget Officer	0150 A	1.0	147,828	1.0	152,244	
Deputy Budget Officer	0144 A	1.0	114,932	1.0	118,832	
Associate Director (Financial Management)	0144 A	1.0	113,325	-	-	(6)
Chief Budget Analyst	0141 A	2.0	205,806	1.0	108,137	(6)
Supervising Budget Analyst	0139 A	1.0	75,506	1.0	80,935	
Principal Budget Analyst	0837 A	1.0	84,327	1.0	90,560	
Senior Budget Analyst	0834 A	3.0	203,068	3.0	207,272	
Budget Analyst II	0831 A	3.0	199,382	3.0	205,891	
Budget Analyst I/Economist	0828 A	1.0	49,336	1.0	53,331	
Budget Analyst I	0828 A	4.0	203,729	4.0	216,227	
Chief Implementation Aide	0128 A	1.0	64,260	1.0	66,146	
Implementation Aide	0122 A	1.0	45,915	1.0	49,258	
Data Control Clerk	0115 A	1.0	31,850	1.0	33,392	
Subtotal		21.0	\$1,539,264	19.0	\$1,382,225	
Overtime			5,000		2,500	
Turnover			(60,857)		(2,065)	
<b>Total Salaries</b>		21.0	\$1,483,407	19.0	\$1,382,660	
Benefits						
Retirement			272,059		287,089	
Medical			173,892		190,169	
FICA			107,694		101,279	
Retiree Health			45,821		50,178	
Payroll Accrual			7,657		7,299	
<b>Total Salaries and Benefits</b>		21.0	\$2,090,530	19.0	\$2,018,674	
Cost Per FTE Position			99,549		106,246	
Statewide Benefit Assessment			56,186		53,905	
Payroll Costs		21.0	\$2,146,716	19.0	2,072,579	

# Department of Administration Budgeting

		F	Y 2007		FY 2008		
	<u>Grade</u>	FTE	Cost	-	FTE	Cost	-
Purchased Services							
Management and Consultant Services			116,915	(7)		26,500	(7)
Total			\$116,915			\$26,500	
<b>Total Personnel</b>		21.0	\$2,263,631		19.0	\$2,099,079	
Distribution by Source of Funds							
General Revenue		21.0	2,263,631		19.0	2,099,079	
<b>Total: All Funds</b>		21.0	\$2,263,631		19.0	\$2,099,079	

## Department of Administration Purchasing

		FY 2007		FY 2008	
	<u>Grade</u>	FTE	Cost	FTE	Cost
Assistant Director Special Projects	0141 A	2.0	158,447	2.0	173,500
Administrator, Purchasing Systems	0139 A	1.0	86,391	1.0	88,982
Supervisor of Fiscal Fiscal Services	0136 A	1.0	65,543	1.0	70,363
Asst Administr MBE Compliance	0134 A	1.0	75,763	1.0	78,035
Chief Buyer	0132 A	1.0	72,373	1.0	76,043
Programming Services Officer	0131 A	1.0	58,682	1.0	60,442
Sr. Public Health Promotion Specialist	0131 A	-	-	1.0	75,800
Senior Buyer	0829 A	1.0	66,046	1.0	68,007
Chief Implementation Aide	0828 A	1.0	63,170	1.0	65,979
Programming Analyst I (UNIX/SQL)	0328 A	1.0	49,989	1.0	53,247
Sr External Equal Opportunity Officer	0127 A	1.0	49,980	1.0	53,225
Buyer II	0327 A	4.0	225,011	4.0	232,691
Systems Support Technician I	0318 A	3.0	115,587	3.0	123,796
Clerk Secretary	0316 A	1.0	38,055	1.0	39,197
Information Services Tech	0316 A	6.0	200,791	6.0	210,910
Sr. Word Processing Typist	0312 A	1.0	29,674	1.0	31,070
Subtotal		26.0	\$1,355,502	27.0	\$1,501,287
Overtime			20,000		-
Turnover			(74,529)		(95,680)
Cost Allocation from Other Programs			31,122		33,095
<b>Total Salaries</b>		26.0	1,332,095	27.0	1,438,702
Benefits					
Retirement			241,426		298,820
Medical			266,685		331,066
FICA			104,163		109,581
Retiree Health			44,483		56,049
Payroll Accrual			6,616		7,636
<b>Total Salaries and Benefits</b>		26.0	\$1,995,468	27.0	\$2,241,854
Cost Per FTE Position			76,749		83,032

(8)

## Department of Administration Purchasing

		FY 2007			FY 2008		
	<b>Grade</b>	FTE	Cost		FTE	Cost	
Temporary and Seasonal			35,280			-	
Statewide Benefit Assessment			49,858			56,110	
Payroll Costs		26.0	\$2,080,606		27.0	\$2,297,964	
Purchased Services							
Training and Educational Services			5,450	(9)		-	
Management and Consultant Services			71,878	(10)		65,000	
Total			\$77,328			\$65,000	
<b>Total Personnel</b>		26.0	\$2,157,934		27.0	\$2,362,964	
Distribution by Source of Funds							
General Revenue		26.0	2,157,934		27.0	2,362,964	
Total: All Funds		26.0	\$2,157,934		27.0	\$2,362,964	

# Department of Administration Auditing

		FY 2007		F	FY 2008	
	<u>Grade</u>	FTE	Cost	FTE	Cost	-
Classified						
Chief, Bureau of Audits	0144 A	1.0	115,204	1.0	119,586	
Deputy Chief, Bureau of Audits	0143 A	2.0	175,528	2.0	189,237	
Internal Audit Manager	0136 A	3.0	257,579	3.0	265,244	
Principal Auditors	0328 A	3.0	182,123	3.0	189,980	
Business Management Officer	0B26 A	1.0	64,552	1.0	66,472	
Senior Auditors	0325 A	6.0	310,681	6.0	323,126	
Data Control Clerk	0315 A	1.0	39,301	1.0	40,456	
Subtotal		17.0	\$1,144,968	17.0	\$1,194,101	
<b>Total Salaries</b>		17.0	\$1,144,968	17.0	\$1,194,101	
Benefits						
Retirement			210,675		235,138	
Medical			138,021		166,100	
FICA			87,831		90,223	
Retiree Health			37,072		50,393	
			,		,	
Payroll Accrual			5,768		6,315	
<b>Total Salaries and Benefits</b>		17.0	\$1,624,335	17.0	\$1,742,270	
Cost Per FTE Position			95,549		102,486	
Temporary and Seasonal			18,000 (1	1)	-	
Statewide Benefit Assessment			43,509		46,569	
			,		,	
Payroll Costs		17.0	\$1,685,844	17.0	\$1,788,839	
Purchased Services						
Other Contract Services			41,250 (12	2)	15,000	(13)
<b>Total Personnel</b>		17.0	\$1,727,094	17.0	\$1,803,839	
Distribution by Source of Funds						
General Revenue		17.0	1,727,094	17.0	1,803,839	
<b>Total: All Funds</b>		17.0	\$1,727,094	17.0	\$1,803,839	

#### Department of Administration Human Resources

		FY 2007		FY 2008	
	<b>Grade</b>	FTE	Cost	FTE	Cost
Classified					
Exec. Director (DOA) Operations Officer	0150 A	1.0	122,560	1.0	126,237
Personnel Administrator	0146 A	1.0	128,089	1.0	131,858
Deputy Personnel Administrator	0144 A	2.0	209,518	2.0	215,785
Associate Director II (MHRH)	0144 A	1.0	86,539	1.0	90,539
Associate Director (DHS) Hum Res & Sup	0143 A	1.0	114,049	1.0	117,452
Assist Director for Special Projects	0141 A	1.0	105,179	1.0	108,300
Human Resources Administrator	0141 A	3.0	268,503	3.0	282,767
Asst Dir of Health (DR & SU SV)	0140 A	1.0	100,014	1.0	102,985
Human Resources Program Administrator	0139 A	1.0	85,736	1.0	91,561
Chief of Employee Benefits	0139 A	1.0	78,537	1.0	80,892
Admin., State Equal Opportunity Program	0139 A	1.0	95,489	1.0	98,322
Chief Department Development Officer	0139 A	1.0	69,306	1.0	71,835
Chief of Human Resources	0138 A	1.0	66,938	1.0	69,384
Human Resources Supervisor	0136 A	1.0	62,531	1.0	64,814
Human Resources Development Coordinator	0135 A	1.0	60,326	1.0	62,531
Human Resouces Coordinator	0135 A	5.0	393,279	5.0	407,080
Mgr Workers Comp Program Admininstor	0134 A	1.0	80,723	1.0	83,094
Chief of Human Resources Services	0133 A	1.0	67,537	1.0	72,073
Human Resource Analyst III (Class & Org)	0133 A	1.0	76,926	1.0	79,213
Human Resouces Analyst III (General)	0133 A	4.0	302,483	4.0	311,473
Pr Public Health Prom Spec	0133 A	1.0	72,180	1.0	74,273
Sr Public Health Prom Spec	0131 A	1.0	61,616	1.0	63,464
Programming Services Officer	0131 A	4.0	256,200	4.0	267,343
Chief Employee Relations Officer	0130 A	2.0	135,126	2.0	139,102
Principal Equal Opportunity Officer	0329 A	1.0	65,515	1.0	67,455
Human Resource Analyst II (Class & Org)	0129 A	3.0	180,940	3.0	193,531
Human Resources Analyst II (General)	0129 A	9.0	528,919	9.0	552,268
Human Resources Analyst II	0129 A	1.0	56,963	1.0	57,680
Supervising Employee Relations Officer	0828 A	1.0	66,430	1.0	68,423
Prin Resource Specialist	0328 A	1.0	59,724	1.0	62,591
Principal Program Analyst	0328 A	1.0	58,072	1.0	59,814
Supervising Employee Relations Officer	0128 A	5.0	284,039	5.0	296,089
Chief Implementation Aide	0128 A	3.0	162,913	3.0	171,486
Senior Equal Opportunity Officer	0326 A	2.0	117,967	2.0	121,427
Sr Elect Computer Programmer	0126 A	1.0	53,652	1.0	57,295
Employment and Trainig Manager	0126 A	1.0	58,427	1.0	60,158

#### Department of Administration Human Resources

		FY 2007		FY 2008	
	<u>Grade</u>	FTE	Cost	FTE	Cost
Human Resources Analyst I	0126 A	15.0	739,734	15.0	774,021
Senior System Analyst	0126 A	1.0	41,322	1.0	42,857
Business Management Officer	0B26 A	1.0	64,316	1.0	66,235
Sr. Comm Assist Specialist	0123 A	1.0	42,895	1.0	48,776
Implementation Aide	0322 A	1.0	36,369	1.0	37,460
Employee Benefits Aide	0322 A	3.0	120,207	3.0	124,884
Human Resources Technician	0122 A	15.0	679,731	15.0	712,278
Implementation Aide	0122 A	13.0	613,368	13.0	641,164
Employee Relations Officer	0122 A	2.0	86,390	2.0	96,131
Assistant Administrative Officer	0321 A	1.0	39,650	1.0	41,823
Supervising Preaudit Clerk	0321 A	2.0	87,009	2.0	89,601
Assistant Administrative Officer	0121 A	1.0	48,532	1.0	49,958
Data Entry Unit Supervisor	0B21 A	2.0	101,703	2.0	104,732
Personnel Aide	0319 A	2.0	86,367	2.0	89,126
Jr Ressource Specialist	0119 A	5.0	176,443	5.0	179,820
Personnel Aide	0119 A	7.0	265,950	7.0	267,127
Executive Assistant	0118 A	2.0	83,713	2.0	86,208
Payroll Office Supervisor	3117 A	1.0	39,753	1.0	40,946
Payroll Office Supervisor	0317 A	1.0	41,233	1.0	42,674
Prop Control & Supply Officer	0317 A	1.0	41,233	1.0	42,470
Chief Clerk	0B16 A	1.0	42,138	1.0	43,426
Personnel Support Services Assistant	0315 A	1.0	40,401	1.0	41,604
Fiscal Clerk	0314 A	2.0	68,916	2.0	70,726
Sr Reconciliation Clerk	0314 A	1.0	32,597	1.0	33,575
Prin Preaudit Clerk	0314 A	1.0	34,227	1.0	35,254
Sr Telephone Operator	0B13 A	1.0	38,389	1.0	39,540
Sr Word Processing Typist	0312 A	7.0	235,366	7.0	247,974
Word Processing Typist	0310 A	1.0	31,348	1.0	32,286
Subtotal		159.0	8,752,245	159.0	9,103,270
Unclassified					
Inter-Agency Liaison Specialist	0826 A	1.0	62,737	1.0	64,619
Intel Algeney Dialson Specialist	002011	1.0	02,737	1.0	01,019
Overtime			68,000		-
Program Reduction			-	(2.0)	(150,123) (14)
Turnover			(724,874)		(730,019)
<b>Total Salaries</b>		160.0	\$8,158,108	158.0	\$8,287,747

#### Department of Administration Human Resources

		I	FY 2007	]	FY 2008	
	<u>Grade</u>	FTE	Cost	FTE	Cost	-
Benefits						
Retirement			1,487,311		1,721,369	
Medical			1,487,511		1,727,472	
FICA			621,517		630,999	
Retiree Health			260,785		310,940	
Kettiee Health			200,785		510,940	
Holiday Pay			1,740		-	
Payroll Accrual			41,286		43,846	
<b>Total Salaries and Benefits</b>		160.0	\$12,043,316	158.0	\$12,722,373	
Cost Per FTE Position			75,271		80,521	
Temporary and Seasonal			62,475		40,495	
Statewide Benefit Assessment			307,422		323,226	
State while Denotite Photoscipolitic			507,122		323,220	
Payroll Costs		160.0	\$12,413,213	158.0	\$13,086,094	
Purchased Services						
Legal Services			20,000	(15)	-	
Management and Consultant Services			301,756	(16)	100,000	(16)
Other Contract Services			400		400	
Total			\$322,156		100,400	
<b>Total Personnel</b>		160.0	\$12,735,369	158.0	\$13,186,494	
Distribution by Source of Funds						
General Revenue		129.4	9,673,393	127.4	9,924,660	
Federal Funds		10.3	1,844,757	10.3	1,969,055	
Restricted Receipts		8.1	515,706	8.1	550,809	
Other Funds		12.2	701,513	12.2	741,970	
		14,4	,01,010	12.2	, 11,970	
<b>Total: All Funds</b>		160.0	12,735,369	158.0	13,186,494	

## Department of Administration Personnel Appeal Board

		FY 2007		FY 2008		
	<u>Grade</u>	FTE	Cost	FTE	Cost	-
<b>Unclassified</b> Administrative Asst/Secretary	0821A	0.5	19,226	0.5	20,359	
<b>Unclassified Limited</b>						
Members, Personnel Appeal Board	0541 F	-	36,000	-	36,000	
<b>Total Salaries</b>		0.5	55,226	0.5	56,359	
Benefits						
Retirement			3,538		4,228	
Medical			2,192		2,672	
FICA			4,225		4,311	
Retiree Health			596		739	
Payroll Accrual			97		108	
<b>Total Salaries and Benefits</b>		0.5	\$65,874	0.5	\$68,417	
Cost Per FTE Position			59,748		64,834	
Statewide Benefit Assessment			731		794	
Payroll Costs		0.5	\$66,605	0.5	\$69,211	
Purchased Services						
Legal Services			25,000 (1	7)	25,000	(17)
Total			\$25,000		\$25,000	
<b>Total Personnel</b>		0.5	\$91,605	0.5	\$94,211	
Distribution by Source of Funds		<b>,</b> , ,				
General Revenue		0.5	91,605	0.5	94,211	
Total: All Funds		0.5	\$91,605	0.5	\$94,211	

		FY 2007		FY 2	2008	
	Grade	FTE	Cost	FTE	Cost	
Classified						
Associate Director of Administration	0147 A	1.0	126,816	1.0	129,764	
Associate Director I (MHRH)	0142 A	1.0	103,381	1.0	106,368	
Assistant Director for Special Projects	0141 A	1.0	102,111	1.0	105,174	
Hospital Administrator	0139 A	1.0	95,021	1.0	97,848	
Administrator II (MHRH)	0138 A	1.0	75,766	1.0	78,038	
Risk Manager, Insurance	0137 A	1.0	84,405	1.0	86,937	
Deputy Chief, Div of Facilities Mgmt	0137 A	3.0	242,975	3.0	253,890	
Surplus Property Progam Adm	0137 A	1.0	89,111	1.0	91,757	
Assoc Admistr for Maint & Plant Operation	0137 A	1.0	82,150	1.0	88,292	
Administrator of Energy Programs	0137 A	1.0	89,988	-	-	(21)
Chief of Inspections	0135A	1.0	76,554	1.0	79,558	
Coordinator Employ & Train Programs	0135 A	1.0	71,378	1.0	73,490	
Employment & Traininng Specialist	0135 A	1.0	73,988	1.0	76,141	
Principal Sanitary Engineer	0333 A	1.0	76,112	1.0	78,360	
State Bldg. & Grounds Coordinator	0132 A	4.0	268,632	4.0	281,669	
Chief Resource Specialist	3531 A	2.0	139,487	-	-	(21)
Supervisor of Office Services	0131 A	1.0	71,701	1.0	72,199	
Chief of Administrative Services	0330 A	1.0	69,364	1.0	71,347	
Chief Central Power Plant Operator	0130 A	1.0	66,270	1.0	68,258	
Chief of Info. & Public Relations	3529 A	1.0	63,309	-	-	(21)
Principal Planner	3529 A	1.0	62,565	-	-	(21)
Building & Grounds Officer	0828 A	1.0	52,000	1.0	53,069	
Chief of Const. & Maint. Opers.	0128 A	1.0	59,979	-		(21)
Sr. Resource Specialist	3526 A	4.0	224,366	-	-	(21)
Federal Surplus Property Office	0826 A	1.0	50,602	1.0	52,119	
Environmental Scientist	0326 A	1.0	58,823	1.0	60,508	
Chief of Elec General & Elec Distb	0326 A	1.0	62,487	1.0	64,340	
Chief Power Plant Operator	0325 A	1.0	52,969	1.0	54,558	
WWTF Process Monitor II	3124 A	1.0	52,852	1.0	54,420	
Asst. Bldg. & Grounds Officer	0824 A	3.0	150,201	3.0	158,064	
Asst. Bldg. & Grounds Officer	0324 A	2.0	104,919	2.0	108,067	
Coord. Of Maintenance Programs	0324 A	1.0	54,865	1.0	56,445	
Asst. Bldg. & Grounds Officer	0124 A	1.0	52,271	1.0	54,985	
Superv Painting, Plst, Mason, Glzg	0323 A	1.0	51,496	1.0	53,041	
Resource Specialist	3522 A	1.0	48,586	-	-	(21)
Supervisor, Plumbing, Heating, & Vent	0322 A	1.0	48,520	1.0	49,603	
Maintenance Superintendent	0322 A	3.0	133,575	3.0	137,544	
WWTF Process Monitor I	3121 A	1.0	46,880	1.0	48,382	

		FY 2007		FY 2008		
	Grade	FTE	Cost	FTE	Cost	-
WWTF Process Monitor	0121 A	1.0	40,010	1.0	41,210	
Energy Conservation Technician	3520 A	1.0	37,724	-	-	(21)
Building Maintenance Supervisor	0320 A	1.0	46,186	1.0	47,572	
HVAC Shop Supervisor	0320 A	1.0	38,517	1.0	41,087	
Electrician Supervisor	0320 G	1.0	40,084	1.0	41,291	
Plumber Supervisor	0320 G	2.0	78,346	2.0	80,662	
Junior Resource Specialist	3519 A	2.0	85,060	-	-	(21)
Power Plant Operator	3118 A	4.0	159,547	4.0	169,322	
Painter Supervisor	3118 G	1.0	41,085	1.0	42,318	
Mason Supervisor	3118 G	1.0	40,043	1.0	41,018	
Bldg. Superintendent	0318 A	3.0	110,061	3.0	113,366	
Building Maintenance Supervisor	0318 A	1.0	40,473	1.0	41,687	
Painter Supervisor	0318 A	2.0	77,593	2.0	78,625	
Building Maintenance Supervisor	0318 G	1.0	40,473	1.0	41,687	
Carpentry Supervisor	0318 G	1.0	42,254	1.0	43,499	
Mason Supervisor	0318 G	1.0	42,254	1.0	43,499	
Automotive Service Supervisor	0318 G	1.0	41,374	1.0	42,598	
Executive Assistant (MHRH)	0118 A	1.0	32,678	1.0	33,505	
Property Control & Supply Officer	0317 A	1.0	41,562	1.0	42,715	
Assistant Carpenter Supervisor	0317 A	1.0	41,249	1.0	42,470	
Building Systems Tech	0317 A	1.0	41,249	1.0	42,470	
Grounds Superintendent	0317 A	2.0	80,525	2.0	83,774	
Building Systems Tech	0317 A	1.0	36,759	1.0	37,951	
Interpreter (Spanish)	3516 A	1.0	31,008	-	-	(21)
Sr. Fireperson (H.P)	3116 A	3.0	119,178	3.0	123,649	
Sr. Fireperson (H.P)	0316 A	3.0	125,150	3.0	128,847	
Electrician	0316G	3.0	109,633	3.0	114,909	
Sr. Maintenance Technician	0316G	1.0	36,734	1.0	40,914	
Plumber	0316 G	1.0	35,512	1.0	36,566	
Chief Clerk	0B16 A	1.0	43,851	1.0	45,139	
Principal Janitor	0315 A	5.0	197,558	5.0	205,419	
Locksmith	0315 A	1.0	35,063	1.0	36,631	
Carpenter	3114 G	2.0	71,558	2.0	72,634	
Sr. Maintenance Technician	3114 G	3.0	109,470	3.0	111,334	
Fiscal Clerk	0314 A	1.0	31,695	1.0	33,575	
Painter	0314 G	8.0	296,581	8.0	302,052	
Sr. Maintenance Technician	0314 G	15.0	556,463	15.0	578,133	
Steamfitter	0314 G	1.0	36,056	1.0	37,128	
Carpenter	0314 G	2.0	71,887	2.0	70,791	

		FY 2007		FY 2008		
	Grade	FTE	Cost	FTE	Cost	
Automotive Mechanic	0314 G	1.0	33,758	1.0	34,420	
Mason	0314 G	1.0	34,416	1.0	35,446	
Community Maint Tech Envir Srv	0314 G	1.0	31,366	1.0	32,135	
Mechicanical Parts Storekeeper	3113 A	1.0	36,174	1.0	37,259	
Sr. Gardener	0313 G	1.0	38,488	1.0	39,643	
Sr Word Processing Typist	3112 A	1.0	34,544	1.0	35,850	
Public Properties Officer	0312 A	1.0	45,852	1.0	47,552	
Senior Janitor	0312 A	4.0	149,756	4.0	154,245	
Warehouse Worker	0311 A	1.0	32,055	1.0	33,017	
Fireperson	0311 A	1.0	36,400	1.0	37,733	
Semi-skilled Laborer	0310 G	3.0	99,934	3.0	102,069	
Janitor	0309 A	10.0	319,651	10.0	327,330	
Laborer	0308 G	1.0	34,020	1.0	35,041	
Cleaner (Public Buildings)	0301 W	2.0	54,894	2.0	56,540	
		164.0	\$7,600,286	149.0	\$6,982,562	
Unclassified						
Commissioner of Energy Resources	0843 A	1.0	94,769	-	_ (21)	
Project Manager	0830 A	1.0	74,063	-	_ (21)	
Pr. Planning & Program Specialist	5228 A	1.0	71,410	-	_ (21)	
Special Projects Coordinator	5227 A	1.0	70,961	-	_ (21)	
Executive Secretary	4623 A	1.0	50,448	-	_ (21)	
Subtotal		5.0	361,651	-	-	
Overtime			414,000 (18)		229,300 (18)	
Program Reduction			_	(8.0)	(325,704) (22)	
Turnover			(133,960)		(87,603)	
Cost Allocation to Internal Service Funds			(76,090)		(77,858)	
<b>Total Salaries</b>		169.0	\$8,165,887	141.0	\$6,720,697	
Benefits						
Retirement			1,456,747		1,358,085	
Medical			1,850,576		1,872,027	
FICA			626,217		497,627	
Retiree Health			261,413		255,856	

		FY 2007			FY 2008		
	Grade	FTE	Cost		FTE	Cost	-
Holiday Pay			31,100			20,500	
Payroll Accrual			39,842			34,350	
<b>Total Salaries and Benefits</b>		169.0	\$12,431,782		141.0	\$10,759,142	
Cost Per FTE Position			73,561			76,306	
Unemployment Compensation			-			70,354	
Statewide Benefit Assessment			294,576			253,160	
Payroll Costs		169.0	\$12,726,358		141.0	\$11,082,656	
Purchased Services							
Medical Services			2,087			2,039	
Design and Engineering Services			161,308			97,872	
Training and Educational Services			245			-	
Buildings and Grounds Maintenance			1,525,581	(19)		1,433,833	(19)
Other Contract Services			1,928,789	(20)		2,047,967	(20)
Management and Consultant Services			89,762			1,301	
Clerical and Temporary Services			62,432			-	
Total			3,770,204			3,583,012	
<b>Total Personnel</b>		169.0	\$16,496,562		141.0	\$14,665,668	
Distribution by Source of Funds							
General Revenue		127.2	12,419,960		116.0	12,071,282	
Federal Funds		37.9	3,698,205		21.3	2,212,860	
Restricted Receipts		2.1	204,103		2.0	205,791	
Other Funds		1.8	174,294		1.7	175,735	
Total: All Funds		169.0	\$16,496,562		141.0	\$14,665,668	

#### Department of Administration Capital Projects and Property Management

		FY 2007		FY 2008	
	<u>Grade</u>	FTE	Cost	FTE	Cost
Classified					
Associate Director of Administration	0147 A	1.0	129,354	1.0	139,382
State Building Code Commissioner	0142 A	1.0	78,537	1.0	82,538
Chief, Property Manager	0141 A	2.0	190,719	2.0	196,425
Executive Director Contactors Regis. Bd.	0837 A	1.0	88,998	1.0	91,650
Deputy Chief, Div of Facilities Mgmt	0137 A	1.0	80,263	1.0	82,635
Architect - Building Commission	0335 A	3.0	207,216	3.0	217,463
Architect - Building Commission	0135 A	1.0	64,949	1.0	70,370
Supervisor Civil Engineer (Mech)	0335 A	1.0	77,071	1.0	80,958
Supervisor Civil Engineer (Mech, Elec, St)	0335 A	1.0	75,780	1.0	81,408
Hearing Officer Contractors Reg Bd	0334 A	1.0	70,862	1.0	75,901
State Building & Grounds Coordinator	0132 A	2.0	135,209	2.0	140,675
Pr. State Bldg. Code Official	0331 A	1.0	71,306	1.0	73,400
Pr. State Bldg. Code Official - Elec.	0331 A	1.0	56,492	1.0	59,666
Chief Implementation Aide	0128 A	1.0	60,286	1.0	63,777
Sr State Building Code Official, Bldg	0328 A	4.0	220,552	5.0	279,939
Administrative Officer	0324 A	1.0	52,861	1.0	55,378
Assistant Building and Grounds Officer	0824 A	1.0	52,345	1.0	54,614
Implementation Aide	0322 A	1.0	48,136	1.0	49,562
Administrative Asst/Secretary	0821 A	1.5	57,678	1.5	59,832
Enforcement Aide	0319 A	1.0	43,676	1.0	45,682
Licensing Aide	0315 A	4.0	152,351	5.0	194,909
Subtotal		31.5	\$2,014,641	33.5	\$2,196,164
Overtime			4,135		-
Turnover			(52,002)		(32,279)
<b>Total Salaries</b>		31.5	\$1,966,774	33.5	\$2,163,885
Benefits					
Retirement			361,130		449,441
Medical			279,622		358,393
FICA			147,935		162,911
Retiree Health			60,824		78,555
Payroll Accrual			9,888		11,442
<b>Total Salaries and Benefits</b>		31.5	\$2,826,173	33.5	\$3,224,627

#### Department of Administration Capital Projects and Property Management

		FY 2007			FY 2008		
	<b>Grade</b>	FTE	Cost		FTE	Cost	-
Cost Per FTE Position			89,720			96,258	
Statewide Benefit Assessment			74,582			84,389	
Payroll Costs		31.5	\$2,900,755		33.5	\$3,309,016	
Purchased Services							
Information Technology			-			62,000	
Management and Consultant Services			10,000	(23)		10,000	(23)
Clerical and Temporary Services			2,900	(24)		2,400	(24)
Total			\$12,900			\$74,400	
<b>Total Personnel</b>		31.5	\$2,913,655		33.5	\$3,383,416	
Distribution by Source of Funds							
General Revenue		31.5	\$2,913,655		33.5	\$3,383,416	
Total: All Funds		31.5	\$2,913,655		33.5	\$3,383,416	

		FY 2007		FY 2008	
	<u>Grade</u>	FTE	Cost	FTE	Cost
Classified					
Assistant Director Central Info Mgmt	0143 A	4.0	425,746	4.0	443,378
Assistant Director Special Projects	0141 A	4.0	396,774	4.0	412,022
Admin Management Information Systems	0140 A	5.0	479,708	5.0	489,629
Associate Director Mgmt Info Systems	0139 A	1.0	91,711	1.0	94,426
Assistant Director Information Processing	0139 A	1.0	78,537	1.0	80,892
Systemts Administrator	0139 A	1.0	90,318	1.0	93,027
Administrator Management Services	0139 A	1.0	82,464	1.0	84,938
Administrator of Juvenile Correcctional Se	0139 A	1.0	95,320	1.0	98,180
Technical Support Manager (DOS/MVS)	0138 A	4.0	355,976	4.0	366,579
Technical Support Manager (UNIX/Netwo	0138 A	2.0	171,338	2.0	179,442
Programmer/Analyst Manager	0138 A	5.0	451,043	5.0	468,902
Information System Group Coordinator	0138 A	2.0	181,803	2.0	187,293
Chief Information Security Officer	0138 A	1.0	79,715	1.0	82,091
Chief Health Program Evaluator	0137 A	1.0	88,873	1.0	91,519
Programmer/Analyst III (Oracle)	0235 A	1.0	79,857	1.0	82,253
Programmer/Analyst III (COBOL/CICS)	0835 A	6.0	475,628	6.0	499,532
Programmer/Analyst III (COBOL)	0835 A	2.0	134,590	2.0	147,099
Programmer/Analyst III (SQL/UNIX)	0835 A	3.0	242,233	3.0	253,012
Programmer/Analyst III (Oracle)	0835 A	2.0	152,867	2.0	160,817
Tech Support Spec III (UNIX/NTWK)	0335 A	2.0	150,750	2.0	155,301
Statewide Info Technology Training Mang	0135 A	1.0	62,213	1.0	69,335
Programmer/Analyst III (SQL/UNIX)	0135 A	1.0	81,941	1.0	84,356
Tech Support Spec III (DOS/MVS)	0135 A	2.0	144,566	2.0	155,561
Tech Support Spec III (UNIX/NTWK)	0135 A	10.0	783,575	10.0	811,233
Tech Support Spec III (UNIX/NTWK)	0035 A	1.0	79,981	1.0	81,370
Tech Support Spec III (SQL/UNIX)	0035 A	1.0	69,650	1.0	71,740
Associate Supervising Sanitary Engineer	0134 A	1.0	78,113	1.0	81,952
Chief Data Operation	0333 A	1.0	76,655	1.0	78,900
Chief Data Operation	0133 A	1.0	66,594	1.0	68,592
Programmer Analyst II (SQL/UNIX)	0A32 A	2.0	132,334	2.0	136,594
Tech Support Specialist II (DOS/MVS)	0332 A	2.0	131,115	2.0	131,188
Tech Support Specialist II OS 400 NT	0332 A	3.0	203,846	3.0	209,840
Tech Support Specialist II (UNIX/NK)	0332 A	7.0	483,636	7.0	492,035
Programmer/Analyst II (SQL)	0332 A	2.0	125,972	2.0	145,620
Programmer/Analyst II (SQL/UNIX)	0332 A	6.0	425,031	6.0	438,658
Programmer/Analyst II (ADABAS/NAT)	0332 A	2.0	136,143	2.0	143,915

		FY 2007		FY 2008	
	<u>Grade</u>	FTE	Cost	FTE	Cost
Programmer Analyst II (COBAL/CIC)	0332 A	8.0	572,748	8.0	584,952
Programmer/Analyst II (ORACLE)	0332 A	1.0	71,406	1.0	73,548
Supervising Geographic Info System Spec	0132 A	2.0	136,251	2.0	141,100
Tech Support Specialist II (UNIX/NTWK)	0132 A	5.0	299,114	5.0	312,407
Tech Support Specialist II	0132 A	6.0	324,980	6.0	338,598
Programmer/Analyst II (SQL/UNIX)	0132 A	1.0	71,653	1.0	73,762
Programmer/Analyst II (ORACLE)	0132 A	2.0	127,614	2.0	131,366
Technical Support Specialist II (UNIX/WF	0032 A	2.0	139,563	2.0	143,747
Supervisor Child Protective Investigator	0A31 A	1.0	56,130	1.0	58,173
Principal Programmer/Analyst (OIP)	0331 A	1.0	72,476	1.0	74,576
Programming Services Officer	0131 A	1.0	61,616	1.0	63,464
Network Tech. Technician Spec. (OIP)	0130 A	0.6	32,430	0.6	33,403
Principal System Analyst	0B29 A	3.0	173,200	3.0	181,379
Principal System Analyst	0329 A	1.0	62,799	1.0	64,581
Principal Environmental Planner	0329A	1.0	65,354	1.0	68,362
System Support Tech I (UN)	0328 A	1.0	62,062	1.0	62,062
Tech Support Specialist I (DOS/MVS)	0328 A	1.0	61,756	1.0	65,498
Tech Support Specialist I (UNIX/NTWK)	0328 A	4.0	237,827	4.0	241,286
Programmer/Analyst I (SQL/UNIX)	0328 A	11.0	607,888	11.0	615,950
Programmer/Analyst I (COBAL/CICS)	0328 A	6.0	357,089	6.0	362,393
Programmer/Analyst I (Oracle)	0328 A	1.0	59,259	1.0	61,028
Supervisor Computer Operations	0328 A	1.0	54,325	1.0	55,929
Tech Support Specialist I (UNIX/NTWK)	0128 A	1.0	54,764	1.0	56,406
Chief Implementation Aide	0128 A	2.0	119,275	2.0	122,796
Tech Support Spec I (Tellecommun)	0128 A	1.0	57,227	1.0	58,873
Technical Support Specialist I (UNIX/NW	0028 A	3.0	186,057	3.0	191,522
Programmer/Analyst I (Oracle)	0028 A	4.0	215,947	4.0	227,064
Assistant Supervisor, Computer Ops.	0827 A	1.0	50,779	1.0	52,302
Asst Supervisor Computer Operations	0327 A	1.0	60,034	1.0	61,835
Computer Programmer	0324 A	1.0	55,065	1.0	56,663
Prinicpal Computer Operator (OIP)	0324 A	3.0	157,733	3.0	164,036
Sr Info & Public Relations Specialist	0324 A	1.0	53,671	1.0	55,273
Systems Aanlyst	0324 A	1.0	52,579	1.0	53,869
System Support Tech III	0324 A	2.0	103,009	2.0	104,765
Senior Computer Operator (OIP)	0322 A	2.0	87,620	2.0	91,280
Implementation Aide	0322 A	1.0	44,220	1.0	46,882
Systems Support Technician II	0021 A	1.0	41,737	1.0	42,320

		FY 2007		FY 2008	
	<b>Grade</b>	FTE	Cost	FTE	Cost
Systems Support Technician II	0321 A	10.0	442,077	10.0	452,525
Jr. Electronic Computer Programmer	0320 A	1.0	45,443	1.0	46,806
Information Services Tech II	0320 A	1.0	44,261	1.0	45,703
Systems Analyst Trainee	0319 A	1.0	44,270	1.0	45,320
Asssistant Records Anaylst	0319 A	1.0	41,287	1.0	42,526
Systems Support Technician I	0318 A	4.0	154,667	4.0	161,665
Systems Support Technician I	3118 A	1.0	35,116	1.0	36,169
Tech Support Spec I (TELECOM)	0318 A	1.0	56,545	1.0	58,092
Information Services Technician I	0316 A	1.0	40,387	1.0	42,384
Computer Operator	0316 A	2.0	66,551	2.0	69,734
Clerk Typist	0307 A	1.0	32,663	1.0	33,643
Subtotal		201.6	13,437,140	201.6	13,899,238
Unclassified					
Chief Information Officer	0848 A	1.0	128,026	1.0	132,867
Overtime			179,598		-
Turnover			(399,402)		(375,751)
Cost Allocation to Planning			(43,998)		(50,209)
<b>Total Salaries</b>		202.6	\$13,301,364	202.6	\$13,606,145
Benefits					
Retirement			2,414,413		2,825,998
Medical			1,867,955		2,263,825
FICA			1,016,906		1,036,038
Retiree Health			411,770		498,036
Holiday Pay			12,700		-
Payroll Accrual			68,143		71,995
<b>Total Salaries and Benefits</b>		202.6	\$19,093,251	202.6	\$20,302,037
Cost Per FTE Position			94,241		100,207

		FY 2007			ŀ	FY 2008	
	<u>Grade</u>	FTE	Cost		FTE	Cost	-
Temporary and Seasonal			162,774	(25)		-	
Statewide Benefit Assessment			501,848			530,641	
Payroll Costs		202.6	\$19,757,873		202.6	\$20,832,678	
Purchased Services							
Design and Engineering Services			513			-	
Training and Educational Services			472,498			8,500	
Buildings and Grounds Maintenance			18,188			14,105	
Management and Consultant Services			2,926,181	(26)		1,205,007	(26)
Clerical and Temporary Services			97,039			-	
Total			3,514,419			1,227,612	
<b>Total Personnel</b>		202.6	\$23,272,292		202.6	\$22,060,290	
Distribution by Source of Funds							
General Revenue		121.5	13,960,327		115.2	12,552,950	
Federal Funds		59.5	6,830,040		63.2	6,879,332	
Restricted Receipts		11.6	1,334,438		12.2	1,324,379	
Other Funds		10.0	1,147,487		12.0	1,303,629	
Total: All Funds		202.6	\$23,272,292		202.6	\$22,060,290	

## Department of Administration Library and Information Services

		FY 2007		I	FY 2008		
	<b>Grade</b>	FTE	Cost	FTE	Cost		
Classified							
Chief of Library Services	0143 A	1.0	108,722	1.0	111,984		
Library Program Manager I	0137 A	2.0	165,141	2.0	165,141		
Library Program Specialist III	0032 A	5.0	357,023	5.0	367,761		
Library Program Specialist I	0028 A	3.0	149,141	3.0	152,234		
Supervisor of Media Svs.	0024 A	1.0	57,136	1.0	58,854		
Information Services Tech II	0320 A	2.0	93,480	2.0	96,290		
Information Services Tech II	0020 A	3.0	135,320	3.0	138,390		
Subtotal		17.0	\$1,065,963	17.0	\$1,090,654		
Turnover			(85,480)		(46,307)		
<b>Total Salaries</b>		17.0	\$980,483	17.0	\$1,044,347		
Benefits							
Retirement			180,411		216,911		
Medical			151,200		181,846		
FICA			75,007		79,239		
Retiree Health			30,387		37,913		
Payroll Accrual			4,946		5,526		
<b>Total Salaries and Benefits</b>		17.0	\$1,422,434	17.0	\$1,565,782		
Cost Per FTE Position			83,673		92,105		
Statewide Benefit Assessment			37,258		40,731		
Retroactive Payment			63,396		-		
Payroll Costs		17.0	\$1,523,088	17.0	\$1,606,513		
Purchased Services							
Training and Educational Services			27,000	(27)	5,000		
Other Contract Services			322,982	(28)	325,000		
Total			\$349,982		\$330,000		
<b>Total Personnel</b>		17.0	\$1,873,070	17.0	\$1,936,513		

## Department of Administration Library and Information Services

		F	Y 2007	FY 2008	
	<u>Grade</u>	FTE	Cost	FTE	Cost
Distribution by Source of Funds					4 000 4 <b>0 -</b>
General Revenue		10.0	1,078,713	10.0	1,098,427
Federal Funds		7.0	794,357	7.0	838,086
Total: All Funds		17.0	\$1,873,070	17.0	\$1,936,513

## Department of Administration Statewide Planning

		FY 2007		F	TY 2008	
	Grade	FTE	Cost	FTE	Cost	<b>-</b>
Classified						
Chief, Strategic Plan., Monitor, Eval.	0143 A	1.0	112,532	1.0	115,808	
Chief, Office of Systems Planning	0138 A	1.0	72,008	1.0	72,008	
Executive Director of Housing	0138 A	1.0	81,688	1.0	87,857	
Asst. Chief of Planning	0137 A	1.0	89,278	1.0	91,925	
Supervisor Local Government Assist	0833 A	1.0	78,396	1.0	80,694	
Supervising Planner	0831 A	4.0	265,020	4.0	275,451	
Principal Systems Analyst	0829 A	1.0	66,205	1.0	68,168	
Principal Planner	0829 A	6.0	391,197	6.0	403,413	
Principal Environmental Planner	0829 A	1.0	57,127	1.0	58,841	
Principal Program Analyst	0328 A	1.0	64,524	1.0	66,397	
Housing Commission Coordinator	0128 A	4.0	210,487	4.0	215,413	
Principal Research Technician	0827 A	1.0	52,746	1.0	54,327	
Senior Planner	0326 A	3.0	145,313	3.0	152,565	
Geographic Info Systems Specialist I	0326 A	1.0	53,528	1.0	57,615	
Sr. Comm. Asst. Specialist	0323 A	1.0	52,441	1.0	53,989	
Information Services Tech II	2020 A	1.0	46,783	1.0	48,172	
Customer Service Specialist I	0315 A	1.0	40,401	1.0	41,604	
Senior Word Processing Typist	0312 A	1.0	37,439	1.0	38,561	
Subtotal		31.0	\$1,917,113	31.0	\$1,982,808	
Unclassified						
Associate Director Planning	0144 A	1.0	98,543	1.0	101,499	
Policy Analyst	0833 A	1.0	78,657	-	-	(29)
Programming Services officer	0131 A	1.0	62,286	1.0	66,763	
Principal Accountant	5226 A	1.0	66,927	1.0	68,934	
Sr. Plng. & Program Dev. Specialist	5224 A	1.0	62,094	1.0	63,956	
Senior Word Processing Typist	3512 A	1.0	35,480	1.0	36,531	
Subtotal		6.0	\$403,987	5.0	\$337,683	
Turnover			(47,326)		-	
Cost Allocation from Information Technol	ology		43,998		50,209	
Cost Allocation from Central Manageme	nt		52,286		54,274	
<b>Total Salaries</b>		37.0	\$2,370,058	36.0	\$2,424,974	

## Department of Administration Statewide Planning

		FY 2007			FY 2008		
	<b>Grade</b>	FTE	Cost		FTE	Cost	-
Benefits							
Retirement			440,552			506,835	
Medical			308,060			372,130	
FICA			180,098			184,610	
Retiree Health			73,446			88,033	
Payroll Accrual			11,942			12,835	
<b>Total Salaries and Benefits</b>		37.0	\$3,384,156		36.0	\$3,589,417	
Cost Per FTE Position			91,464			99,706	
Statewide Benefit Assessment			90,065			94,575	
Payroll Costs		37.0	\$3,474,221		36.0	3,683,992	
Purchased Services							
Design and Engineering Services			310,000	(30)		265,000	(30)
Training and Educational Services			20,000	(31)		-	
Management and Consultant Services			315,423	(32)		-	
Total			\$645,423			\$265,000	
<b>Total Personnel</b>		37.0	\$4,119,644		36.0	\$3,948,992	
Distribution by Source of Funds							
General Revenue		18.5	1,992,609		17.5	1,611,090	
Federal Funds		6.4	706,026		6.4	748,114	
Other Funds		12.1	1,421,009		12.1	1,589,788	
Total: All Funds		37.0	\$4,119,644		36.0	\$3,948,992	

# Department of Administration Security Services

		F	FY 2007		FY 2008		
	<u>Grade</u>	FTE	Cost	FTE	Cost	-	
Classified							
Chief, Capitol Police	0132 A	1.0	88,075	1.0	90,717		
Deputy Marshal - Lieutenant	0126 A	1.0	52,902	1.0	56,119		
Deputy Marshal - Sergeant	0123 A	2.0	102,952	2.0	106,040		
Capitol Police Officer	0321 A	43.0	1,811,349	43.0	1,899,486		
Executive Assistant	0118 A	1.0	32,678 <sup>(33)</sup>	1.0	32,678	(3.	
Subtotal		48.0	\$2,087,956	48.0	\$2,185,040		
Unclassified							
Executive High Sheriff	0841 A	1.0	94,769	1.0	97,799		
Sheriff - Washington County	0832 A	1.0	77,596	1.0	80,642		
Sheriff - Newport County	0832 A	1.0	80,077	1.0	82,459		
Sheriff - Kent County	0832 A	1.0	76,307	1.0	81,789		
Deputy Sheriff -Major	0631 A	1.0	70,940	1.0			
Deputy Sheriff - Captain	0630 A	3.0	211,323	3.0			
Deputy Sheriff - Lieutenant	0628 A	6.0	377,889	6.0	384,593		
Chief Deputy Sheriff	0827 A	3.0	184,212	3.0	191,019		
Deputy Sheriff - Sergeant	0626 A	10.0	619,506	10.0	633,172		
Administrative Assistant	0825 A	1.0	49,823	1.0	54,327		
Deputy Sheriff	0624 A	54.0	2,852,508	54.0	2,941,909		
Deputy Sheriff	0601 A	111.0	4,857,827	111.0	5,066,922		
Principal Clerk Typist	0309 A	1.0	35,108	1.0	36,161		
Administrative Aide	0305 A	2.0	62,696	2.0	64,574		
Subtotal		196.0	\$9,650,581	196.0	\$10,006,593		
Overtime			800,000		600,000		
Turnover			(34,162)		(121,916)		
Subtotal			\$12,504,375		\$12,669,717		
Benefits							
Retirement			2,153,594		2,506,882		
Medical			2,208,305		2,548,459		
FICA			967,139		978,744		
Retiree Health			369,405		444,880		
Contract Stipends			113,000 (34)		102,000	(34	

## Department of Administration Security Services

		F	FY 2007	FY 2008		
	<b>Grade</b>	FTE	Cost	FTE	Cost	
Holiday Pay			24,962		22,466	
Payroll Accrual			59,013		62,564	
Subtotal			\$5,895,418		\$6,665,995	
Total Salaries and Benefits		244.0	\$18,399,793	244.0	\$19,335,712	
Cost Per FTE Position			75,409		79,245	
Statewide Benefit Assessment			133,375		137,951	
Payroll Costs		244.0	\$18,533,168	244.0	\$19,473,663	
Purchased Services						
Medical Services			2,900		2,900	
Design and Engineering Services			9,600		9,600	
Clerical and Temporary Services			19,000		10,000	
Total			31,500		22,500	
<b>Total Personnel</b>		244.0	\$18,564,668	244.0	\$19,496,163	
Distribution by Source of Funds						
General Revenue		244.0	18,564,668	244.0	19,496,163	
<b>Total: All Funds</b>		244.0	\$18,564,668	244.0	\$19,496,163	

## Department of Administration Energy Resources

		FY	2007	FY	2008
	<b>Grade</b>	FTE	Cost	FTE	Cost
Classified					
Administrator of Energy Programs	0137A	-	-	1.0	92,640
Chief Resource Specialist	3531A	-	-	2.0	143,614
Chief of Info. & Public Relations	3529A	-	-	1.0	66,346
Principal Planner	3529A	-	-	1.0	64,398
Chief of Constr. & Main Operations	0128A	-	-	1.0	61,778
Sr. Resource Specialist	3526A	-	-	4.0	231,894
Resource Specialist	3522A	-	-	1.0	50,018
Energy Conservation Technician	3520A	-	-	1.0	40,125
Junior Resource Specialist	3519A	-	-	2.0	87,559
Spanish Interpreter	3516A	-	-	1.0	32,563
Subtotal		-	-	15.0	\$870,935
Unclassified					
Commissioner of Energy Resources	0843A	-	-	1.0	97,611
Project Manager	0830 A	-	-	1.0	74,063
Principal Planng & Program Spec.	5228 A	-	-	1.0	74,855
Special Projects Coordinator	5227 A	-	-	1.0	73,058
Executive Secretary	4623 A	-	-	1.0	53,945
Subtotal		-	-	5.0	\$373,532
Overtime			-		14,000
Subtotal			-		\$1,258,467
Benefits					
Retirement			-		279,148
Medical			-		271,641
FICA			-		96,272
Retiree Health			-		45,177
Payroll Accrual			-		6,586
Subtotal			-		\$698,824
Total Salaries and Benefits		-	-	20.0	\$1,957,291

## Department of Administration Energy Resources

		FY 2007		FY	2008	
	<b>Grade</b>	FTE	Cost	FTE	Cost	-
Cost Per FTE Position					97,865	
Statewide Benefit Assessment			-		48,533	
Payroll Costs		-	-	20.0	\$2,005,824	
Purchased Services						
Management and Consultant Services			-		48,000	(35)
Clerical and Temporary Services			-		35,000	(36)
Total			-		\$83,000	
<b>Total Personnel</b>		-	-	20.0	\$2,088,824	
Distribution by Source of Funds						
General Revenue		-	-	3.0	249,369	
Federal Funds		-	-	16.0	1,596,059	
Restricted Receipts		-	-	1.0	243,396	
Total: All Funds		-	-	20.0	\$2,088,824	

#### Department of Administration Internal Service Programs

#### Assessed Fringe Benefits Internal Service Fund<sup>(37)</sup>

		F	TY 2007	FY 2008		
	<u>Grade</u>	FTE	Cost	FTE	Cost	
Classified						
Workers' Compensation Administrator	0140 A	1.0	96,113	1.0	102,288	
Asst Administrator State Employees Comp	0137 A	1.0	89,024	1.0	91,671	
Mgr Worker Compensation Program	0834 A	2.0	158,503	2.0	163,195	
Risk Management Officer	0131 A	2.0	142,402	2.0	146,635	
Claims Examiner II (St Wkr Comp)	0325 A	6.0	331,707	6.0	344,839	
Claims Examiner I (St Wkr Comp)	0322 A	1.0	48,344	1.0	50,478	
Spvsr of Verification & Records	0319 A	1.0	43,793	1.0	45,690	
Data Control Clerk	0315 A	2.0	75,788	2.0	78,793	
Subtotal		16.0	\$985,674	16.0	\$1,023,589	
Unclassified						
St Emp Workers' Comp Spc Prj Mgr	0839A	1.0	104,813	1.0	107,884	
Subtotal		17.0	\$1,090,487	17.0	\$1,131,473	
Cost Allocation from Central Management			31,843		32,794	
Cost Allocation from Legal Services			299,721		317,323	
<b>Total Salaries</b>		17.0	\$1,422,051	17.0	\$1,481,590	
Benefits						
Retirement			262,679		307,725	
Medical			213,189		256,335	
FICA			108,650		112,885	
Retiree Health			44,239		53,785	
Payroll Accrual			7,198		7,923	
<b>Total Salaries and Benefits</b>		17.0	\$2,058,006	17.0	\$2,220,243	
Cost Per FTE Position			121,059		130,603	
Statewide Benefit Assessment			54,249		57,781	
Payroll Costs		17.0	\$2,112,255	17.0	\$2,278,024	
<b>Total Personnel</b>		17.0	\$2,112,255	17.0	\$2,278,024	

#### **Department of Administration Internal Service Programs**

#### Assessed Fringe Benefits Internal Service Fund<sup>(37)</sup>

		F	Y 2007	FY 2008		
	<u>Grade</u>	FTE	Cost	FTE	Cost	
<b>Distribution by Source of Funds</b> Internal Service Funds		17.0	2,112,255	17.0	2,278,024	
Total: All Funds		17.0	\$2,112,255	17.0	\$2,278,024	

The Assessed Fringe Benefit Internal Service Fund is funded from the Statewide Benefit Assessment budgeted in each agency as part of personnel funding. This assessment is intended to cover costs associated with Worker's Compensation payments, staffing of the State Employees' Worker's Compensation unit, Severance costs, Unemployment costs and the State Employee Assistance Program. In order to avoid double counting with the funding reflected in the Statewide Benefit Assessment, the expenditures associated with the non-payroll portion of this fund are not reflected in the department or statewide totals. Funding and FTE's associated with the staffing in this fund are still included in the department and statewide totals in order to capture all state positions and associated funding.

#### Department of Administration Internal Service Programs

#### **Central Utilities Internal Service Fund**

		]	F <b>Y 2006</b>	FY 2007		
	<b>Grade</b>	FTE	Cost	FTE	Cost	
Classified						
Chief Implementation Aide	0128 A	1.0	61,143	1.0	64,465	
Administrative Officer	0324 A	1.0	50,782	1.0	54,290	
Junior Resource Specialist	0319 A	2.0	85,701	2.0	90,016	
Subtotal		4.0	\$197,626	4.0	\$208,771	
Cost Allocation from Facilities Management			38,045		38,929	
Total Salaries		4.0	\$235,671	4.0	\$247,700	
Benefits						
Retirement			43,363		51,447	
Medical			44,191		53,339	
FICA			17,422		18,422	
Retiree Health			7,303		8,993	
Payroll Accrual			1,185		1,308	
<b>Total Salaries and Benefits</b>		4.0	\$349,135	4.0	\$381,209	
Cost Per FTE Position			87,284		95,302	
Statewide Benefit Assessment			8,956		9,659	
<b>Total Personnel</b>		4.0	\$358,091	4.0	\$390,868	
<b>Distribution by Source of Funds</b> Internal Service Funds		4.0	358,091	4.0	390,868	
Total: All Funds		4.0	\$358,091	4.0	\$390,868	

#### Auto Maintenance Internal Service Fund

		FY 2007		FY 2008		
	<u>Grade</u>	FTE	Cost	FTE	Cost	
Classified						
State Buildings and Grounds Coordinator	0132 A	1.0	68,153	1.0	70,168	
State Fleet Operations Officer	0130 A	1.0	67,680	1.0	69,710	
Chief Implementation Aide	0828 A	1.0	61,650	1.0	63,460	
Implementation Aide	0322 A	1.0	43,341	1.0	44,640	
Accountant	0320 A	1.0	43,494	1.0	46,255	
Energy Conservation Technician	0320 A	1.0	43,499	1.0	45,589	
Automotive Service Supervisor	0318 G	1.0	42,707	1.0	43,987	
Mechanical Parts Storekeeper	0313 A	1.0	38,249	1.0	39,395	
Clerk Typist	0307 A	1.0	27,361	1.0	28,554	
Subtotal		9.0	\$436,134	9.0	\$451,758	
Overtime			15,000		12,750	
Cost Allocation from Facilities Management			38,045		38,929	
<b>Total Salaries</b>		9.0	\$489,179	9.0	\$503,437	
Benefits						
Retirement			87,248		101,917	
Medical			88,028		105,813	
FICA			36,816	2)	37,987	
Retiree Health			14,695		17,813	
Payroll Accrual			2,455		2,595	
<b>Total Salaries and Benefits</b>		9.0	\$718,421	9.0	\$769,562	
Cost Per FTE Position			79,825		85,507	
Statewide Benefit Assessment			18,020		19,137	
<b>Total Personnel</b>		9.0	\$736,441	9.0	\$788,699	
<b>Distribution by Source of Funds</b> Internal Service Funds		9.0	736,441	9.0	788,699	
<b>Total: All Funds</b>		9.0	\$736,441	9.0	\$788,699	

(2)

#### **Telecommunications Internal Service Fund**

		FY 2007		FY 2008	
	<b>Grade</b>	FTE	Cost	FTE	Cost
Classified					
Technical Support Mgr (UNIX/NTWRK)	0138 A	1.0	83,088	1.0	85,483
Technical Support Spec. I (Telecomm)	0128 A	1.0	61,127	1.0	62,931
Chief Implementation Aide	0828 A	1.0	63,409	1.0	65,294
Information Services Tech I	0316 A	1.0	40,155	1.0	41,360
Subtotal		4.0	247,779	4.0	255,068
Overtime			25,000		25,000
<b>Total Salaries</b>		4.0	\$272,779	4.0	\$280,068
Benefits					
Retirement			45,591		52,978
Medical			39,159		46,743
FICA			20,868		21,426
Retiree Health			7,678		9,260
Payroll Accrual			1,249		1,350
<b>Total Salaries and Benefits</b>		4.0	\$387,324	4.0	\$411,825
Cost Per FTE Position			96,831		102,956
Statewide Benefit Assessment			9,416		9,947
Payroll Costs		4.0	396,740	4.0	421,772
Purchased Services					
Information Technology			500,000		500,000
Total			500,000		500,000
<b>Total Personnel</b>		4.0	\$896,740	4.0	\$921,772
Distribution by Source of Funds					
Internal Service Funds		4.0	896,740	4.0	921,772
Total: All Funds		4.0	\$896,740	4.0	\$921,772

#### **Central Mail Internal Service Fund**

		FY 2007		FY 2008		
	<b>Grade</b>	FTE	Cost	FTE	Cost	-
Classified						
Information Processing Officer	0142 A	1.0	91,796	1.0	94,549	
Tech Support Spec III (UNIX/NTWK)	0135 A	1.0	64,814	1.0	66,758	
Assistant Supervisor, Computer Ops.	0827 A	1.0	57,191	1.0	61,590	
Sr Computer Operator	0322 A	1.0	41,271	1.0	44,328	
Implementation Aide	0122 A	1.0	36,282	1.0	37,414	
Supervisor, Central Mail Services	0816 A	1.0	40,548	1.0	41,764	
Computer Operator	0316 A	1.0	35,268	1.0	36,959	
Tab Equipment Operator	0313 A	1.0	38,249	1.0	39,395	
Junior Computer Operator	0313 A	1.0	36,655	1.0	37,755	
Clerk	0307 A	1.0	27,584	1.0	28,849	
Subtotal		10.0	\$469,658	10.0	\$489,361	
Overtime			22,500		22,500	
Turnover			(12,094)		-	
<b>Total Salaries</b>		10.0	\$480,064	10.0	\$511,861	
Benefits						
Retirement			84,192		101,640	
Medical			72,160		87,307	
FICA			37,016 (2)	)	39,419	(2)
Retiree Health			15,945		19,531	
Holiday Pay			3,800		3,420	
Payroll Accrual			2,307		2,591	
<b>Total Salaries and Benefits</b>		10.0	\$695,484	10.0	\$765,769	
Cost Per FTE Position			69,548		76,577	
Statewide Benefit Assessment			17,386		19,084	
Payroll Costs		10.0	\$712,870	10.0	\$784,853	
Purchased Services						
Clerical and Temporary Services			72,600		78,260	
Other Contract Services			255,000		255,000	
Total			\$327,600		\$333,260	
<b>Total Personnel</b>		10.0	\$1,040,470	10.0	\$1,118,113	

#### **Central Mail Internal Service Fund**

		FY 2007		FY 2008	
	<u>Grade</u>	FTE	Cost	FTE	Cost
<b>Distribution by Source of Funds</b> Internal Service Funds		10.0	1,040,470	10.0	1,118,113
Total: All Funds		10.0	\$1,040,470	10.0	\$1,118,113

#### **Capitol Police Internal Service Fund**

		FY 2007		FY 2008	
	<b>Grade</b>	FTE	Cost	FTE	Cost
Classified					
Capitol Police Officer	0319 A	8.0	322,182	8.0	336,358
Overtime			58,000		58,000
<b>Total Salaries</b>		8.0	\$380,182	8.0	\$394,358
Benefits					
Retirement			59,280		69,862
Medical			52,005		62,766
FICA			29,250		30,318
Retiree Health			9,984		12,211
Contract Stipends			4,000		4,000
Holiday Pay			2,173		1,976
Payroll Accrual			1,625		1,744
<b>Total Salaries and Benefits</b>		8.0	\$538,499	8.0	\$577,235
Cost Per FTE Position			67,312		72,154
Statewide Benefit Assessment			3,544		3,700
<b>Total Personnel</b>		8.0	\$542,043	8.0	\$580,935
Distribution by Source of Funds					
Internal Service Funds		8.0	542,043	8.0	580,935
<b>Total: All Funds</b>		8.0	\$542,043	8.0	\$580,935

# Department of Administration Assessed Fringe Benefit Savings

		FY 2007			FY 2008		
	<u>Grade</u>	FTE	Cost	FTE	Cost		
Classified							
Salaries			-		-		
Overtime			-		-		
<b>Total Salaries</b>		-	-	-	-		
Benefits							
Retirement			-		-		
Medical			-		-		
Medical Benefits Salary Disbursement			-		-		
FICA			-		-		
Other			-		-		
Holiday Pay			-		-		
Payroll Accrual			-		-		
<b>Total Salaries and Benefits</b>		-	-	-	-		
Statewide Benefit Assessment			(4,965,532)		(993,251)		
Payroll Costs			(\$4,965,532)		(\$993,251)		
<b>Total Personnel</b>		-	(\$4,965,532)	-	(\$993,251)		
Distribution by Source of Funds							
General Revenue			(2,758,185)		(540,589)		
Federal Funds			(930,201)		(178,449)		
Restricted Receipts			(167,572)		(38,435)		
Other Funds			(1,109,574)		(235,778)		
Total: All Funds		-	(\$4,965,532)	-	(\$993,251)		

# Department of Administration Shut Down Days Savings

		FY 2007	FY 2008		
	<u>Grade</u>	FTE Cost	FTE Cost		
Classified Salaries - Classified		(7,185,924)	(5,727,663)		
Overtime		(647,518)	(392,925)		
<b>Total Salaries</b>		- (\$7,833,442)	- (\$6,120,588)		
Benefits					
Retirement		(1,319,926)	(1,174,649)		
Medical		93,967	73,048		
Medical Benefits Salary Disbursement		-	-		
FICA		(575,858)	(455,103)		
Other		-	-		
Holiday Pay		-	-		
Payroll Accrual		-	-		
Total Salaries and Benefits		- (\$9,635,259)	- (\$7,677,292)		
Statewide Benefit Assessment		-	-		
Payroll Costs		(\$9,635,259)	(\$7,677,292)		
<b>Total Personnel</b>		- (\$9,635,259)	- (\$7,677,292)		
Distribution by Source of Funds					
General Revenue		(6,017,295)	(4,845,415)		
Federal Funds		(1,478,124)	(1,101,828)		
Restricted Receipts		(265,264)	(220,752)		
Other Funds		(1,874,576)	(1,509,297)		
Total: All Funds		- (\$9,635,259)	- (\$7,677,292)		

# Department of Administration Limited Service Position Savings

		FY 2007		FY 2008	
	<u>Grade</u>	FTE	Cost	FTE	Cost
Classified					
Salaries - Classified			-		9,141,652
Salaries - Unclassified			-		-
<b>Total Salaries</b>		-	-	0.0	\$9,141,652
Benefits					
Retirement			-		-
Medical			-		-
Medical Benefits Salary Disbursement			-		-
FICA			-		699,338
Other			-		-
Holiday Pay			-		_
Payroll Accrual			-		-
,					
<b>Total Salaries and Benefits</b>		-	-	-	\$9,840,990
Statewide Benefit Assessment			-		-
Payroll Costs			-		\$9,840,990
<b>Total Personnel</b>		-	-	-	\$9,840,990
Purchased Services					
Contractual Services			-		(\$11,198,526)
<b>Total: All Funds</b>			-		(\$1,357,536)
Distribution by Source of Funds					
General Revenue			-		(710,782)
Federal Funds			-		(587,366)
Restricted Receipts			-		(26,831)
Other Funds			-		(32,557)
Total: All Funds		-	-	-	(\$1,357,536)

# Department of Administration Layoff Savings

		FY 2007		FY 2008	
	<u>Grade</u>	FTE	Cost	FTE	Cost
Classified					
Salaries - Classified			-	(168.0)	(6,920,760)
Salaries - Unclassified			-		-
Overtime			-		-
<b>Total Salaries</b>		-	-	(168.0)	(\$6,920,760)
Benefits					
Retirement			-		(1,437,442)
Medical			-		(1,760,568)
Medical Benefits Salary Disbursement			-		-
FICA			-		(529,438)
Retiree Health			-		(251,224)
Holiday Pay			-		-
Payroll Accrual			-		(36,630)
<b>Total Salaries and Benefits</b>		-	-	(168.0)	(\$10,936,062)
Unemployment Insurance			-		1,909,299
Statewide Benefit Assessment			-		(269,910)
Payroll Costs			-		(\$9,296,673)
<b>Total Personnel</b>		-	-	(168.0)	(9,296,673)
Distribution by Source of Funds					
General Revenue			-	(168.0)	(9,296,673)
Federal Funds			-		_
Restricted Receipts			-		-
Other Funds			-		-
Internal Service Funds			-		-
Total: All Funds		-	-	(168.0)	(\$9,296,673)

# Department of Business Regulation Agency Summary

	FY 2007		FY 2008		
-	FTE	Cost	FTE	Cost	
Distribution by Category					
Classified	90.0	5,483,718	90.0	5,744,109	
Unclassified	13.0	912,784	13.0	957,831	
Turnover		(289,112)		(43,656)	
<b>Total Salaries</b>	103.0	\$6,107,390	103.0	\$6,658,284	
Benefits					
Retirement		1,137,857		1,389,231	
Medical		931,435		1,139,826	
FICA		469,298		512,073	
Retiree Health		195,564		246,816	
Payroll Accrual		24,524		34,326	
<b>Total Salaries and Benefits</b>	103.0	\$8,866,068	103.0	\$9,980,556	
Cost Per FTE Position		86,078		96,899	
Temporary and Seasonal		112,142		120,451	
Statewide Benefit Assessment		232,520		260,104	
Retroactive Payments		326,596		-	
Payroll Costs	103.0	\$9,537,326	103.0	\$10,361,111	
Purchased Services					
Legal Services		33,700		9,600	
Management and Consultant Services		749,674		775,026	
Clerical and Temporary Services		1,700		1,700	
Other Contract Services		7,915		7,915	
Total		\$792,989		\$794,241	
<b>Total Personnel</b>	103.0	\$10,330,315	103.0	\$11,155,352	

# Department of Business Regulation Agency Summary

	]	FY 2007	FY 2008		
	FTE	Cost	FTE	Cost	
Distribution by Source of Funds					
General Revenue	101.0	9,581,894	101.0	10,384,110	
Federal Funds		43,291		51,742	
Restricted Receipts	2.0	705,130	2.0	719,500	
<b>Total: All Funds</b>	103.0	\$10,330,315	103.0	\$11,155,352	

# **Department of Business Regulation Central Management**

		FY 2007		FY 2008		
	<u>Grade</u>	FTE	Cost	FTE	Cost	
Classified						
Chief of Legal Services	0139 A	1.0	82,464	1.0	85,249	
Deputy Chief of Legal Services	0137 A	1.0	67,288	1.0	74,713	
Senior Legal Counsel	0134 A	1.0	63,504	1.0	67,857	
Department Budget Administrator	0134 A	1.0	71,084	1.0	73,713	
Systems Analyst	0124 A	1.0	51,872	1.0	55,596	
Legal Assistant	0119 A	1.0	42,798	1.0	44,782	
Licensing Aide - Bus. Reg.	0015 A	1.0	39,031	1.0	40,182	
Subtotal		7.0	\$418,041	7.0	\$442,092	
Unclassified						
Director, Dept. of Business Regulation	0945 K	1.0	113,185	1.0	116,581	
Executive Counsel	0839 A	1.0	86,748	1.0	89,350	
Administrative Officer	0822 A	1.0	51,496	1.0	53,969	
Executive Secretary	0821 A	1.0	41,722	1.0	42,974	
Subtotal		4.0	293,151	4.0	302,874	
Turnover			(4,511)		-	
<b>Total Salaries</b>		11.0	\$706,681	11.0	\$744,966	
Benefits						
Retirement			130,189		154,729	
Medical			78,183		92,267	
FICA			53,101		56,048	
Retiree Health			21,924		27,044	
Payroll Accrual			2,826		3,637	
<b>Total Salaries and Benefits</b>		11.0	\$992,904	11.0	\$1,078,691	
Cost Per FTE Position			90,264		98,063	
Statewide Benefit Assessment			26,853		29,054	
Retroactive Payments			5,769		-	
Payroll Costs		11.0	\$1,025,526	11.0	\$1,107,745	

# **Department of Business Regulation Central Management**

		FY 2007		FY 2008	
	<u>Grade</u>	FTE	Cost	FTE	Cost
Purchased Services					
Legal Services			24,100		_
Other Contract Services			6,715		6,715
Total			\$30,815		\$6,715
<b>Total Personnel</b>		11.0	\$1,056,341	11.0	\$1,114,460
Distribution by Source of Funds					
General Revenue		11.0	1,056,341	11.0	1,114,460
Total: All Funds		11.0	\$1,056,341	11.0	\$1,114,460

# Department of Business Regulation Banking and Securities Regulation

		FY 2007		FY 2008		
	<u>Grade</u>	FTE	Cost	FTE	Cost	
Classified						
Assoc Dir. & Superintendent of Banking	0141 A	1.0	104,658	1.0	107,773	
Assoc. Dir. & Superintendent of Securities	0141 A	1.0	99,520	1.0	102,505	
State Chief Bank Examiner	0139 A	1.0	95,112	1.0	97,939	
Supervisor of Examinations	0037 A	1.0	91,910	1.0	94,559	
Chief Securities Examiner	0137 A	1.0	80,698	1.0	83,010	
Assistant Supervisor of Examinations	0035 A	4.0	323,985	4.0	336,601	
Principal License Exam-Banking	0031 A	2.0	135,684	2.0	140,106	
Principal Bank Examiner	0031 A	1.0	57,035	1.0	62,440	
Prinicipal Securities Examiner	0031 A	1.0	53,185	1.0	56,888	
Senior Bank Examiner	0028 A	2.0	104,377	2.0	112,307	
Senior Securities Examiner	0028 A	1.0	56,240	1.0	60,159	
Bank Examiner	0024 A	3.0	133,123	3.0	140,006	
Systems Analyst	0024 A	1.0	53,855	1.0	55,460	
Securities Examiner	0024 A	3.0	133,414	3.0	140,780	
Assistant Administrative Officer	0021 A	1.0	47,900	1.0	49,331	
Licensing Aide	0015 A	3.0	110,955	3.0	116,489	
Subtotal		27.0	\$1,681,651	27.0	\$1,756,353	
Unclassified						
Administrative Officer	0822 A	1.0	53,917	1.0	55,523	
Turnover			(96,067)		-	
<b>Total Salaries</b>		28.0	\$1,639,501	28.0	\$1,811,876	
Benefits						
Retirement			304,059		376,327	
Medical			254,083		316,234	
FICA			123,900		138,144	
Retiree Health			51,169		65,776	
Payroll Accrual			6,561		9,761	
<b>Total Salaries and Benefits</b>		28.0	\$2,379,273	28.0	\$2,718,118	
Cost Per FTE Position			84,974		97,076	

# Department of Business Regulation Banking and Securities Regulation

		FY 2007		FY 2008	
	<b>Grade</b>	FTE	Cost	FTE	Cost
Statewide Benefit Assessment			62,138		70,662
Retroactive Payments			124,128		-
Payroll Costs		28.0	\$2,565,539	28.0	\$2,788,780
Purchased Services					
Clerical and Temporary Services			900		900
Other Contract Services			700		700
Total			\$1,600		\$1,600
<b>Total Personnel</b>		28.0	\$2,567,139	28.0	\$2,790,380
Distribution by Source of Funds					
General Revenue		28.0	2,567,139	28.0	2,790,380
<b>Total: All Funds</b>		28.0	\$2,567,139	28.0	\$2,790,380

# Department of Business Regulation Commercial Licensing and Racing and Athletics

		FY 2007		FY 2008		
	<b>Grade</b>	FTE	Cost	FTE	Cost	
Classified						
Associate Dir., Division of Comm. Lic & Reg	0141 A	1.0	105,575	1.0	108,625	
Administrator - Real Estate	0135 A	1.0	82,328	1.0	84,788	
Chief Licensing Examiner Racing & Athletics	0133A	1.0	62,137	1.0	66,964	
Chief License Examiner Div Comm Lic & Reg	0033 A	1.0	57,152	1.0	61,016	
Chief, Auto Body/Wrecking & Salvage Oper	0033 A	1.0	76,131	1.0	78,324	
Chief Public Protection Inspector	0132 A	1.0	73,732	1.0	75,926	
Pari-Mutuel Operations Specialist	0326A	2.0	86,081	2.0	91,952	
Systems Analyst	0124 A	1.0	39,220	1.0	41,694	
Licensing Control Investigator	0018 A	1.0	35,950	1.0	38,799	
Licensing Aide	0015 A	6.0	222,254	6.0	233,314	
Subtotal		16.0	\$840,560	16.0	\$881,402	
Turnover			(41,242)		(11,069)	
<b>Total Salaries</b>		16.0	\$799,318	16.0	\$870,333	
Benefits						
Retirement			154,016		187,069	
Medical			170,654		210,260	
FICA			69,852		75,347	
Retiree Health			27,967		34,697	
Payroll Accrual			3,263		4,673	
<b>Total Salaries and Benefits</b>		16.0	1,225,070.0	16.0	1,382,379.0	
Cost Per FTE Position			49,957		54,396	
Temporary and Seasonal			112,142		120,451	
Statewide Benefit Assessment			30,981		34,375	
Retroactive Payments			8,016		-	
Payroll Costs		16.0	\$1,376,209	16.0	\$1,537,205	

# Department of Business Regulation Commercial Licensing and Racing and Athletics

		F	Y 2007	FY 2008	
	<u>Grade</u>	<u>FTE</u>	Cost	FTE	Cost
Purchased Services					
Clerical and Temporary Services			800		800
Other Contract Services			500		500
Total			\$1,300		\$1,300
<b>Total Personnel</b>		16.0	\$1,377,509	16.0	\$1,538,505
Distribution by Source of Funds					
General Revenue		16.0	1,377,509	16.0	1,538,505
<b>Total: All Funds</b>		16.0	\$1,377,509	16.0	\$1,538,505

# Department of Business Regulation Insurance Regulation

			FY 2007	l	F <b>Y 2008</b>
	<u>Grade</u>	FTE	Cost	FTE	Cost
Classified					
Associate Director & Superintendent of Ins.	0141 A	1.0	103,945	1.0	106,996
Chief Insurance Examiner	0139 A	2.0	188,818	2.0	194,354
Deputy Chief of Legal Services	0137 A	1.0	77,066	1.0	79,378
Chief, Life, Accident & Health Ins. Analyst	0137 A	1.0	89,273	1.0	91,915
Chief Property & Casualty Insurance Analyst	0137 A	1.0	87,740	1.0	92,027
Licensing Coord. (Ins Producers, Appr & Adj	0128 A	1.0	56,226	1.0	59,880
Insurance Examiner-In-Charge	0036 A	7.0	567,531	7.0	600,524
Market Conduct Examiner	0036 A	1.0	73,336	1.0	75,612
Principal Insurance Examiner	0031 A	1.0	52,895	1.0	56,466
Senior Insurance Rate Analyst	0031 A	4.0	273,835	4.0	287,222
Principal Licensing Insurance Examiner	0031 A	1.0	70,746	1.0	74,011
Principal Insurance Exam - EDP & Auto Sys	0031 A	1.0	52,895	1.0	56,466
Senior Market Conduct Examiner	0028 A	2.0	121,550	2.0	129,196
Senior Insurance Examiner	0028 A	4.0	238,742	4.0	250,437
Insurance Rate Analyst (Health)	0028 A	1.0	54,895	1.0	56,541
Administrative Officer	0024 A	1.0	53,855	1.0	54,305
Insurance Examiner	0024 A	2.0	83,787	2.0	88,889
Clerk Secretary	0016 A	1.0	39,564	1.0	41,360
Licensing Aide	0015 A	5.0	174,061	5.0	183,495
Subtotal		38.0	\$2,460,760	38.0	\$2,579,074
Unclassified					
Health Insurance Commissioner	0854 A	1.0	158,242	1.0	168,158
Exec. Asst. for Policy and Program Review	0843 A	1.0	96,929	1.0	103,972
Principal Policy Associate	0837 A	1.0	71,930	1.0	76,841
Chief Business Office Manager	0833 A	1.0	63,035	1.0	67,475
Administrative Officer	0822 A	1.0	40,192	1.0	42,696
Senior Field Auditor	0822 A	1.0	50,510	1.0	52,821
Accountant	0818 A	1.0	40,412	1.0	41,701
Administrative Secretary	0816 A	1.0	44,466	1.0	45,770
Subtotal		8.0	\$565,716	8.0	\$599,434
Turnover			(147,292)		(32,587)
<b>Total Salaries</b>		46.0	\$2,879,184	46.0	\$3,145,921

# Department of Business Regulation Insurance Regulation

		FY 2007	FY 2008		
	Grade FTE	Cost	FTE	Cost	
Benefits					
Retirement		534,375		653,412	
Medical		411,708		501,117	
FICA		216,118		236,018	
Retiree Health		91,941		116,207	
Payroll Accrual		11,543		15,751	
<b>Total Salaries and Benefits</b>	46.0	\$4,144,869	46.0	\$4,668,426	
Cost Per FTE Position		90,106		101,488	
Statewide Benefit Assessment		109,405		122,691	
Retroactive Payments		188,683		-	
Payroll Costs	46.0	\$4,442,957	46.0	\$4,791,117	
Purchased Services					
Legal Services		3,600		3,600	
Management and Consultant Services		749,674		775,026	
Total		\$753,274		\$778,626	
<b>Total Personnel</b>	46.0	\$5,196,231	46.0	\$5,569,743	
Distribution by Source of Funds					
General Revenue	44.0	4,447,810	44.0	4,798,501	
Federal Funds		43,291		51,742	
Restricted Receipts	2.0	705,130	2.0	719,500	
<b>Total: All Funds</b>	46.0	\$5,196,231	46.0	\$5,569,743	

# Department of Business Regulation Board of Accountancy

		FY 2007		FY 2008		
	<b>Grade</b>	FTE	Cost	FTE	Cost	
Classified						
Administrative Officer	0822 A	1.0	46,822	1.0	48,228	
Administrative Aide	0814 A	1.0	35,884	1.0	36,960	
Subtotal		2.0	\$82,706	2.0	\$85,188	
<b>Total Salaries</b>		2.0	\$82,706	2.0	\$85,188	
Benefits						
Retirement			15,218		17,694	
Medical			16,807		19,948	
FICA			6,327		6,516	
Retiree Health			2,563		3,092	
Payroll Accrual			331		504	
Total Salaries and Benefits		2.0	\$123,952	2.0	\$132,942	
Cost Per FTE Position			61,976		66,471	
Statewide Benefit Assessment			3,143		3,322	
Payroll Costs		2.0	\$127,095	2.0	\$136,264	
Purchased Services						
Legal Services			6,000		6,000	
Total			\$6,000		\$6,000	
<b>Total Personnel</b>		2.0	\$133,095	2.0	\$142,264	
Distribution by Source of Funds						
General Revenue		2.0	133,095	2.0	142,264	
<b>Total: All Funds</b>		2.0	\$133,095	2.0	\$142,264	

# Department of Labor and Training Agency Summary

	FY 2007		F	Y 2008	
	FTE	Cost	FTE	Cost	
Distribution by Category					
Classified	449.0	22,985,344	437.0	23,410,645	
Unclassified	18.9	1,517,115	18.9	1,582,549	
Overtime		989,583		1,410,390	
Turnover		(2,008,727)		(3,278,401)	
Intra Dept - Cost Allocation to Other Prgms	(59.5)	(3,106,049)	(65.8)	(3,581,343)	
Intra Dept - Cost Allocation from Other Prgms	59.5	3,106,049	65.8	3,581,343	
<b>Total Salaries</b>	467.9	\$23,483,315	455.9	\$23,125,183	(1)
Benefits					
Retirement		4,138,869		4,510,055	
Medical		4,691,720		5,391,016	
FICA		1,751,177		1,691,438	
Retiree Health		750,180		841,563	
Other		100,000		30,000	
Payroll Accrual		115,123		169,054	
<b>Total Salaries and Benefits</b>	467.9	\$35,030,384	455.9	\$35,758,309	
Cost Per FTE Position		74,867		78,435	
Statewide Benefit Assessment		854,749		846,966	
Payroll Costs	467.9	\$35,885,133	455.9	\$36,605,275	
Purchased Services					
Medical Services		1,956,915		1,973,968	
Design and Engineering Services		92,887		86,090	
Training and Educational Services		91,358		83,892	
Buildings and Grounds Maintenance		993		1,002	
Legal Services		362,647		366,024	
Management and Consultant Services		2,833,508		1,843,581	
Clerical and Temporary Services		143,002		144,349	
University and College Services		868,759		639,960	

# Department of Labor and Training Agency Summary

	F	Y 2007	FY 2008		
Total	<u>FTE</u>	<u>_Cost</u> \$6,350,069	<u>FTE</u>	<u>Cost</u> \$5,138,866	
Total Personnel	467.9	\$42,235,202	455.9	\$41,744,141	
Distribution by Source of Funds					
General Revenue	36.3	3,133,365	37.0	3,317,571	
Federal Funds	212.9	18,049,778	178.2	15,104,576	
Restricted Receipts	100.2	10,909,555	110.5	12,240,528	
Other Funds	118.5	10,142,504	130.2	11,081,466	
<b>Total: All Funds</b>	467.9	\$42,235,202	455.9	\$41,744,141	

#### Department of Labor and Training Central Management

		FY 2007		FY 2008	
	<b>Grade</b>	FTE	Cost	FTE	Cost
Classified					
Asst. Dir. Emp. & Trng. Serv. (DET)	0139A	0.2	22,542	0.2	23,218
Asst. Dir. Workers Comp. & Se. Inc. Dol.	0138A	0.1	11,977	0.1	12,329
Programming Services Officer	0131A	0.8	56,781	0.8	59,072
Mgr of Printing & Other Services	0125A	0.1	4,068	0.1	4,190
Benefit Claims Specialist	0123A	0.1	4,166	0.1	4,327
Senior DET Business Officer	0324A	0.3	13,750	0.3	14,614
Implementation Aide	0322A	0.2	9,533	0.2	10,271
Fiscal Management Officer	0B26A	2.0	116,961	2.0	123,992
Subtotal		3.8	\$239,778	3.8	\$252,013
Unclassified					
Director, Dept. of Labor & Training	0948F	0.3	34,165	0.3	35,190
Legal Counsel - ES	0889 F	0.0	3,497	0.0	3,602
Subtotal		0.3	\$37,662	0.3	\$38,792
Turnover		0.0	(1,964)	0.0	(14,088)
<b>Total Salaries</b>		4.1	\$275,476	4.1	\$276,717
Benefits					
Retirement			50,688		57,474
Medical			41,585		48,496
FICA			21,074		21,169
Retiree Health			9,957		11,480
Payroll Accrual			1,389		2,132
<b>Total Salaries and Benefits</b>		4.1	\$400,169	4.1	\$417,468
Cost Per FTE Position			97,602		101,821
Statewide Benefit Assessment			10,468		10,792
Payroll Costs		4.1	\$410,637	4.1	\$428,260

#### Department of Labor and Training Central Management

		FY 2007		FY 2008	
	<b>Grade</b>	FTE	Cost	FTE	Cost
Purchased Services					
Legal Services			18,075		20,240
Management and Consultant Services			112,562		30,612
Total			\$130,637		\$50,852
<b>Total Personnel</b>		4.1	\$541,274	4.1	\$479,112
Distribution by Source of Funds					
General Revenue		1.3	162,956	1.3	167,184
Restricted Receipts		2.8	378,318	2.8	311,928
Total: All Funds		4.1	\$541,274	4.1	\$479,112

# Department of Labor and Training Workforce Development Services

		FY 2007		FY 2008	
	<u>Grade</u>	FTE	Cost	FTE	Cost
Classified					
Deputy Director (DET)	0144A	0.1	14,126	0.1	14,833
Assistant Director Labor Mkt Info & Mgmt	0139A	0.4	39,137	0.4	40,300
Assistant Director Tax (DET)	0139A	0.3	22,148	0.3	23,668
Assistant Diretor for Planning & Program	0139A	0.8	70,222	0.1	11,982
Assistant Director Employment & Training	0139A	0.1	10,264	0.1	11,056
Employment and Training Administrator	0135A	3.4	262,184	3.4	276,016
Chief of Labor and Training Operations	0134A	6.5	465,271	4.9	368,272
Chief Research & Analysis	0134A	1.3	101,166	1.3	104,177
Supervising DET Business Officer	0132A	0.4	25,362	0.4	26,677
Coordinator of Employment & Training Pgm	0131A	10.0	606,902	10.0	635,325
Asst Coord Unemployment Insurance Prog	0129A	9.3	570,708	9.3	594,948
Senior Employment & Training Manager	0128A	3.3	208,911	3.3	215,091
Principal Research Technician	0127A	5.9	320,685	4.9	277,619
Principal DET Business Officer	0127A	0.1	4,589	0.1	4,725
Employment & Training Manager	0126A	1.0	41,322	1.0	44,143
Sr. Employment & Trng Mntrng Eval Spec	0126A	2.8	159,533	2.8	164,296
Sr. Mgmt. & Methods Analyst	0325A	0.1	5,841	0.1	6,011
Business Services Specialist	0324A	9.8	498,383	9.8	513,536
Senior DET Business Officer	0324A	1.7	86,303	1.7	90,230
Employment & Training Mntrng Eval Spec	0324A	2.8	147,185	2.8	152,348
Sr Research Technician	0323A	4.0	181,753	4.0	194,443
Benefit Claims Specialist	0323A	0.2	8,555	0.2	8,812
Principal Employment & Train Interviewer	0323A	35.7	1,770,368	35.7	1,835,798
Principal Computer Operator	0322A	0.1	6,083	0.1	6,264
Office Manager	0123A	1.4	57,366	1.4	60,459
DET Business Officer	0321A	1.5	57,036	0.5	22,677
Senior Employment & Training Interviewer	0320A	5.1	184,594	4.9	184,762
Employ. & Training Interviewer-Portugese	0320A	0.6	26,265	0.6	27,052
Disabled Veterans Job Assistant	0320A	2.9	106,865	2.9	109,819
Local Veterans Employ Rep	0320A	1.8	73,664	1.8	77,558
Research Technician	0319A	0.8	34,775	0.8	36,203
Employment & Training Interviewer	0317A	2.0	64,064	2.0	67,478
Employment & Training Assistant	0316A	6.0	227,813	6.0	238,504
Storekeeper	0315A	0.1	4,885	0.1	5,032
Sr. Word Processing Typist	0312A	0.1	4,609	0.1	4,746
Subtotal		122.4	\$6,468,937	117.9	\$6,454,860

# Department of Labor and Training Workforce Development Services

		F	FY 2007		FY 2008		
	<u>Grade</u>	FTE	Cost	FTE	Cost		
Unclassified	00455	0.5	56042	0.5	59 (50)		
Director, Dept. of Employment & Training	0945F	0.5	56,942	0.5	58,650		
Legal Counsel (Bd of Rev.) Legal Counsel - ES	0889F 0889F	0.1	3,912 11,626	0.1	4,030 11,975		
Executive Counsel	0889F 0839A	0.1	16,449	0.1	17,751		
Executive Counsel Executive Director (GWBRI)	0839A 0839F	0.2 1.0	74,708	0.2 1.0	81,089		
Administrator Dislocated Worker	08391 0831A	0.1	9,168	0.1	9,441		
Special Project Manager	0822A	0.1	46,124	0.1	47,506		
Administrative Assistant	0822A 0821A	0.3	9,644	0.3	10,244		
Administrative Assistant	0820A	1.0	49,533	1.0	51,018		
Subtotal	002011	<b>4.1</b>	\$278,106	<b>4.1</b>	<b>\$291,704</b>		
Sustem			φ <b>2</b> 70,100	-101	φ=>1,704		
Overtime			210,402		374,405		
Turnover			(455,188)		(1,169,020)		
Cost Allocation To Other Programs		(2.1)	(111,798)	(3.6)	(191,949)		
Cost Allocation From Other Programs		41.5	2,168,320	48.8	2,653,122		
C			, ,		, ,		
<b>Total Salaries</b>		165.9	\$8,558,779	167.2	\$8,413,122		
Benefits							
Retirement			1,536,124		1,669,514		
Medical			1,530,124		1,860,838		
FICA			638,653		614,808		
Retiree Health			268,556		301,381		
Retrice Health			200,550		501,501		
Payroll Accrual			42,090		61,946		
<b>Total Salaries and Benefits</b>		165.9	\$12,636,337	167.2	\$12,921,609		
Cost Per FTE Position			76,168		77,282		
Statewide Benefit Assessment			317,223		313,594		
Payroll Costs		165.9	\$12,953,560	167.2	\$13,235,203		

# Department of Labor and Training Workforce Development Services

		F	Y 2007	FY 2008	
	<b>Grade</b>	FTE	Cost	FTE	Cost
Purchased Services					
Design and Engineering Services			66,507		63,430
Training and Educational Services			1,304		1,316
Buildings and Grounds Maintenance			872		880
Management and Consultant Services			396,906		261,416
Clerical and Temporary Services			36,410		36,740
University and College Services			868,759		639,960
Total			\$1,370,758		\$1,003,742
<b>Total Personnel</b>		165.9	\$14,324,318	167.2	\$14,238,945
Distribution by Source of Funds					
General Revenue		0.9	19,929	0.1	2,500
Federal Funds		89.3	7,692,378	72.2	6,117,877
Restricted Receipts		15.4	1,340,318	27.1	2,315,273
Other Funds		60.3	5,271,693	67.8	5,803,295
<b>Total: All Funds</b>		165.9	\$14,324,318	167.2	\$14,238,945

# Department of Labor and Training Workforce Regulation and Safety

		FY 2007		FY 2008	
	<u>Grade</u>	FTE	Cost	FTE	Cost
Classified					
Assistant Director Tax	0139A	0.1	11,980	0.1	12,802
Asst Director Employee & Training Serv	0139A	0.8	71,702	0.8	73,853
Employment & Training Administration	0135A	3.1	244,329	3.1	255,359
Sr. Chief Inspector Pipefitters & Refr Tec	0335A	1.0	79,263	1.0	81,584
Chief of Labor & Training Operations	0134A	1.0	79,057	1.0	81,429
Asst Admin Div of Occ Safety (LAB)	0332A	1.0	70,576	1.0	73,141
Coordinator of Employment & Training Prog	0131A	0.1	9,284	0.1	10,080
Chief Plumbing Investigator	0130A	2.0	123,840	2.0	127,398
Chief Compliance Inspector	0330A	1.0	66,104	1.0	69,297
Chief Telecommunications Investigator	0330A	1.0	61,097	1.0	65,276
Chief Labor Standard Examiner	0330A	1.0	68,218	1.0	70,231
Chief Elevator Inspector	0330A	1.0	69,200	1.0	71,218
Chief Electrical Inspector (Bd Exam Elecr)	0330A	1.0	58,388	1.0	61,794
Chief Boiler & Pres. Vessel Inspec.	0330A	1.0	66,401	1.0	68,909
Chief Prevailing Wage Invest	0330A	1.0	51,544	1.0	55,022
Asssitant Coordinator Employment & Trainin	0129A	0.1	4,546	0.1	4,678
Supervisor Apprenticeship Training Prog	0327A	1.0	56,722	1.0	58,573
Principal Research Technician	0327A	0.2	9,477	0.2	9,755
Sr Industrial Safety Specialist	0325A	2.0	108,903	2.0	112,916
Mgr. Printing & Other Services	0325A	0.3	17,009	0.3	17,519
Implementation Aide	0322A	2.0	94,818	2.0	99,674
Implementation Aide	0122A	1.0	36,282	1.0	38,536
Industrial Safety Tech (Boiler Inspection)	0322A	2.0	97,002	2.0	99,910
Industrial Safety Tech (Elevator Inspection)	0322A	1.0	50,042	1.0	51,504
Industrial Safety Spec. Occup. Safety	0322A	4.0	160,067	4.0	168,422
Labor Standards Examiner	0322A	5.0	228,980	5.0	237,014
Assistant Administrator Officer	0321A	1.0	47,633	1.0	49,038
Interpreter (Spanish)	0316A	1.6	50,780	1.6	53,252
Employment & Training Assistant	0316A	0.8	31,614	0.8	32,551
Chief Clerk	0B16A	2.0	68,720	2.0	73,286
Data Control Clerk	0315A	1.0	40,401	1.0	41,604
Information Aide	0315A	1.0	38,937	1.0	40,760
Licensing Aide	0315A	1.0	40,435	1.0	41,639
Fiscal Clerk	0314A	0.8	31,147	0.8	32,081
Subtotal		43.9	\$2,344,498	43.9	\$2,440,105

# Department of Labor and Training Workforce Regulation and Safety

		F	Y 2007	FY 2008		
	<u>Grade</u>	FTE	Cost	FTE	Cost	
Unclassified						
Chief Hoisting Engineer Investigator	0328A	1.0	58,188	1.0	61,704	
Legal Counsel - ES	0889F	1.2	109,152	1.2	112,426	
Executive Counsel	0839A	0.2	16,759	0.2	18,086	
Administrative Assistant	0821A	0.1	5,213	0.1	5,538	
Subtotal		2.5	\$189,312	2.5	\$197,754	
Turnover			(87,747)		(242,361)	
Cost Allocation To Other Programs		(18.0)	(937,728)	(17.0)	(928,222)	
Cost Allocation From Other Programs		1.6	83,354	1.6	87,362	
<b>Total Salaries</b>		30.0	\$1,591,689	31.0	\$1,554,638	
Benefits			202 971		222.001	
Retirement Medical			292,871 305,862		322,901 440,784	
FICA			121,764		440,784 118,931	
Retiree Health			53,965		61,125	
Kenree Health			55,905		01,123	
Payroll Accrual			8,025		11,145	
<b>Total Salaries and Benefits</b>		30.0	\$2,374,176	31.0	\$2,509,524	
Cost Per FTE Position			79,139		80,952	
Statewide Benefit Assessment			60,484		60,630	
Payroll Costs		30.0	\$2,434,660	31.0	\$2,570,154	
Purchased Services						
Training and Educational Services			1,413		1,427	
Legal Services			4,408		4,451	
Management and Consultant Services			3,427		3,461	
Clerical amd Temporary Services			20,107		20,308	
Total			\$29,355		\$29,647	
<b>Total Personnel</b>		30.0	\$2,464,015	31.0	\$2,599,801	

# Department of Labor and Training Workforce Regulation and Safety

		FY 2007		FY 2008	
	<u>Grade</u>	FTE	Cost	FTE	Cost
<b>Distribution by Source of Funds</b> General Revenue		30.0	2,464,015	31.0	2,599,801
Total: All Funds		30.0	\$2,464,015	31.0	\$2,599,801

# Department of Labor and Training Income Support

		FY 2007		F	FY 2008	
	<u>Grade</u>	FTE	Cost	FTE	Cost	
Classified						
Deputy Director	0144A	0.7	78,721	0.7	82,665	
Assistant Director for Employment & Trainin	0139A	0.7	57,200	0.7	61,612	
Assistant Director Labor Mkt Info & Mgmt	0139A	0.6	56,143	0.6	57,811	
Assistant Director Planning & Program Dev	0139A	1.0	88,730	0.7	66,776	
Assistant Director Tax (DET)	0139A	0.4	38,182	0.4	40,803	
Assistant Director for Field Oper. (DLT)	0139A	1.0	95,055	1.0	97,886	
Chief Referee, Board of Review	0138A	1.0	93,628	1.0	96,373	
Referee-Board of Review	0137A	5.0	400,100	5.0	415,593	
Employment & Training Administrator	0135A	3.1	248,074	3.1	256,478	
Chief of Labor and Training Operations	0134A	2.3	164,081	2.3	174,233	
Chief Research & Analysis	0134A	0.7	58,372	0.7	60,109	
Supervising DET Business Officer	0132A	2.4	170,255	2.4	178,522	
Coordinator, Unemployment Insur Pgms	0131A	2.0	138,614	2.0	142,755	
Coordinator of Labor & Training Pgms	0131A	3.2	220,836	3.2	230,873	
Principal Employment & Training Manager	0130A	5.0	309,913	5.0	328,155	
Asst Coord Unemployment & Training Prog	0129A	2.0	114,373	2.0	120,162	
Asst Coord Unemployment Insurance Prog	0129A	2.1	131,113	2.1	135,529	
Senior Employment & Training Manager	0128A	1.7	99,207	1.7	104,972	
Principal DET Business Officer	0127A	0.9	54,914	0.9	56,547	
Principal Research Technician	0127A	1.0	55,913	1.0	58,380	
Sr. Employment & Training Mntrng Evl Sp	0126A	6.2	355,314	6.2	367,260	
Employment & Training Manager	0126A	12.0	638,052	12.0	670,692	
Manager of Printing & Other Services	0125A	0.5	25,634	0.5	26,403	
Sr. Management and Methods Analyst	0325A	0.7	41,736	0.7	42,955	
Business Services Specialist	0324A	1.2	62,873	1.2	64,771	
Coord. Police and Fire Funds	0324A	1.0	53,671	1.0	55,273	
Senior DET Business Officer	0324A	1.6	81,174	1.6	84,418	
Senior DET Business Officer	10324A	0.1	3,224	0.1	3,410	
Employment and Training Mntrng Eval Spc	0324A	0.2	12,409	0.2	12,831	
Principal Employment & Training Interviewer	: 0323A	4.0	203,239	4.0	210,296	
Senior Research Technician	0323A	1.0	46,170	1.0	48,587	
Benefit Claims Specialist	0323A	51.8	2,472,042	51.8	2,600,464	
Benefit Claims Specialist	10323A	6.0	254,430	6.0	270,451	
Benefit Claims Specialist	0123A	0.1	6,411	0.1	6,658	
Office Manager	0123A	2.4	113,512	2.4	117,591	
Prin Employment & Training Interviewer	10323A	0.3	10,867	0.3	11,530	

# Department of Labor and Training Income Support

		FY 2007		F	Y 2008
	<b>Grade</b>	FTE	Cost	FTE	Cost
Prin Computer Operator	0322A	0.7	33,899	0.7	34,910
DET Business Officer	0321A	2.8	126,330	2.8	131,913
Fraud & Overpayment Investigator	0321A	4.0	177,861	4.0	185,980
Local Veterans Employee Representative	0320A	0.2	6,994	0.2	7,352
Senior Employment & Training Interviewer	0020A	51.7	2,119,836	48.7	2,109,362
Emp & Trng Intvr & Intrprt (Port)	0320A	0.4	19,921	0.4	20,519
Disabled Veterans Job Assistant	0320A	0.1	5,852	0.1	6,023
Nursing Care Evaluator	0520A	2.0	110,995	2.0	116,531
Senior Employment & Training Interviewer	10320A	5.5	206,658	5.5	218,488
Research Technician	0319A	1.2	42,177	1.2	44,383
Legal Assistant	0319A	1.0	45,001	1.0	46,454
Employment & Training Interviewer	0317A	1.0	42,110	1.0	43,373
Interpreter (Spanish)	0316A	2.0	68,285	2.0	70,953
Employment & Training Assistant	0316A	10.1	384,116	9.9	396,168
Employment & Training Assistant	10316A	0.1	4,001	0.1	4,121
Storekeeper	0315A	0.7	27,226	0.7	28,043
Principal Clerk-Typist	0312A	1.0	35,879	1.0	37,016
Sr. Word Processing Typist	0312A	2.7	92,765	2.7	95,539
Subtotal		213.1	\$10,604,088	209.6	\$10,956,952
Unclassified					
Director Dept of Employment & Training	0948A	0.2	22,777	0.2	23,460
Chief Legal Counsel Board of Review	0898F	1.0	107,026	1.0	110,236
Legal Counsel (Board of Review)	0889F	0.4	34,944	0.4	35,992
Legal Counsel - ES	0889F	1.0	84,699	1.0	87,240
Executive Counsel	0839F	0.3	29,773	0.3	32,131
Chairperson Member Board of Review (ES)	0837A	1.0	82,663	1.0	85,143
Member, Board of Review (ES)	0835A	2.0	162,054	2.0	172,163
Administrator Dislocated Worker	0831A	0.7	52,889	0.7	54,464
Special Project Manager	0822A	0.1	7,388	0.1	7,610
Assistant Administrative Officer	0821A	0.4	16,609	0.4	17,643
Confidential Secretary	0818A	1.0	46,789	1.0	48,178
Subtotal		8.1	\$647,611	8.1	\$674,260
Overtime			702,142		876,341
Turnover			(1,229,412)		(1,852,932)
Intra Dept - Cost Allocation to Other Prgms		(35.3)	(1,842,523)	(43.1)	(2,346,886)
Intra Dept - Cost Allocation from Other Pgms	5	16.1	838,746	15.1	824,479

# Department of Labor and Training Income Support

		F	Y 2007	FY 2008		
	<b>Grade</b>	FTE	Cost	FTE	Cost	
<b>Total Salaries</b>		202.0	\$9,720,652	189.7	\$9,132,214	
Benefits						
Retirement			1,659,406		1,714,763	
Medical			2,080,676		2,281,672	
FICA			720,319		661,984	
Retiree Health			306,474		326,977	
Payroll Accrual			47,184		66,180	
<b>Total Salaries and Benefits</b>		202.0	\$14,534,711	189.7	\$14,183,790	
Cost Per FTE Position			71,954		74,770	
Statewide Benefit Assessment			342,705		321,984	
Payroll Costs		202.0	\$14,877,416	189.7	\$14,505,774	
Purchased Services						
Medical Services			160,890		162,483	
Design and Engineering Services			4,644		4,690	
Training and Educational Services			298		301	
Buildings and Grounds Maintenance			121		122	
Legal Services			304,799		305,968	
Management and Consultant Services			1,571,797		1,032,068	
Clerical and Temporary Services			77,874		78,645	
Total			\$2,120,423		\$1,584,277	
<b>Total Personnel</b>		202.0	\$16,997,839	189.7	\$16,090,051	
Distribution by Source of Funds						
General Revenue		0.8	92,524	1.3	99,575	
Federal Funds		123.6	10,357,400	106.0	8,986,699	
Restricted Receipts		19.4	1,677,104	20.0	1,725,606	
Other Funds		58.2	4,870,811	62.4	5,278,171	
<b>Total: All Funds</b>		202.0	\$16,997,839	189.7	\$16,090,051	

#### Department of Labor and Training Injured Workers Services

		FY 2007		FY 2008	
	<b>Grade</b>	FTE	<u>Cost</u>	FTE	Cost
Classified					
Deputy Director	0144A	0.2	22,976	0.2	24,127
Dir of Gen. Nursing Services	0140A	1.0	103,024	1.0	106,014
Asst Director for Employment & Training	0139A	0.2	16,695	0.2	17,983
Asst Director Planning & Program Dev	0139A	0.2	18,928	0.2	19,490
Asst Director Tax	0139A	0.2	13,892	0.2	14,845
Asst. Dir Workers' Compensation & Self Ins	0138A	0.9	79,583	0.9	81,917
Chief Investment Workers' Comp Fraud Prev	0038A	1.0	73,600	1.0	87,179
Employee & Training Administrator	0135A	0.4	26,099	0.4	27,244
Chief of Labor & Training Operations	0134A	0.2	13,245	0.2	14,134
Hearing Officer	0133A	1.0	77,316	1.0	79,564
Assistant Admin of Voc Rehab (Rehab)	0132A	1.0	67,011	1.0	68,935
Supervising DET Business Officer	0132A	0.2	13,215	0.2	14,268
Coord. Employment & Training Programs	0131A	1.7	116,547	1.7	120,986
Programming Services Officer	0131A	1.2	62,084	0.2	10,669
Assistant Coordinator Employ & Train Prog	0129A	1.4	92,621	1.4	95,484
Invest Workers Comp Fraud Prevention Unit	0030A	3.0	158,485	3.0	161,740
Invest Workers Comp Fraud Prevention Unit	0030A	2.0	141,856	2.0	147,107
Chief Implementation Aide	0128A	1.0	46,495	1.0	49,262
Prinicpal Audiotr	0128A	1.0	46,195	1.0	49,262
Education Unit Representative	0127A	3.0	157,047	2.0	119,043
Unit Claims Manager	0326A	1.0	52,777	1.0	55,965
Claims Exam II Workers' Compensation Adm	0325A	1.0	56,095	1.0	58,350
Manager of Printing & Other Services	0125A	0.1	6,413	0.1	6,605
Sr Management & Methods Analyst	0325A	0.2	9,500	0.2	9,778
Senior DET Business Officer	0324A	0.3	17,925	0.3	18,700
Benefit Claims Specialist	0123A	0.4	20,178	0.4	20,958
Office Manager	0023A	0.2	10,202	0.2	10,508
Implementation Aide	0122A	1.0	44,437	1.0	46,951
Implementation Aide	0322A	3.8	149,574	1.8	83,192
Management & Methods Analyst	0322A	1.0	45,405	1.0	48,728
Principal Computer Operator	0322A	0.2	9,894	0.2	10,189
Compensation Claims Analyst	0322A	4.0	196,355	4.0	205,017
DET Business Officer	0321A	0.7	29,800	0.7	31,345
Physical Therapy Assistant	0320A	6.0	247,687	6.0	257,630
Workers' Comp Patnt Care Coordinator	0520A	6.0	406,891	6.0	423,261
Assistant Records Analyst	0319A	1.0	41,671	1.0	44,768

#### Department of Labor and Training Injured Workers Services

		FY 2007		FY 2008	
	<u>Grade</u>	FTE	Cost	FTE	Cost
Employee & Training Assistant	0316A	1.1	41,434	1.1	43,033
Interpreter (Spanish)	0316A	1.4	48,212	1.4	50,924
Storekeeper	0315A	0.2	7,946	0.2	8,185
Information Aide	0315A	1.0	32,601	1.0	35,440
Customer Service Specialist I	0315A	1.0	38,024	1.0	39,839
Data Control Clerk	0315A	4.0	145,084	4.0	151,064
Invest Aide Work Comp Fraud Prev Unit	0015A	1.0	28,147	1.0	28,991
Fiscal Clerk	0314A	0.2	7,969	0.2	8,208
Sr. Word Processing Typist	0312A	6.2	204,584	6.2	212,479
Subtotal		63.8	\$3,245,719	59.8	\$3,219,361
Unclassified					
Legal Counsel (Bd of Rev)	0889F	0.1	6,363	0.1	6,554
Legal Counsel - ES	0889F	1.1	91,208	1.1	93,943
Executive Counsel	0839F	0.3	31,490	0.3	33,984
Administrator Dislocated Worker	0831A	0.2	14,913	0.2	15,357
Fiscal Management Officer	0824A	1.0	52,514	1.0	55,994
Assistant Administrative Officer	0821A	0.2	6,038	0.2	6,414
Subtotal		2.9	\$202,526	2.9	\$212,246
Overtime			77,039		159,644
Turnover			(215,483)		-
Intra Dept - Cost Allocation to Other Prgms		(4.1)	(214,000)	(2.1)	(114,286)
<b>Total Salaries</b>		62.6	\$3,095,801	60.6	\$3,476,965
Benefits					
Retirement			555,451		689,007
Medical			638,789		721,704
FICA			230,937		253,774
Retiree Health			103,762		130,743
Other			100,000		30,000
Payroll Accrual			15,220		25,559
<b>Total Salaries and Benefits</b>		62.6	\$4,739,960	60.6	\$5,327,752

#### Department of Labor and Training Injured Workers Services

		FY 2007		FY 2008		
	<u>Grade</u>	FTE	Cost	FTE	Cost	
Cost Per FTE Position			75,718		87,917	
Statewide Benefit Assessment			114,714		129,376	
Payroll Costs		62.6	\$4,854,674	60.6	\$5,457,128	
Purchased Services						
Medical Services			1,796,025		1,811,485	
Design and Engineering Services			21,736		17,970	
Training and Educational Services			87,953		80,458	
Management and Consultant Services			748,816		516,024	
Clerical and Temporary Services			4,611		4,656	
Total			\$2,659,141		\$2,430,593	
<b>Total Personnel</b>		62.6	\$7,513,815	60.6	\$7,887,721	
Distribution by Source of Funds						
Restricted Receipts		62.6	7,513,815	60.6	7,887,721	
<b>Total: All Funds</b>		62.6	\$7,513,815	60.6	\$7,887,721	

### Department of Labor and Training Labor Relations Board

		FY 2007		FY 2008	
	<u>Grade</u>	FTE	Cost	FTE	Cost
Classified					
Labor Board Case Agent	0128A	1.0	47,263	1.0	50,421
Principal Clerk Stenographer	0313 A	1.0	35,061	1.0	36,933
Subtotal		2.0	\$82,324	2.0	\$87,354
Unclassified					
Administrator Labor Relations Bd, Acting	0833A	1.0	73,530	1.0	79,425
Chairperson Labor Relations Board Member	0953F	-	12,950	-	12,950
Labor Relations Board Member	0952F	-	75,418	-	75,418
Subtotal		1.0	\$161,898	1.0	\$167,793
Turnover			(18,933)		-
Cost Allocation From Other Programs		0.3	15,629	0.3	16,380
<b>Total Salaries</b>		3.3	\$240,918	3.3	\$271,527
Benefits					
Retirement			44,329		56,396
Medical			32,673		37,522
FICA			18,430		20,772
Retiree Health			7,466		9,857
Payroll Accrual			1,215		2,092
<b>Total Salaries and Benefits</b>		3.3	\$345,031	3.3	\$398,166
Cost Per FTE Position			104,555		120,656
Statewide Benefit Assessment			9,155		10,590
Payroll Costs		3.3	\$354,186	3.3	\$408,756
Purchased Services					
Training and Educational Services			390		390
Legal Services			35,365		35,365
Clerical and Temporary Services			4,000		4,000
Total			\$39,755		\$39,755

### Department of Labor and Training Labor Relations Board

		FY 2007		F	Y 2008
	<u>Grade</u>	FTE	Cost	FTE	Cost
<b>Total Personnel</b>		3.3	\$393,941	3.3	\$448,511
<b>Distribution by Source of Funds</b> General Revenue		3.3	393,941	3.3	448,511
Total: All Funds		3.3	\$393,941	3.3	\$448,511

# Department of Revenue Agency Summary

	F	Y 2007	FY 2008		
	FTE	Cost	FTE	Cost	
Distribution by Category					
Classified	411.5	19,436,307	420.5	20,886,639	
Unclassified	61.5	3,324,303	61.5	3,503,346	
Overtime		572,707		343,460	
Turnover		(555,298)		(242,953)	
<b>Total Salaries</b>	473.0	\$22,778,019	482.0	\$24,490,492	
Benefits					
Retirement		4,123,588		5,019,301	
Medical		4,359,015		5,308,374	
FICA		1,712,883		1,846,262	
Retiree Health		716,667		894,413	
Contract Stipends		6,000		6,000	
Holiday Pay		5,588		5,588	
Payroll Accrual		116,805		132,853	
<b>Total Salaries and Benefits</b>	473.0	\$33,818,565	482.0	\$37,703,283	
Cost Per FTE Position		71,498		78,223	
Temporary and Seasonal		278,803		270,079	
Statewide Benefit Assessment		843,555		939,993	
Payroll Costs	473.0	\$34,940,923	482.0	\$38,913,355	
Purchased Services					
Buildings and Grounds Maintenance		29,510		29,510	
Legal Services		50,000		50,000	
Management and Consultant Services		398,595		299,500	
Clerical and Temporary Services		88,230		89,332	
Contract Services		311,009		319,923	
Total		\$877,344		\$788,265	
<b>Total Personnel</b>	473.0	\$35,818,267	482.0	\$39,701,620	

# Department of Revenue Agency Summary

	F	Y 2007	FY 2008		
	FTE	Cost	FTE	Cost	
Distribution by Source of Funds					
General Revenue	379.9	28,346,168	388.9	31,834,151	
Federal Funds	15.0	1,177,492	15.0	1,136,486	
Restricted Receipts	10.0	713,088	10.0	767,756	
Other Funds	68.1	5,581,519	68.1	5,963,227	
Total: All Funds	473.0	\$35,818,267	482.0	\$39,701,620	

#### Department of Revenue Director of Revenue

		FY 2007		FY 2008		
	<b>Grade</b>	FTE	Cost	FTE	Cost	-
Classified						
Associate Director, Financial Management	0144A	-	-	1.0	118,968	(4)
Sr. Legal Counsel	0134A	1.0	77,410 (1)	1.0	79,732	
Legal Counsel	0132A	1.0	53,863 (1)	1.0	55,478	
Subtotal		2.0	\$131,273	3.0	\$254,178	
Unclassified						
Director of Revenue	0141A	1.0	110,321 (2)	1.0	113,631	
Confidential Secretary	0833 A	1.0	42,735 (2)	1.0	44,017	
Sr. Legal Counsel	0832 A	1.0	63,116 <sup>(3)</sup>	1.0	65,009	
Subtotal		3.0	\$216,172	3.0	\$222,657	
Turnover			(113,346)		-	
<b>Total Salaries</b>		5.0	\$234,099	6.0	\$476,835	
Benefits						
Retirement			43,074		99,038	
Medical			31,702		72,451	
FICA			17,518		34,630	
Retiree Health			7,255		17,310	
Payroll Accrual			1,242		2,638	
<b>Total Salaries and Benefits</b>		5.0	\$334,890	6.0	\$702,902	
Cost Per FTE Position			66,978		117,150	
Statewide Benefit Assessment			8,896		18,598	
Payroll Costs		5.0	\$343,786	6.0	\$721,500	
<b>Total Personnel</b>		5.0	\$343,786	6.0	\$721,500	
<b>Distribution by Source of Funds</b> General Revenue		5.0	343,786	6.0	721,500	
<b>Total: All Funds</b>		5.0	\$343,786	6.0	\$721,500	

### Department of Revenue Office of Revenue Analysis

		FY 2007		FY 2008		
	<u>Grade</u>	FTE	Cost	FTE	Cost	
Classified						
Chief, Revenue Analysis	0140A	1.0	82,539 <sup>(6)</sup>	1.0	85,015	
Sr. Tax Policy Analyst	0134A	1.0	66,039 <sup>(7)</sup>	1.0	68,020	
Tax Policy Analyst	0128A	2.0	96,150 <sup>(8)</sup>	2.0	99,034	
Assistant Administrative Officer	0121A	1.0	39,640 <sup>(7)</sup>	1.0	40,829	
Subtotal		5.0	\$284,368	5.0	\$292,898	
Turnover			(179,034)		(8,253)	
<b>Total Salaries</b>		5.0	\$105,334	5.0	\$284,645	
Benefits						
Retirement			19,381		59,122	
Medical			18,294		61,421	
FICA			8,058		21,776	
Retiree Health			3,264		10,334	
Payroll Accrual			559		1,604	
<b>Total Salaries and Benefits</b>		5.0	\$154,890	5.0	\$438,902	
Cost Per FTE Position			30,978		87,780	
Statewide Benefit Assessment			4,002		11,101	
Payroll Costs		5.0	\$158,892	5.0	\$450,003	
<b>Total Personnel</b>		5.0	\$158,892	5.0	\$450,003	
<b>Distribution by Source of Funds</b> General Revenue		5.0	158,892	5.0	450,003	
<b>Total: All Funds</b>		5.0	\$158,892	5.0	\$450,003	

### Department of Revenue Lottery Division

		FY 2007			FY 2008		
	Grade	FTE	Cost	I	TE	Cost	-
Unclassified							
Lottery Director	0816JF	1.0	116,305		1.0	122,143	
Finance Administration Manager	0839JA	1.0	84,897		1.0	89,349	
Legal Counsel	0835JA	1.0	80,929		1.0	83,357	
Administrative Manager	0834JA	1.0	81,691		1.0	84,142	
Manager Marketing Agent Licenses & Repr.	0834JA	1.0	74,588		1.0	76,825	
Controller	0834JA	1.0	78,140		1.0	80,483	
Senior Programmer	0833JA	1.0	73,491		1.0	77,594	
Internal Auditor	0833JA	1.0	66,593		1.0	70,541	
Video Lottery Auditor	0829JA	1.0	51,952	(5)	1.0	53,511	(5)
Information Tech Security Mgr.	0829JA	1.0	53,914		1.0	57,598	
Accounting Manager	0829JA	1.0	60,058		1.0	63,618	
Production Manager	0828JA	1.0	67,843		1.0	69,878	
Video Lottery Supervisor	0827JA	1.0	57,127		1.0	59,918	
Instant Ticket Development Supvs.	0827JA	1.0	59,848		1.0	61,642	
Keno Specialist	0827JA	1.0	56,567		1.0	58,841	
Pull Tab/Keno Coordinator	0827JA	1.0	54,407		1.0	57,008	
Security Manager	0827JA	2.0	114,254		2.0	117,682	
Validations/ICS Supervisor	0827JA	1.0	65,236		1.0	67,247	
Video Lottery System Manager	0827JA	1.0	48,104	(5)	1.0	49,547	(5)
Asst Mgr Mrkt Agt License & Repr.	0826JA	1.0	54,916		1.0	59,234	
Project Coordinator	0826JA	1.0	50,171		1.0	56,438	
Computer Programmer	0825JA	1.0	52,746		1.0	54,327	
Assistant Controller	0824JA	2.0	105,163		2.0	109,835	
Asst Production Mgr	0824JA	1.0	48,314		1.0	52,119	
Ticket Accounting Supervisor	0824JA	1.0	57,831		1.0	59,565	
Executive Secretary	0822JA	1.0	52,397		1.0	53,969	
Field Representative	0822JA	10.0	468,318	1	10.0	489,224	
Maintenance Person	0822JA	1.0	51,282		1.0	52,820	
Production Clerk	0822JA	1.0	52,397		1.0	53,969	
Rep-Public Relations	0822JA	1.0	39,364		1.0	41,844	
Supervisor Public Aff & Drawings	0822JA	1.0	39,755		1.0	42,240	
Supervisor Personnel	0821JA	1.0	45,109		1.0	46,462	
Licensing Clerk	0820JA	1.0	49,533		1.0	51,018	
Ticket Accounting	0820JA	1.0	45,505		1.0	46,766	
Assistant Field Representative	0818JA	1.0	35,225		1.0	37,164	
Assistant Production Worker	0818JA	2.0	72,505		2.0	76,821	
Secretary	0818JA	3.0	112,851		3.0	117,658	

### Department of Revenue Lottery Division

		FY 2007		FY 2008	
	Grade	FTE	Cost	FTE	Cost
Receptionist	0817JA	1.0	35,183	1.0	37,124
Validations Officer	0817JA	1.0	41,036	1.0	42,266
Supervisor of Asst Marketing	0802JH	0.8	15,188	0.8	15,871
Assistant Marketing Clerk	0801JH	2.2	34,922	2.2	36,383
Jr. Maintenance Technician	0801JH	1.0	25,977	1.0	27,077
Janitor	0801JH	0.5	6,026	0.5	6,296
Funding for Position Upgrades			36,613		75,422
Subtotal		57.5	\$2,974,271	57.5	\$3,142,836
Overtime			94,036		96,857
Turnover			(50,028)		(31,428)
<b>Total Salaries</b>		57.5	3,018,279	57.5	3,208,265
Benefits					
Retirement			555,365		630,728
Medical			536,741		618,470
FICA			229,752		244,159
Retiree Health			89,486		110,241
Payroll Accrual			15,312		17,112
<b>Total Salaries and Benefits</b>		57.5	\$4,444,935	57.5	\$4,828,975
Cost Per FTE Position			77,303		83,982
Statewide Benefit Assessment			109,729		118,432
<b>Total Personnel</b>		57.5	\$4,554,664	57.5	\$4,947,407
Purchased Services					
Legal Services			50,000		50,000
Management and Consultant Services			120,000		120,000
Clerical and Temporary Services			36,730		37,832
Total			\$206,730		\$207,832
<b>Total Personnel</b>		57.5	\$4,761,394	57.5	\$5,155,239

### Department of Revenue Lottery Division

	_	FY 2007		FY 2008		
	Grade	FTE	Cost	FTE	Cost	
<b>Distribution by Source of Funds</b> Other Funds		57.5	\$4,761,394	57.5	\$5,155,239	
Total: All Funds		57.5	\$4,761,394	57.5	\$5,155,239	

## Department of Revenue Office of Property Valuation

		FY 2007		F	Y 2008	
	<u>Grade</u>	FTE	Cost	FTE	Cost	-
Classified						
Chief Budget Analyst	0141A	-	-	1.0	107,400	(9)
Supervisor, Local Government Assistance	0833 A	1.0	75,167	1.0	77,368	
State Aid & Financial Specialist	0832 A	2.0	148,071	2.0	153,417	
Senior Appraiser, Real & Personal Property	0825 A	3.0	140,024	3.0	145,232	
Data Control Clerk	0315 A	1.0	38,988	1.0	40,578	
Subtotal		7.0	\$402,250	8.0	\$523,995	
Turnover			-		(16,768)	
<b>Total Salaries</b>		7.0	\$402,250	8.0	\$507,227	
Benefits						
Retirement			75,049		105,350	
Medical			55,987		82,343	
FICA			30,769		38,443	
Retiree Health			15,344		18,414	
Payroll Accrual			2,148		2,859	
<b>Total Salaries and Benefits</b>		7.0	\$581,547	8.0	\$754,636	
Cost Per FTE Position			83,078		94,330	
Statewide Benefit Assessment			15,330		19,783	
Payroll Costs		7.0	\$596,877	8.0	\$774,419	
Purchased Services						
Management and Consultant Services Total			30,000 <sup>(1</sup> <b>\$30,000</b>	10)	50,000 <b>\$50,000</b>	(10)
<b>Total Personnel</b>		7.0	\$626,877	8.0	\$824,419	

## Department of Revenue Office of Property Valuation

		FY 2007		F	Y 2008
	<u>Grade</u>	FTE	Cost	FTE	Cost
Distribution by Source of Funds					
General Revenue		7.0	626,877	8.0	824,419
<b>Total: All Funds</b>		7.0	\$626,877	8.0	\$824,419

### Department of Revenue Taxation

		FY 2007		FY	Y 2008
	<u>Grade</u>	FTE	Cost	FTE	Cost
Executive Director/Tax Administrator	0150A	1.0	120,252	1.0	126,237
Associate Director, Revenue Services	0144A	1.0	119,506	1.0	123,059
Chief of Examinations	0142A	1.0	109,458	1.0	112,720
Chief, Tax Processing Section	0140A	1.0	99,047	1.0	102,018
Chief, Compliance and Collection	0140A	1.0	99,858	1.0	102,833
Chief, Estate and Gift Taxes	0138A	1.0	91,727	1.0	94,462
Chief Revenue Agent	0138A	8.0	715,320	8.0	750,161
Managing Revenue Officer	0134A	1.0	75,520	1.0	81,943
Programming Services Officer	0131A	1.0	69,538	1.0	71,571
Supervising Revenue Officer	0831A	3.0	209,759	3.0	219,532
Principal Revenue Agent	0831A	13.0	875,057	13.0	912,209
Chf of Adm Services	0130A	1.0	67,961	1.0	69,992
Chief Implementation Aide	0128A	1.0	42,637	1.0	54,447
Senior Revenue Agent	0328A	46.0	2,696,163	46.0	2,811,125
Revenue Analyst	0328A	1.0	61,853	1.0	63,680
Assistant Supervisor, Computer Operations	0827A	1.0	59,636	1.0	62,556
Principal Revenue Officer	0827A	1.0	61,339	1.0	63,153
Revenue Agent II	0326A	11.0	489,456	11.0	521,880
Revenue Off- Spec Investigations	0324A	17.0	801,079	17.0	837,148
Senior Revenue Officer	0824A	1.0	53,855	1.0	55,461
Revenue Agent I	0324A	7.0	299,118	7.0	320,088
Taxpayer Service Specialist	0323A	7.0	322,892	7.0	335,962
Auditor	0B22A	2.0	108,256	2.0	111,463
Revenue Officer II	0322A	6.0	193,218	6.0	254,166
Data Entry Unit Supervisor	0B21A	1.0	51,280	1.0	52,796
Supervising Preaudit Clerk	0321A	1.0	47,682	1.0	49,111
Revenue Officer	0321A	7.0	310,856	7.0	316,126
Tax Examiner (DOA)	0321A	8.0	359,721	8.0	371,361
DET Business Officer	0321A	1.0	46,324	1.0	47,697
Tax Investigator	0320A	2.0	81,611	2.0	87,998
Revenue Officer I	0320A	8.0	276,057	8.0	292,564
Taxpayer Assistance Representative	0318A	5.0	217,069	5.0	223,795
Tax Aide II	0318A	11.0	422,460	11.0	440,399
Tax Aide I	0316A	18.0	656,863	18.0	688,229
Information Aide	0316A	1.0	38,866	1.0	40,847
Storekeeper	0315 A	1.0	40,969	1.0	42,174
Data Control Clerk	0315 A	9.0	342,610	9.0	359,825
Customer Service Specialist I	0315A	1.0	38,486	1.0	40,400

		FY 2007		FY 2008		
	<b>Grade</b>	FTE	Cost	FTE	Cost	
Senior Reconciliation Clerk	0314 A	1.0	35,511	1.0	36,932	
Scheduling & Recording Clerk	0312 A	3.0	105,338	3.0	108,994	
Data Entry Operator	0310 A	4.0	120,734	4.0	125,686	
Senior Clerk-Typist	0309 A	4.0	131,282	4.0	136,124	
Clerk-Typist	0307 A	1.0	28,403	1.0	29,254	
Subtotal		221.0	\$11,194,627	221.0	\$11,748,178	
Unclassified						
Director	0845A	1.0	133,860	1.0	137,853	
			,		,	
Overtime			228,685		-	
Turnover			(131,431)		(101,822)	
<b>Total Salaries</b>		222.0	\$11,425,741	222.0	\$11,784,209	
Benefits						
Retirement			2,060,269		2,447,583	
Medical			2,046,003		2,400,698	
FICA			865,772		895,546	
Retiree Health			346,991		427,797	
Other			8,775		2,504	
Payroll Accrual			59,415		66,391	
<b>Total Salaries and Benefits</b>		222.0	\$16,812,966	222.0	\$18,024,728	
Cost Per FTE Position			75,734		81,192	
Temporary and Seasonal			249,600 (11)		240,000 (11)	
Statewide Benefit Assessment			425,482		459,580	
Payroll Costs		222.0	\$17,488,048	222.0	\$18,724,308	
Purchased Services						
Management/Audit Services			129,500 (12)	)	129,500 (12)	
Other Contract Services			15,500		15,500	
Total			\$145,000		\$145,000	

### Department of Revenue Taxation

		FY 2007		F	FY 2008
	<b>Grade</b>	FTE	Cost	FTE	Cost
<b>Total Personnel</b>		222.0	\$17,633,048	222.0	\$18,869,308
Distribution by Source of Funds					
General Revenue		187.0	15,081,137	187.0	16,196,769
Federal Funds		14.4	1,018,698	14.4	1,096,795
Restricted Receipts		10.0	713,088	10.0	767,756
Other Funds		10.6	820,125	10.6	807,988
Total: All Funds		222.0	\$17,633,048	222.0	\$18,869,308

### Department of Revenue Registry of Motor Vehicles

		FY 2007		FY 2008		
	Grade	FTE	Cost	FTE	Cost	
Classified						
Assoc. Dir. Revenue Serv (MV)	0144A	1.0	115,220	1.0	119,262	
Asst. Mtr Vehicle Admin Cust Ser	0140A	1.0	94,961	1.0	98,612	
Asst. Mtr Vehicle Admin Safety & Reg	0140A	1.0	101,452	1.0	104,434	
Chief, Enforcement and Inspection RMV	0137A	1.0	80,735	1.0	83,157	
Chief, MV Safety & Emissions Control	0135A	2.0	163,970	2.0	168,890	
Chief, MV Operator Control	0135A	1.0	71,737	1.0	73,889	
Coord Motor Carrier School Bus	0133A	1.0	67,833	1.0	74,747	
Chief, MV Title Cert	3328A	1.0	60,917	1.0	62,733	
Chief, MV Fleet Registration Program	0128A	1.0	62,962	1.0	64,840	
Supv Computer Oper	0128A	1.0	62,085	1.0	63,908	
Chief Implementation Aide	0128A	4.0	230,278	4.0	243,636	
Chief, Division of Safety Responsibility	0127A	1.0	59,470	1.0	64,261	
Sr Community Development Train Spec	0326A	1.0	58,726	1.0	60,454	
Supervisor, MV Customer Service	3324A	2.0	104,210	2.0	107,815	
MV Appeals Officer	0324A	4.0	205,231	11.0	569,370 <sup>(13)</sup>	
Driver Improvement Specialist	0023A	1.0	49,405	1.0	50,887	
Supervisor of Branch Office Services	3322A	11.0	490,781	11.0	511,626	
License Investigator	0322A	2.0	97,951	2.0	100,864	
Implementation Aide	0122A	1.0	37,452	1.0	39,588	
Senior Auto & Emissions Control Insp.	0321A	2.0	94,688	2.0	98,830	
Motor Vehicle Investigator	0320A	6.0	273,191	6.0	281,363	
Interpreter Interviewer (Spanish)	0319A	1.0	44,069	1.0	45,474	
Senior Teller	0318A	2.0	87,888	2.0	90,501	
Automotive Service Specialist	0318A	4.0	157,744	4.0	164,354	
Customer Service Representative II	0318A	38.5	1,567,151	38.5	1,622,021	
Executive Assistant	0318A	3.0	126,072	3.0	131,452	
Auto & Emis Cntrl Inspectors	0317A	6.0	239,826	6.0	247,989	
Motor Vehicle Operator Examination	0316A	10.0	362,548	10.0	377,317	
Interpreter Interviewer (Spanish)	0316A	2.0	71,037	2.0	73,918	
Customer Service Representative I	0315 A	29.5	1,011,779	29.5	1,057,827	
Teller	0315 A	3.0	119,058	3.0	123,311	
Data Control Clerk	0315A	2.0	75,834	2.0	79,518	
Assistant Supervising Data Entry Operator	0314 A	1.0	39,116	1.0	40,289	
Principal Clerk Stenographer	0313 A	2.0	67,374	2.0	69,381	
Principal Clerk Typist	0312 A	2.0	74,353	2.0	76,864	
Principal Clerk	0312 A	3.0	98,113	3.0	101,540	
Sr. Word Processing Typist	0312A	1.5	67,078	1.5	69,829	
Data Entry Operator	0310 A	2.0	62,696	2.0	64,574	

### Department of Revenue Registry of Motor Vehicles

		F	FY 2007		Y 2008
	<b>Grade</b>	FTE	Cost	FTE	Cost
Senior Clerk-Typist	0309 A	7.0	219,268	7.0	226,633
Stores Clerk	0309 A	1.0	35,203	1.0	36,259
Senior Clerk	0308 A	1.0	30,257	1.0	31,164
Clerk Typist	0307 A	8.0	254,247	8.0	263,291
Automobile Driver	0307 A	1.0	29,823	1.0	30,718
Subtotal		176.5	\$7,423,789	183.5	\$8,067,390
Overtime			249,986		246,603
Turnover			(81,459)		(84,682)
<b>Total Salaries</b>		176.5	7,592,316	183.5	8,229,311
Benefits					
Retirement			1,370,450		1,677,480
Medical			1,670,288		2,072,991
FICA			561,014		611,708
Retiree Health			227,548		289,809
Other			18,004		18,004
Contract Stipends			6,000 (14)		6,000 (14)
Holiday Pay			5,588		5,588
Payroll Accrual			38,129		42,249
<b>Total Salaries and Benefits</b>		176.5	\$11,489,337	183.5	\$12,953,140
Cost Per FTE Position			65,095		70,589
Temporary and Seasonal			29,203		30,079
Statewide Benefit Assessment			280,116		312,499
Payroll Costs		176.5	11,798,656	183.5	13,295,718

### Department of Revenue Registry of Motor Vehicles

		F	Y 2007	FY 2008		
	<b>Grade</b>	FTE Cost		FTE	Cost	
Purchased Services						
Buildings and Grounds Maintenance			29,510 <sup>(15)</sup>		29,510 <sup>(15)</sup>	
Other Contract Services			295,509 <sup>(16</sup>		304,423 (16	
Management/Audit Services			119,095 <sup>(17)</sup>		-	
Clerical and Temporary Services			51,500 (18)	51,500 <sup>(18)</sup>		
Total			\$495,614		\$385,433	
<b>Total Personnel</b>		176.5	\$12,294,270	183.5	\$13,681,151	
Distribution by Source of Funds						
General Revenue		175.9	12,135,476	182.9	13,641,460	
Federal Funds		0.6	158,794	0.6	39,691	
Total: All Funds		176.5	\$12,294,270	183.5	\$13,681,151	

## Legislature Agency Summary

	FY 2007		FY 2008		
	FTE	Cost	FTE	Cost	
Distribution by Category					
Unclassified	294.0	18,347,179	298.2	19,207,697	
Turnover		(133,171)		(255,172)	
<b>Total Salaries</b>	294.0	\$18,214,008	298.2	\$18,952,525	
Benefits					
Retirement		2,986,116		3,530,475	
Medical		4,083,883		4,747,366	
FICA		1,380,195		1,443,110	
Retiree Health		512,256		626,570	
Payroll Accrual		90,265		96,104	
<b>Total Salaries and Benefits</b>	294.0	\$27,266,723	298.2	\$29,396,150	
Cost Per FTE Position		92,744		98,579	
Statewide Benefit Assessment		702,336		739,148	
Payroll Costs	294.0	\$27,969,059	298.2	\$30,135,298	
Purchased Services					
Design and Engineering Services		86,004		86,004	
Training and Educational Services		20,000		20,000	
Legal Services		294,000		294,000	
Management and Consultant Services		373,200		228,200	
Clerical and Temporary Services		35,000		35,000	
Total		\$808,204		\$663,204	
<b>Total Personnel</b>	294.0	\$28,777,263	298.2	\$30,798,502	
Distribution by Source of Funds					
General Revenue	294.0	27,535,102	298.2	29,445,064	
Restricted Receipts	-	1,242,161	-	1,353,438	
<b>Total: All Funds</b>	294.0	\$28,777,263	298.2	\$30,798,502	

# Legislature General Assembly

	FY 2007		FY 2008		
	FTE	Cost	FTE	Cost	
Unclassified					
Speaker of the House					
President of the Senate					
Representatives					
Senators					
House Clerks, Pages & Doorkeepers					
Senate Clerks, Fellows & Doorkeepers					
Summer Legislative Interns					
<b>Total Salaries</b>	-	\$1,874,636	-	\$1,928,370	
Benefits					
Retirement		150		150	
Medical		1,204,092		1,415,775	
FICA		143,410		147,520	
Payroll Accrual		8,357		8,604	
<b>Total Salaries and Benefits</b>	-	\$3,230,645	-	\$3,500,419	
Statewide Benefit Assessment		71,236		75,206	
Payroll Costs	-	\$3,301,881	-	\$3,575,625	
Purchased Services					
Design and Engineering Services		3,500		3,500	
Legal Services		285,000		285,000	
Management and Consultant Services		255,000		110,000	
Clerical and Temporary Services		35,000		35,000	
Total		\$578,500		\$433,500	
<b>Total Personnel</b>	-	\$3,880,381	-	\$4,009,125	
Distribution by Source of Funds					
General Revenue	-	3,880,381	-	4,009,125	
<b>Total: All Funds</b>	-	\$3,880,381	-	\$4,009,125	

# Legislature Fiscal Advisory Staff to House Finance Committee

	F	Y 2007	F	Y 2008
	FTE	Cost	FTE	Cost
Unclassified				
House Fiscal Advisor	1.0	147,978	1.0	152,418
Principal Legislative Budget Analyst	1.0	110,692	1.0	114,012
Deputy Fiscal Advisor	1.0	106,314	1.0	109,503
Sr. Analyst	1.0	65,591	1.0	67,559
Senior Analyst II	2.0	148,660	2.0	153,120
Legislative Budget Analyst	2.0	101,546	2.0	104,592
Legal Counsel	1.0	74,885	1.0	77,132
Fiscal Analyst III	1.0	56,584	1.0	58,282
Analyst II	2.0	108,688	2.0	111,949
Administrative Assistant	1.0	46,938	1.0	48,346
Other	-	19,337	-	56,387
Subtotal	13.0	\$987,213	13.0	\$1,053,300
Turnover		(9,658)		(26,481)
<b>Total Salaries</b>	13.0	\$977,555	13.0	\$1,026,819
Benefits				
Retirement		179,870		213,270
Medical		115,782		131,158
FICA		74,783		78,552
Retiree Health		31,644		38,626
Payroll Accrual		4,929		5,275
<b>Total Salaries and Benefits</b>	13.0	\$1,384,563	13.0	\$1,493,700
Cost Per FTE Position		106,505		114,900
Statewide Benefit Assessment		38,125		40,046
Payroll Costs	13.0	\$1,422,688	13.0	\$1,533,746
<b>Purchased Services</b> Management and Consultant Services		10,200		10,200
Total		\$10,200		\$10,200

# Legislature Fiscal Advisory Staff to House Finance Committee

	FY 2007		FY 2008	
	FTE	Cost	FTE	Cost
Total Personnel	13.0	\$1,432,888	13.0	\$1,543,946
<b>Distribution by Source of Funds</b> General Revenue	13.0	1,432,888	13.0	1,543,946
Total: All Funds	13.0	\$1,432,888	13.0	\$1,543,946

## Legislature Legislative Council

	F	FY 2007		FY 2008		
	FTE	Cost	FTE	Cost		
Unclassified						
Director	1.0	102,189	1.0	105,254		
Assistant Director	1.0	101,096	1.0	104,129		
Deputy Director	1.0	60,390	1.0	62,201		
Legal Counsel	15.4	863,875	16.6	971,249		
Administrative Coordinator	1.0	79,919	1.0	82,316		
Secretary	4.6	236,207	4.6	243,293		
Researcher	3.0	109,758	3.0	113,051		
Proofreader	4.0	103,693	4.0	106,804		
Legislative Aide	7.0	280,198	7.0	288,604		
Clerical	13.2	526,876	13.2	542,682		
Other	-	49,232	-	55,562		
Subtotal	51.2	\$2,513,433	52.4	\$2,675,145		
Turnover		(24,591)		(29,365)		
<b>Total Salaries</b>	51.2	\$2,488,842	52.4	\$2,645,780		
Benefits						
Retirement		457,947		549,529		
Medical		612,874		731,458		
FICA		190,396		202,402		
Retiree Health		81,627		100,548		
Payroll Accrual		12,549		13,591		
<b>Total Salaries and Benefits</b>	51.2	\$3,844,235	52.4	\$4,243,308		
Cost Per FTE Position		75,083		80,979		
Statewide Benefit Assessment		97,065		103,185		
Payroll Costs	51.2	\$3,941,300	52.4	\$4,346,493		
Purchased Services						
Legal Services		9,000		9,000		
Total		\$9,000		\$9,000		
<b>Total Personnel</b>	51.2	\$3,950,300	52.4	\$4,355,493		

## Legislature Legislative Council

	FY	FY 2007		Y 2008
	<u>FTE</u>	Cost	<u>FTE</u>	Cost
<b>Distribution by Source of Funds</b> General Revenue	51.2	3,950,300	52.4	4,355,493
Total: All Funds	51.2	\$3,950,300	52.4	\$4,355,493

	FY 2007		FY 2008		
	FTE	Cost	FTE	Cost	
Unclassified					
Chief Legal Counsel	1.0	146,052	1.0	150,433	
Chief of Staff - Senate	1.0	140,927	1.0	145,155	
Senate Fiscal Advisor	1.0	131,897	1.0	135,475	
Legal Counsel	1.0	127,475	1.0	131,299	
Economist	1.0	125,890	1.0	129,667	
Chief of Staff - House	1.0	125,040	1.0	128,791	
Chief Legal Counsel	1.0	122,458	1.0	126,132	
Legal Counsel to the President	1.0	119,899	1.0	123,496	
Deputy Assistant to Speaker	1.0	113,470	1.0	116,874	
Director/JCLS	1.0	111,823	1.0	115,030	
Chief Policy Advisor	1.0	105,579	1.0	108,747	
Deputy Chief of Staff	1.0	101,349	1.0	104,389	
Sr. Policy Advisor	1.0	81,991	1.0	84,451	
Parliamentarian	1.2	97,960	1.2	100,898	
Supervisor, Legis. Press	1.0	70,669	1.0	72,789	
Supervisor of Operations	1.0	61,728	1.0	63,579	
Special Assistant	1.0	59,582	1.0	61,220	
Senate Policy Analyst	1.0	55,702	1.0	57,373	
Supervisor - Veterans' Affairs	1.0	49,095	1.0	50,568	
Sr. Press Operator	1.0	46,733	1.0	48,135	
Secretary	30.9	1,300,289	30.9	1,339,230	
Sec./SrDptyLdr	1.0	47,328	1.0	48,748	
Publicist	3.6	175,036	3.6	180,287	
Research Assistant	1.0	42,454	1.0	43,728	
Staff Assistant	1.0	30,636	1.0	31,555	
Senate Services	1.0	39,378	1.0	40,559	
Press Operator	3.0	118,082	3.0	121,625	
Press Foreman	1.0	50,635	1.0	52,154	
Policy Analyst	5.6	261,754	5.6	269,606	
Policy Aide	1.0	46,790	1.0	48,194	
Legislative Coordinator	1.0	59,413	1.0	61,196	
Legislative Asst.	6.4	263,582	6.4	272,675	
Legislative Aide	21.0	751,961	23.0	853,792	
Legis. Personnel Admin.	1.0	87,610	1.0	90,238	
Legis. Asst Minority Affairs	1.0	47,364	1.0	48,785	
Legal Counsel	10.0	508,526	10.0	523,505	
Legal Coordinator	1.0	47,403	1.0	48,825	
Legis. Project Coordinator	0.6	32,135	0.6	33,099	

FTECostFTECostHouse Rec. Clerk $0.6$ $34,607$ $0.6$ $35,645$ House Finance Policy Asst. $1.0$ $46,790$ $1.0$ $48,194$ House Clerk $0.8$ $63,846$ $0.8$ $65,761$ Health Policy Advisor $0.8$ $89,760$ $0.8$ $92,453$ Fiscal Analyst $3.0$ $165,046$ $3.0$ $169,997$ Deputy Policy Adv. $1.0$ $67,400$ $1.0$ $69,422$ Director of Inter-governmental Affairs $1.0$ $80,128$ $1.0$ $82,532$ Director of Constituent Services $2.0$ $140,294$ $2.0$ $144,503$ Director of Communications $3.0$ $199,012$ $3.0$ $204,983$ Director of Sen. Admin. $1.0$ $70,854$ $1.0$ $72,979$ Constituent Liaison $1.6$ $65,817$ $1.6$ $67,791$ Constituent Serv. $1.0$ $42,171$ $1.0$ $43,436$ Comp. Operator $1.0$ $52,983$ $1.0$ $54,572$ Clk/Hse Judic. $0.6$ $13,551$ $0.6$ $13,958$ Clerk - Hs Labor $0.6$ $27,848$ $0.6$ $28,684$ Clerk/Senate Educ. $0.6$ $27,7848$ $0.6$ $27,848$
House Rec. Clerk0.634,6070.635,645House Finance Policy Asst.1.046,7901.048,194House Clerk0.863,8460.865,761Health Policy Advisor0.889,7600.892,453Fiscal Analyst3.0165,0463.0169,997Deputy Policy Adv.1.067,4001.069,422Director of Inter-governmental Affairs1.080,1281.082,532Director of Constituent Services2.0140,2942.0144,503Director of Communications3.0199,0123.0204,983Director of Sen. Admin.1.070,8541.072,979Constituent Liaison1.665,8171.667,791Constituent Serv.1.042,1711.043,436Comp. Operator1.052,9831.054,572Clk/Hse Judic.0.613,5510.613,958Clk/AcctClaim1.047,5091.048,935Clerk - Hs Labor0.627,8480.628,684Clerk/Senate Educ.0.625,7500.627,849
House Clerk0.863,8460.865,761Health Policy Advisor0.889,7600.892,453Fiscal Analyst3.0165,0463.0169,997Deputy Policy Adv.1.067,4001.069,422Director of Inter-governmental Affairs1.080,1281.082,532Director of Constituent Services2.0140,2942.0144,503Director of Communications3.0199,0123.0204,983Director of Sen. Admin.1.070,8541.072,979Constituent Liaison1.665,8171.667,791Constituent Serv.1.042,1711.043,436Comp. Operator1.052,9831.054,572Clk/Ase Judic.0.613,5510.613,958Clerk - Hs Labor0.627,8480.628,684Clerk/Senate Educ.0.625,7500.627,849
House Clerk0.863,8460.865,761Health Policy Advisor0.889,7600.892,453Fiscal Analyst3.0165,0463.0169,997Deputy Policy Adv.1.067,4001.069,422Director of Inter-governmental Affairs1.080,1281.082,532Director of Constituent Services2.0140,2942.0144,503Director of Communications3.0199,0123.0204,983Director of Sen. Admin.1.070,8541.072,979Constituent Liaison1.665,8171.667,791Constituent Serv.1.042,1711.043,436Comp. Operator1.052,9831.054,572Clk/Ase Judic.0.613,5510.613,958Clerk - Hs Labor0.627,8480.628,684Clerk/Senate Educ.0.625,7500.627,849
Fiscal Analyst3.0165,0463.0169,997Deputy Policy Adv.1.067,4001.069,422Director of Inter-governmental Affairs1.080,1281.082,532Director of Constituent Services2.0140,2942.0144,503Director of Communications3.0199,0123.0204,983Director2.0153,1652.0157,760Director of Sen. Admin.1.070,8541.072,979Constituent Liaison1.665,8171.667,791Constituent Serv.1.042,1711.043,436Comp. Operator1.052,9831.054,572Clk/Hse Judic.0.613,5510.613,958Clerk - Hs Labor0.627,8480.628,684Clerk/Senate Educ.0.625,7500.627,849
Deputy Policy Adv.1.0 $67,400$ 1.0 $69,422$ Director of Inter-governmental Affairs1.0 $80,128$ 1.0 $82,532$ Director of Constituent Services2.0 $140,294$ 2.0 $144,503$ Director of Communications3.0 $199,012$ 3.0 $204,983$ Director2.0 $153,165$ 2.0 $157,760$ Director of Sen. Admin.1.0 $70,854$ 1.0 $72,979$ Constituent Liaison1.6 $65,817$ 1.6 $67,791$ Constituent Serv.1.0 $42,171$ 1.0 $43,436$ Comp. Operator1.0 $52,983$ 1.0 $54,572$ Clk/Hse Judic.0.6 $13,551$ 0.6 $13,958$ Clerk - Hs Labor0.6 $27,848$ 0.6 $28,684$ Clerk/Senate Educ.0.6 $25,750$ $0.6$ $27,849$
Director of Inter-governmental Affairs1.080,1281.082,532Director of Constituent Services2.0140,2942.0144,503Director of Communications3.0199,0123.0204,983Director2.0153,1652.0157,760Director of Sen. Admin.1.070,8541.072,979Constituent Liaison1.665,8171.667,791Constituent Serv.1.042,1711.043,436Comp. Operator1.052,9831.054,572Clk/Hse Judic.0.613,5510.613,958Clerk - Hs Labor0.627,8480.628,684Clerk/Senate Educ.0.625,7500.627,849
Director of Constituent Services2.0140,2942.0144,503Director of Communications3.0199,0123.0204,983Director2.0153,1652.0157,760Director of Sen. Admin.1.070,8541.072,979Constituent Liaison1.665,8171.667,791Constituent Serv.1.042,1711.043,436Comp. Operator1.052,9831.054,572Clk/Hse Judic.0.613,5510.613,958Clerk - Hs Labor0.627,8480.628,684Clerk/Senate Educ.0.625,7500.627,849
Director of Communications3.0199,0123.0204,983Director2.0153,1652.0157,760Director of Sen. Admin.1.070,8541.072,979Constituent Liaison1.665,8171.667,791Constituent Serv.1.042,1711.043,436Comp. Operator1.052,9831.054,572Clk/Hse Judic.0.613,5510.613,958Clk/AcctClaim1.047,5091.048,935Clerk - Hs Labor0.627,8480.628,684Clerk/Senate Educ.0.625,7500.627,849
Director2.0153,1652.0157,760Director of Sen. Admin.1.070,8541.072,979Constituent Liaison1.665,8171.667,791Constituent Serv.1.042,1711.043,436Comp. Operator1.052,9831.054,572Clk/Hse Judic.0.613,5510.613,958Clk/AcctClaim1.047,5091.048,935Clerk - Hs Labor0.627,8480.628,684Clerk/Senate Educ.0.625,7500.627,849
Director of Sen. Admin.1.070,8541.072,979Constituent Liaison1.665,8171.667,791Constituent Serv.1.042,1711.043,436Comp. Operator1.052,9831.054,572Clk/Hse Judic.0.613,5510.613,958Clk/AcctClaim1.047,5091.048,935Clerk - Hs Labor0.627,8480.628,684Clerk/Senate Educ.0.625,7500.627,849
Constituent Liaison1.665,8171.667,791Constituent Serv.1.042,1711.043,436Comp. Operator1.052,9831.054,572Clk/Hse Judic.0.613,5510.613,958Clk/AcctClaim1.047,5091.048,935Clerk - Hs Labor0.627,8480.628,684Clerk/Senate Educ.0.625,7500.627,849
Constituent Serv.1.042,1711.043,436Comp. Operator1.052,9831.054,572Clk/Hse Judic.0.613,5510.613,958Clk/AcctClaim1.047,5091.048,935Clerk - Hs Labor0.627,8480.628,684Clerk/Senate Educ.0.625,7500.627,849
Comp. Operator1.052,9831.054,572Clk/Hse Judic.0.613,5510.613,958Clk/AcctClaim1.047,5091.048,935Clerk - Hs Labor0.627,8480.628,684Clerk/Senate Educ.0.625,7500.627,849
Clk/Hse Judic.0.613,5510.613,958Clk/AcctClaim1.047,5091.048,935Clerk - Hs Labor0.627,8480.628,684Clerk/Senate Educ.0.625,7500.627,849
Clk/AcctClaim1.047,5091.048,935Clerk - Hs Labor0.627,8480.628,684Clerk/Senate Educ.0.625,7500.627,849
Clerk - Hs Labor0.627,8480.628,684Clerk/Senate Educ.0.625,7500.627,849
Clerk/Senate Educ.         0.6         25,750         0.6         27,849
Challer 2.0 07.210 2.0 100.126
Clerk 2.0 97,210 2.0 100,126
Clerical 7.7 316,309 7.7 325,694
Chief of Staff2.0127,2112.0131,027
Budget Analyst1.094,7501.097,593
Asst. to Counsel1.057,4001.059,122
Asst. to Administrator         1.0         47,960         1.0         49,399
Asst. Legislative Coordinator         1.0         43,261         1.0         44,559
Assistant Director         1.0         63,387         1.0         65,157
Administrative Asst.         9.0         467,744         9.0         481,652
Admin-Comm.1.064,0351.065,832
Admin. Aide1.054,8771.056,524
General Manager1.084,4311.086,964
Television Engineer         1.0         64,210         1.0         66,136
Sr. Producer/Director1.056,9011.058,608
Producer/Director 1.0 50,990 1.0 52,520
Asst. Engineer1.042,0211.043,282
Camera Operator1.225,7601.226,533
TV Director         1.0         39,654         1.0         40,844
TV Technician2.6105,0442.6108,196
TV Technician I1.032,3871.033,358
TV Technician II3.0122,8933.0126,580

	FY 2007		FY 2008		
	FTE	Cost	FTE	Cost	
Director	1.0	112,224	1.0	115,591	
Principal Systems Analyst	1.0	75,733	1.0	78,005	
Secretary	1.0	42,023	1.0	43,283	
Internet Admin.	1.0	74,211	1.0	76,438	
Data/Program Specialist	1.0	58,036	1.0	59,777	
Data Analyst	3.0	143,728	3.0	148,040	
Computer Tech	2.0	105,765	2.0	108,938	
Other		198,546		229,431	
Subtotal	185.4	\$10,160,927	187.4	\$10,570,965	
Turnover		(98,922)		(199,326)	
Total Salaries	185.4	\$10,062,005	187.4	\$10,371,639	
Benefits					
Retirement		1,830,931		2,148,597	
Medical		1,785,749		2,047,752	
FICA		763,221		793,431	
Retiree Health		311,874		379,217	
Payroll Accrual		50,284		53,354	
<b>Total Salaries and Benefits</b>	185.4	\$14,804,064	187.4	\$15,793,990	
Cost Per FTE Position		79,849		84,280	
Statewide Benefit Assessment		389,093		404,494	
Payroll Costs	185.4	\$15,193,157	187.4	\$16,198,484	
Purchased Services					
Design and Engineering Services		72,000		72,000	
Management and Consultant Services		108,000		108,000	
Total		\$180,000		\$180,000	
Total Personnel	185.4	\$15,373,157	187.4	\$16,378,484	

	F	Y 2007	FY	FY 2008		
	FTE	Cost	<u>FTE</u>	Cost		
<b>Distribution by Source of Funds</b> General Revenue	185.4	15,373,157	187.4	16,378,484		
<b>Total: All Funds</b>	185.4	\$15,373,157	187.4	\$16,378,484		

### Legislature Office of the Auditor General

	F	Y 2007	FY 2008		
	FTE	Cost	FTE	Cost	
Unclassified					
Auditor General	1.0	177,691	1.0	183,022	
Assistant Auditor General	1.0	125,040	1.0	128,791	
Training Director/Municipal Training Liason	1.0	70,026	1.0	73,493	
Senior Audit Manager	3.0	268,818	3.0	276,882	
Information Systems Audit Manager	1.0	89,384	1.0	92,066	
Audit Manager	4.0	347,110	4.0	358,588	
Legal Counsel	0.6	48,138	0.6	49,582	
Supervising Auditor	3.0	207,520	3.0	215,979	
Supervising IT Auditor	1.0	68,656	1.0	70,716	
Principal Auditor	10.8	649,025	10.8	681,783	
Senior Auditor	2.0	99,972	2.0	105,218	
Auditor	10.0	379,511	11.0	452,575	
IT Auditor	1.0	37,275	1.0	38,393	
Data Systems Coordinator	1.0	53,717	1.0	55,329	
Assistant Data Systems Coordinator	1.0	44,005	1.0	46,629	
Administrative Officer	1.0	57,596	1.0	59,324	
Executive Secretary	1.0	46,987	1.0	48,569	
Senior Clerk Receptionist	1.0	40,499	1.0	42,978	
Subtotal	44.4	\$2,810,970	45.4	\$2,979,917	
<b>Total Salaries</b>	44.4	\$2,810,970	45.4	\$2,979,917	
Benefits					
Retirement		517,218		618,929	
Medical		365,386		421,223	
FICA		208,385		221,205	
Retiree Health		87,111		108,179	
Payroll Accrual		14,146		15,280	
Total Salaries and Benefits	44.4	\$4,003,216	45.4	\$4,364,733	
Cost Per FTE Position		90,163		96,139	
Statewide Benefit Assessment		106,817		116,217	
Payroll Costs	44.4	\$4,110,033	45.4	\$4,480,950	

### Legislature Office of the Auditor General

	FY 2007		FY 2008	
	FTE	Cost	FTE	Cost
Purchased Services				
Design and Engineering Services		10,504		10,504
Training and Educational Services		20,000		20,000
Total		\$30,504		\$30,504
Total Personnel	44.4	\$4,140,537	45.4	\$4,511,454
Distribution by Source of Funds				
General Revenue	44.4	2,898,376	45.4	3,158,016
Restricted Receipts	-	1,242,161	-	1,353,438
Total: All Funds	44.4	\$4,140,537	45.4	\$4,511,454

## **Office of the Lieutenant Governor**

		FY 2007		FY 2008	
	<u>Grade</u>	FTE	Cost	FTE	Cost
Unclassified					
Lieutenant Governor	531F	1.0	93,898	1.0	99,214
Chief of Staff	841A	1.0	90,121	1.0	89,350
Director of Policy	836A	1.0	79,210	1.0	71,638
Director of Administration	830A	1.0	62,905	1.0	57,648
Director of Communications	830A	1.0	54,640	1.0	57,648
Director of Constituent Services	824A	1.0	43,287	1.0	44,250
Executive Aide	812A	1.0	30,191	1.0	31,605
Executive Assistant/Scheduler	821A	1.0	41,307	1.0	39,838
Administrative Assistant	820A	1.0	37,547	1.0	38,629
Legislative Assistant	824A	0.5	20,710	0.5	22,125
Subtotal		9.5	\$553,816	9.5	\$551,945
Turnover			(10,355)		-
<b>Total Salaries</b>		9.5	\$543,461	9.5	\$551,945
Benefits					
Retirement			99,997		114,113
Medical			88,769		119,137
Retiree Health			16,842		19,490
FICA			41,577		42,227
Payroll Accrual			2,823		2,919
<b>Total Salaries and Benefits</b>		9.5	\$793,469	9.5	\$849,831
Cost Per FTE Position			83,523		89,456
Statewide Benefit Assessment			20,652		21,505
Payroll Costs		9.5	\$814,121	9.5	\$871,336
<b>Total Personnel</b>		9.5	\$814,121	9.5	\$871,336
<b>Distribution by Source of Funds</b> General Revenue		9.5	814,121	9.5	871,336
<b>Total: All Funds</b>		9.5	\$814,121	9.5	\$871,336

## Secretary of State Agency Summary

	FY 2007			FY 2008		
	FTE	Cost	FTE	Cost		
Distribution by Category						
Unclassified	56.0	3,077,980	56.0	3,039,773		
Turnover		(158,130)		-		
<b>Total Salaries</b>	56.0	\$2,919,850	56.0	\$3,039,773		
Benefits						
Retirement		555,212		649,380		
Medical		532,678		623,766		
FICA		226,115		232,524		
Retiree Health		94,324		110,348		
Payroll Accrual		15,326		16,087		
<b>Total Salaries and Benefits</b>	56.0	\$4,343,505	56.0	\$4,671,878		
Cost Per FTE Position		77,563		83,426		
Temporary and Seasonal		35,870		-		
Statewide Benefit Assessment		112,316		118,552		
Payroll Costs	56.0	\$4,491,691	56.0	\$4,790,430		
Purchased Services						
Legal Services		129,856		50,000		
Clerical and Temporary Services		7,000		-		
Other Contract Services		97,568		34,490		
Total		\$234,424		\$84,490		
Total Personnel	56.0	\$4,726,115	56.0	\$4,874,920		

## Secretary of State Agency Summary

	FY 2007		FY 2008	
	FTE	Cost	FTE	Cost
Distribution by Source of Funds				
General Revenue	47.8	3,955,940	47.8	4,115,680
Federal Funds	1.2	208,728	1.2	155,045
Restricted Receipts	2.4	193,987	2.4	207,652
Internal Service Funds	4.6	367,460	4.6	396,543
<b>Total: All Funds</b>	56.0	\$4,726,115	56.0	\$4,874,920

### Secretary of State Administration

		l	FY 2007	FY 2008	
	<b>Grade</b>	FTE	Cost	FTE	Cost
Unclassified					
Secretary of State	0531 F	1.0	93,899	1.0	99,214
Chief Information Officer	0848 A	1.0	98,284	1.0	94,622
Director	0845 A	1.0	102,797	1.0	101,744
Executive Asst for Policy & Prgm Review	0843 A	-	102,797	-	-
Assoc. Director Planning, Policy & Reg.	0843 A	1.0	102,797	1.0	97,612
Executive Director	0836 A	1.0	80,986	1.0	71,638
Public Information Officer	0835 A	1.0	77,250	1.0	69,279
Executive Assistant Comm. & Public Info.	0835 A	1.0	73,572	1.0	69,279
Executive Assistant	0833 A	1.0	62,683	1.0	64,563
Information Systems Coordinator	0831A	1.0	61,941	1.0	59,918
Principal Projects Manager	0831 A	1.0	27,533	1.0	35,951
Project Manager	0830 A	1.0	61,121	1.0	57,648
Administrative Assistant	5325 A	2.0	106,829	2.0	110,033
Graphic Designer	5323 A	1.0	44,924	1.0	47,315
Executive Administrative Aide	0820 A	1.0	37,504	1.0	38,629
Subtotal		15.0	\$1,134,917	15.0	\$1,017,445
Total Payroll		15.0	\$1,134,917	15.0	\$1,017,445
Turnover			(153,611)		-
<b>Total Salaries</b>		15.0	\$981,306	15.0	\$1,017,445
Benefits					
Retirement			182,198		212,960
Medical			160,567		171,677
FICA			75,070		77,814
Retiree Health			34,286		36,935
Payroll Accrual			5,097		5,384
<b>Total Salaries and Benefits</b>		15.0	\$1,438,524	15.0	\$1,522,215
Cost Per FTE Position			95,902		101,481
Statewide Benefit Assessment			37,290		39,681
Payroll Costs		15.0	\$1,475,814	15.0	\$1,561,896

### Secretary of State Administration

		I	FY 2007	FY 2008	
	<u>Grade</u>	FTE	Cost	<u>FTE</u>	Cost
Purchased Services					
Legal Services			24,856		40,000
Total			\$24,856		\$40,000
<b>Total Personnel</b>		15.0	\$1,500,670	15.0	\$1,601,896
Distribution by Source of Funds					
General Revenue		15.0	1,500,670	15.0	1,601,896
<b>Total: All Funds</b>		15.0	\$1,500,670	15.0	\$1,601,896

# Secretary of State Corporations

			FY 2007	FY 2008		
	Grade	FTE	Cost	FTE	Cost	
Unclassified						
Project Manager	0830 A	1.0	60,981	1.0	65,103	
Fiscal Manager	0825 A	1.0	52,281	1.0	54,781	
Administrative Assistant	5323 A	1.0	53,021	1.0	55,382	
Administrative Assistant	5322 A	2.0	98,682	2.0	102,078	
Administrative Assistant	5319 A	3.0	122,220	3.0	128,517	
Administrative Assistant	5316 A	11.0	411,819	11.0	432,337	
Clerk	5306 A	1.0	29,684	1.0	30,573	
Intern Seasonal (1)		-	2,870	-	_	
Subtotal		20.0	\$831,558	20.0	\$868,771	
<b>Total Salaries</b>		20.0	\$831,558	20.0	\$868,771	
Benefits						
Retirement			162,307		190,272	
Medical			195,987		237,756	
FICA			63,612		66,460	
Retiree Health			25,680		31,537	
Payroll Accrual			4,317		4,599	
<b>Total Salaries and Benefits</b>		20.0	\$1,283,461	20.0	\$1,399,395	
Cost Per FTE Position			64,173		69,970	
Statewide Benefit Assessment			31,599		33,881	
Payroll Costs		20.0	\$1,315,060	20.0	\$1,433,276	
Purchased Services Clerical and Temporary Services Total			7,000 <b>\$7,000</b>		-	
<b>Total Personnel</b>		20.0	\$1,322,060	20.0	\$1,433,276	
<b>Distribution by Source of Funds</b> General Revenue		20.0	1,322,060	20.0	1,433,276	
<b>Total: All Funds</b>		20.0	\$1,322,060	20.0	\$1,433,276	

### Secretary of State State Archives

		I	F <b>Y 2007</b>	FY	Z <b>2008</b>
	<u>Grade</u>	FTE	Cost	FTE	Cost
Unclassified					
Asst Administration/Mgmt & Finance	8634 A	0.7	54,698	0.7	58,308
Sr Monitoring & Evaluation Specialist	5325 A	1.0	54,657	1.0	56,296
Sr Information & Public Relations Specialist	5324 A	1.0	52,411	1.0	53,982
Administrative Assistant	5315 A	0.7	22,867	0.7	24,006
Subtotal		3.4	\$184,633	3.4	\$192,592
<b>Total Salaries</b>		3.4	\$184,633	3.4	\$192,592
Benefits					
Retirement			35,611		40,930
Medical			26,904		32,445
FICA			14,125		14,733
Retiree Health			5,722		6,992
Payroll Accrual			959		1,020
<b>Total Salaries and Benefits</b>		3.4	\$267,954	3.4	\$288,712
Cost Per FTE Position			78,810		84,915
Statewide Benefit Assessment			7,016		7,512
Payroll Costs		3.4	\$274,970	3.4	\$296,224
Purchased Services					
Other Contract Services			67,100		20,458
Total			\$67,100		\$20,458
<b>Total Personnel</b>		3.4	\$342,070	3.4	\$316,682
Distribution by Source of Funds					
General Revenue		1.0	83,083	1.0	88,909
Federal Funds		-	65,000	-	20,121
Restricted Receipts		2.4	193,987	2.4	207,652
<b>Total: All Funds</b>		3.4	\$342,070	3.4	\$316,682

## Secretary of State Elections and Civics

			FY 2007	FY 2008		
	<u>Grade</u>	FTE	Cost	FTE	Cost	
Unclassified						
Executive Director	0836 A	1.0	93,509	1.0	96,248	
Project Manager	0830 A	2.0	124,921	2.0	127,436	
Public Information Assistant	0823 A	1.0	45,386	1.0	47,788	
Administrative Assistant	5320 A	1.0	36,947	1.0	41,969	
Research Aide	0810 A	2.0	58,746	2.0	61,071	
Subtotal		7.0	\$359,509	7.0	\$374,512	
<b>Total Salaries</b>		7.0	\$359,509	7.0	\$374,512	
Benefits						
Retirement			66,696		78,333	
Medical			56,432		69,492	
FICA			30,030		28,652	
Retiree Health			11,142		13,595	
Payroll Accrual			2,014		1,980	
<b>Total Salaries and Benefits</b>		7.0	\$525,823	7.0	\$566,564	
Cost Per FTE Position			14,914		80,938	
Temporary and Seasonal			33,000		-	
Statewide Benefit Assessment			14,914		14,606	
Payroll Costs		7.0	\$573,737	7.0	\$581,170	
Purchased Services						
Legal Services			105,000		10,000	
Other Contract Services			16,500		-	
Total			\$121,500		\$10,000	
<b>Total Personnel</b>		7.0	\$695,237	7.0	\$591,170	
Distribution by Source of Funds						
General Revenue		5.8	551,509	5.8	456,246	
Federal Funds		1.2	143,728	1.2	134,924	
<b>Total: All Funds</b>		7.0	\$695,237	7.0	\$591,170	

## Secretary of State State Library

		I	F <b>Y 2007</b>	FY 2008		
	<u>Grade</u>	FTE	Cost	FTE	Cost	
Unclassified						
State Librarian	0826 A	1.0	63,229	1.0	67,735	
Administrative Assistant	5325 A	2.0	104,344	2.0	108,261	
Administrative Assistant	5319 A	1.0	43,108	1.0	44,401	
Intern Seasonal	10274H	-	2,870	-	-	
Subtotal		4.0	\$213,551	4.0	\$220,397	
Turnover			(4,519)		-	
<b>Total Salaries</b>		4.0	\$209,032	4.0	\$220,397	
Benefits						
Retirement			40,404		47,415	
Medical			40,986		49,913	
FICA			16,211		16,861	
Retiree Health			6,529		8,001	
Payroll Accrual			1,100		1,167	
<b>Total Salaries and Benefits</b>		4.0	\$314,262	4.0	\$343,754	
Cost Per FTE Position			78,566		85,939	
Temporary and Seasonal			2,870		-	
Statewide Benefit Assessment			8,053		8,596	
Payroll Costs		4.0	\$325,185	4.0	\$352,350	
<b>Total Personnel</b>		4.0	\$325,185	4.0	\$352,350	
<b>Distribution by Source of Funds</b> General Revenue		4.0	325,185	4.0	352,350	
<b>Total: All Funds</b>		4.0	\$325,185	4.0	\$352,350	

## Secretary of State Office of Public Information

		F	<b>Y 2007</b>	FY 2008		
	<u>Grade</u>	FTE	Cost	FTE	Cost	
Unclassified						
Director of Programming	0832 A	1.0	78,866	1.0	81,623	
Administrative Assistant	5318 A	1.0	35,434	1.0	36,497	
Subtotal		2.0	\$114,300	2.0	\$118,120	
Total Salaries		2.0	\$114,300	2.0	\$118,120	
Benefits						
Retirement			21,577		25,079	
Medical			6,892		7,809	
FICA			8,745		9,036	
Retiree Health			3,542		4,288	
Payroll Accrual			594		625	
<b>Total Salaries and Benefits</b>		2.0	\$155,650	2.0	\$164,957	
Cost Per FTE Position			77,825		82,479	
Statewide Benefit Assessment			4,343		4,606	
Payroll Costs		2.0	\$159,993	2.0	\$169,563	
Purchased Services						
Other Contract Services			13,440		13,440	
Total			\$13,440		\$13,440	
<b>Total Personnel</b>		2.0	\$173,433	2.0	\$183,003	
Distribution by Source of Funds						
General Revenue		2.0	173,433	2.0	183,003	
<b>Total: All Funds</b>		2.0	\$173,433	2.0	\$183,003	

## Secretary of State Internal Service Programs

		I	FY 2007	FY 2008		
	<b>Grade</b>	FTE	Cost	FTE	Cost	
Unclassified						
Principal Planning & Prgm Specialist	5328 A	1.0	55,990	1.0	57,669	
Collection Supervisor Clerk	5327 A	1.0	56,554	1.0	58,251	
Administrative Assistant	5325 A	1.0	49,688	1.0	51,179	
Administrative Secretary	5317 A	1.0	44,038	1.0	45,559	
Administrative Aide	5315 A	0.3	9,800	0.3	10,289	
Asst Administration/Mgmt & Finance	0830 A	0.3	23,442	0.3	24,989	
Subtotal		4.6	\$239,512	4.6	\$247,936	
<b>Total Salaries</b>		4.6	\$239,512	4.6	\$247,936	
Benefits						
Retirement			46,419		54,391	
Medical			44,910		54,674	
FICA			18,322		18,968	
Retiree Health			7,423		9,000	
Payroll Accrual			1,245		1,312	
<b>Total Salaries and Benefits</b>		4.6	\$357,831	4.6	\$386,281	
Cost Per FTE Position			77,789		83,974	
Statewide Benefit Assessment			9,101		9,670	
Payroll Costs		4.6	\$366,932	4.6	\$395,951	
Purchased Services						
Other Contract Services			528		592	
Total			\$528		\$592	
<b>Total Personnel</b>		4.6	\$367,460	4.6	\$396,543	
<b>Distribution by Source of Funds</b> Internal Service Funds		4.6	367,460	4.6	396,543	
<b>Total: All Funds</b>		4.6	\$367,460	4.6	\$396,543	

### **Office of the General Treasurer Agency Summary**

		FY 2007	FY 2008			
	FTE	Cost	FTE	Cost		
Distribution by Category						
Unclassified	85.5	4,694,151	85.5	5,007,720		
Classified	1.0	44,766	1.0	49,112		
Overtime		50,950		41,828		
Turnover		(118,121)		(151,758)		
Total Salaries	86.5	\$4,671,746	86.5	\$4,946,902		
Benefits						
Retirement		850,682		1,020,603		
Medical		839,448		1,017,061		
FICA		350,706		375,550		
Retiree Health		147,783		181,556		
Payroll Accrual		24,108		27,673		
<b>Total Salaries and Benefits</b>	86.5	\$6,884,473	86.5	\$7,569,345		
Cost Per FTE Position		79,580		87,507		
Statewide Benefit Assessment		175,651		191,525		
Payroll Costs	86.5	\$7,060,124	86.5	\$7,760,870		
Purchased Services						
Medical Services		120,000		120,000		
Legal Services		542,900		442,900		
Management and Consultant Services		2,438,600		1,738,600		
Clerical and Temporary Servivces		27,400		14,400		
Total		\$3,128,900		\$2,315,900		
Total Personnel	86.5	\$10,189,024	86.5	\$10,076,770		

#### **Office of the General Treasurer Agency Summary**

		FY 2007	FY 2008	
	FTE	Cost	FTE	Cost
Distribution by Source of Funds				
General Revenue	24.9	1,973,227	24.9	2,364,834
Federal Funds	3.7	353,963	3.7	344,766
Restricted Receipts	54.7	7,595,209	54.8	7,114,244
Other Funds	3.2	266,625	3.2	252,926
Total: All Funds	86.5	\$10,189,024	86.5	\$10,076,770

#### **Office of the General Treasurer General Treasury**

Grade         FTE         Cost         FTE         Cost           Classified         0319A         1.0         43,871         1.0         48,130           Sr. Supervisor Verification & Records         0319A         1.0         \$43,871         1.0         \$48,130           Subtotal         1.0         \$43,871         1.0         \$48,130
ClassifiedSr. Supervisor Verification & Records0319A1.043,8711.048,130
Subtotal         1.0         \$43,871         1.0         \$48,130
Unclassified
General Treasurer0531F1.099,2141.099,214
Chief of Staff/Chief Legal Counsel         8550A         0.5         60,616         0.5         65,338
Executive Director for Operations8547A0.332,2240.334,242
Executive Director of Finance8547A0.332,2240.334,242
Executive Director for Policy         8544A         0.3         30,296         0.3         30,523
Cash Manager8541A0.990,9290.999,011
Administrator for Personnel         8537A         0.1         6,663         0.4         29,667
Policy Analyst8536A0.29,3690.214,328
Chief Fiscal Manager8535A0.969,5260.962,352
Public Information Officer         8535A         0.4         26,842         0.4         31,827
Fiscal Management/Debt Analyst         0330A         0.9         67,227         0.9         69,174
Executive Aide to the General Treasurer8530A0.955,6750.957,648
Fiscal Manager8529A0.319,5270.320,784
Reconcillation Supervisor         8529A         1.0         57,216         1.0         55,453
Fiscal Management Supervisor         8529A         0.8         46,324         0.8         41,590
Fiscal Management/Admin.         0329A         0.6         38,232         0.6         41,170
Principal Auditor         0328A         2.6         172,654         2.6         177,657
Special Projects Coordinator         8527A         0.9         21,054         0.9         53,118
Senior Investment Officer         0324A         0.8         47,460         0.8         48,837
Administrative Assistant         0322A         0.8         42,755         0.8         44,008
Administrative Assistant         0322A         0.3         17,925         0.3         18,460
Senior Accountant         0322A         0.6         27,647         0.6         30,613
Constituent Service Representative8520A0.647,4690.648,892
Ledger Coordinator         0319A         1.0         37,549         1.0         38,675
Administrative Asst./Conf Secretary         8518A         0.3         13,661         0.9         36,392
Policy Aide8518A0.525,8321.036,392
Policy Aide 8518A 1.0 41,844 1.0 36,392
Business Serv. Specialist         0318A         1.0         40,413         1.0         41,625
Receipts Coordinator         0318A         1.0         36,759         1.0         39,203
Sr. Administrative Aide0317A1.045,3261.046,669
Clerical III 0317A 0.8 31,491 0.8 32,415
Administrative Aide         0316A         1.0         36,152         1.0         37,237

#### **Office of the General Treasurer General Treasury**

		FY 2007		FY 2008		
	<u>Grade</u>	FTE	Cost	FTE	Cost	
Accounting Clerk	0316A	0.7	29,810	0.7	30,704	
Archives & Records Management Aide	0315A	1.0	40,006	1.0	41,206	
Administrative Assistant	0315A	1.0	36,846	1.0	37,952	
General Operations Assistant	0314A	0.6	18,000	0.6	19,796	
Clerical III	0313A	0.4	16,184	0.4	16,664	
Subtotal		27.1	\$1,568,938	27.1	\$1,699,469	
Overtime			2,860		-	
Turnover			(100,426)		(90,345)	
<b>Total Salaries</b>		28.1	\$1,515,243	28.1	\$1,657,254	
Benefits						
Retirement			278,004		344,211	
Medical			268,278		315,593	
FICA			113,409		125,705	
Retiree Health			46,822		60,163	
Payroll Accrual			7,861		9,332	
<b>Total Salaries and Benefits</b>		28.1	\$2,229,617	28.1	\$2,512,258	
Cost Per FTE Position			79,402		89,404	
Statewide Benefit Assessment			57,373		64,320	
Payroll Costs		28.1	\$2,286,990	28.1	\$2,576,578	
Purchased Services						
Legal Services			12,900		12,900	
Management and Consultant Services			25,450		25,450	
Clerical and Temporary Services			900		900	
Total			\$39,250		\$39,250	
<b>Total Personnel</b>		28.1	\$2,326,240	28.1	\$2,615,828	

#### **Office of the General Treasurer General Treasury**

			FY 2007		Y 2008
	<u>Grade</u>	FTE	Cost	FTE	Cost
Distribution by Source of Funds					
General Revenue		22.1	1,791,678	22.1	2,102,936
Federal Funds		2.8	267,937	2.8	259,966
Other Funds		3.2	266,625	3.2	252,926
Total: All Funds		28.1	\$2,326,240	28.1	\$2,615,828

# **Office of the General Treasurer State Retirement System**

		FY 2007		FY 2008	
	<b>Grade</b>	FTE	Cost	FTE	Cost
Classified					
Sr. Supervisor Verification & Records	0319A	-	895	-	982
Subtotal		-	\$895	-	<b>\$982</b>
Unclassified					
Chief of Staff/Chief Legal Counsel	8550A	0.4	48,493	0.4	52,270
Executive Director of Finance	8547A	0.7	75,189	0.7	79,898
Executive Director for Operations	8547A	0.5	53,707	0.5	57,070
Executive Director Retirement	8545A	1.0	121,898	1.0	124,899
Executive Director for Policy	8544A	0.5	50,493	0.5	50,872
Cash Manager	8541A	0.1	10,103	0.1	11,001
Assistant Director of Member Services	8540A	1.0	66,606	1.0	85,220
Administrator of Personnel	8537A	0.4	14,815	0.4	29,667
Assistant Executive Director	8536A	1.0	83,712	1.0	85,774
Policy Analyst - Retirement	8536A	1.0	31,107	1.0	71,638
Policy Analyst	8536A	0.2	9,369	0.2	14,328
Assistant Director of Finance	8535A	1.0	65,392	1.0	69,279
Chief Fiscal Manager	8535A	0.1	7,725	0.1	6,928
Public Information Officer	8535A	0.4	26,842	0.4	31,827
Communications Coordinator	8535A	1.0	63,162	1.0	69,279
Fiscal Management/Admin. Ofc.	0331A	1.0	75,617	1.0	77,864
Project Manager	8530A	2.0	128,221	2.0	135,499
Deputy Administrator / Clerk Accounting	8530A	1.0	55,285	1.0	59,024
Fiscal Manager	8529A	0.5	32,544	0.5	34,640
Fiscal Mgmt. Supervisor	8529A	0.3	15,441	0.3	13,863
Reconciliation Supervisor	8529A	0.1	3,008	0.1	2,773
Fiscal Management/Admin.	0329A	0.4	25,488	0.4	27,446
Data Systems Manager	0328A	1.0	61,307	1.0	63,064
Principal Auditor	0328A	0.4	26,562	0.4	27,332
Administrative Assistant	0327A	3.0	182,397	3.0	193,489
Accountant/Investment Analyst	0327A	1.0	56,508	1.0	60,055
Special Projects Coordinator	8527A	0.1	3,396	0.1	5,902
Principal Accountant	0326A	1.0	49,807	1.0	53,270
Senior Administrative Aide	8526A	1.0	46,381	1.0	51,849
Administrative Assistant	0325A	3.0	141,686	3.0	131,354
Senior Investment Officer	0324A	0.2	11,865	0.2	12,209
Admin. Asst./Conf. Secretary	8524A	1.0	53,440	1.0	41,395

### Office of the General Treasurer State Retirement System

			FY 2007	F	'Y 2008
	<u>Grade</u>	FTE	Cost	FTE	Cost
Retirement Analyst	0323A	2.0	85,758	2.0	91,063
Administrative Assistant	0323A	1.0	48,133	1.0	51,236
Field Investigator	0322A	0.6	30,467	0.6	31,356
Administrative Assistant	0322A	0.5	26,362	0.5	27,145
Senior Accountant	0322A	0.4	18,432	0.4	20,409
Administrative Assistant	0322A	0.2	10,689	0.2	11,002
Imaging Technician	0320A	1.0	35,459	1.0	36,392
Production Systems Specialist	0320A	1.0	36,937	1.0	39,136
Ledger Coordinator	0319A	0.1	4,172	0.1	4,297
Receipts Coordinator	0318A	0.1	1,935	0.1	2,063
Clerical III	0317A	0.3	10,497	0.3	10,805
Administrative Aide	0316A	4.0	145,167	4.0	151,052
Administrative Assistant	0316A	1.0	42,079	1.0	43,329
Accounting Clerk	0316A	0.3	12,776	0.3	13,159
Administrative Aide	0316A	0.1	1,903	0.1	1,960
Archives & Rec. Mgmt. Aide	0315A	0.1	2,106	0.1	2,169
General Operations Assistant	0314A	3.0	94,733	3.0	99,028
Clerical I	0313A	2.5	94,965	2.5	97,827
Subtotal		44.3	2,400,136	44.3	2,564,406
Overtime			34,290		32,628
Turnover			(5,179)		(60,385)
<b>Total Salaries</b>		44.3	\$2,430,142	44.3	\$2,537,631
Benefits					
Retirement			440,832		516,790
Medical			422,588		520,957
FICA			181,899		190,712
Retiree Health			78,753		93,495
Payroll Accrual			12,506		14,045
<b>Total Salaries and Benefits</b>		44.3	\$3,566,720	44.3	\$3,873,630
Cost Per FTE Position			80,549		87,480

### Office of the General Treasurer State Retirement System

		FY 2007		FY 2008	
	<b>Grade</b>	FTE	Cost	FTE	Cost
Statewide Benefit Assessment			91,048		97,234
Payroll Costs		44.3	\$3,657,768	44.3	\$3,970,864
Purchased Services					
Medical Services			120,000		120,000
Legal Services			525,000		425,000
Management and Consultant Services			2,150,000		1,450,000
Clerical and Temporary Services			13,500		13,500
Total			\$2,808,500		\$2,008,500
<b>Total Personnel</b>		44.3	\$6,466,268	44.3	\$5,979,364
<b>Distribution by Source of Funds</b> Restricted Receipts		44.3	6,466,268	44.3	5,979,364
Resulted Receipts		44.3	0,400,208	44.3	5,779,304
Total: All Funds		44.3	\$6,466,268	44.3	\$5,979,364

#### **Office of the General Treasurer Unclaimed Property**

		F	FY 2007	FY	Z <b>2008</b>
	<u>Grade</u>	FTE	Cost	FTE	Cost
Unclassified					
Chief of Staff/Chief Legal Counsel	8550A	0.1	12,123	0.1	13,068
Executive Director for Operations	8547A	0.1	10,742	0.1	11,414
Executive Director for Policy	8544A	0.1	10,099	0.1	10,174
Administrator of Personnel	8537A	0.1	7,959	0.1	7,417
Policy Analyst	8536A	0.1	9,024	0.1	7,164
Public Information Officer	8535A	0.3	16,551	0.3	15,914
Fiscal Manager	8529A	0.1	6,509	0.1	6,928
Unclaimed Property Manager	8529A	1.0	69,118	1.0	71,192
Field Investigator	0322A	0.3	17,334	0.3	17,840
Administrative Assistant	0322A	0.1	5,272	0.1	5,429
Unclaimed Property Technician	0321A	1.0	52,420	1.0	53,933
Administrative Assistant	0319A	1.0	46,810	1.0	48,180
Field Auditor	0318A	1.0	40,412	1.0	41,625
Administrative Assistant	0316A	1.0	42,927	1.0	44,177
Assistant Admin Clerk	0316A	1.0	43,125	1.0	44,402
Chief Clerk Reconciliation	0314A	1.0	34,175	1.0	35,200
General Operations Assistant	0314A	0.4	12,000	0.4	13,197
Clerical I	0313A	0.2	6,069	0.2	6,249
Subtotal		8.9	\$442,668	8.9	\$453,502
Overtime			13,800		9,200
Turnover			(485)		(353)
<b>Total Salaries</b>		8.9	\$455,983	8.9	\$462,349
Benefits					
Retirement			82,098		95,282
Medical			91,612		111,942
FICA			34,864		35,597
Retiree Health			13,827		16,654
Payroll Accrual			2,351		2,565
<b>Total Salaries and Benefits</b>		8.9	\$680,735	8.9	\$724,389
Cost Per FTE Position			76,919		81,852
Statewide Benefit Assessment			16,955		17,894

#### **Office of the General Treasurer Unclaimed Property**

		FY 2007		FY 2008	
	<b>Grade</b>	FTE	Cost	FTE	Cost
Payroll Costs		8.9	\$697,690	8.9	\$742,283
Purchased Services					
Management and Consultant Services			260,000		260,000
Total			\$260,000		\$260,000
<b>Total Personnel</b>		8.9	\$957,690	8.9	\$1,002,283
Distribution by Source of Funds					
Restricted Receipts		8.9	957,690	8.9	1,002,283
Total: All Funds		8.9	\$957,690	8.9	\$1,002,283

#### **Office of the General Treasurer Rhode Island Refunding Bond Authority**

		F	Y 2007	FY	2008
	<b>Grade</b>	FTE	Cost	FTE	Cost
Unclassified					
Deputy of Finance	8543A	0.05	5,397	0.05	4,881
Fiscal Mgmt / Debt Analyst	0330A	0.1	7,470	0.1	7,686
Administrative Asst./Confidential Secty	8524A	0.05	2,758	0.05	2,310
Subtotal		0.2	\$15,625	0.2	\$14,877
<b>Total Salaries</b>		0.2	\$15,625	0.2	\$14,877
Benefits					
Retirement			2,874		3,090
Medical			675		926
FICA			1,144		1,113
Retiree Health			485		540
Payroll Accrual			83		83
<b>Total Salaries and Benefits</b>		0.2	\$20,886	0.2	\$20,629
Cost Per FTE Position			104,430		103,145
Statewide Benefit Assessment			594		580
Payroll Costs		0.2	\$21,480	0.2	\$21,209
Purchased Services					
Legal Services			5,000		5,000
Management and Consultant Services			3,150		3,150
Total			\$8,150		\$8,150
<b>Total Personnel</b>		0.2	\$29,630	0.2	\$29,359
Distribution by Source of Funds					
General Revenue		0.2	29,630	0.2	29,359
<b>Total: All Funds</b>		0.2	\$29,630	0.2	\$29,359

#### **Office of the General Treasurer Crime Victim Compensation**

	~ -		FY 2007		FY 2008
TT 1 · (* 1	Grade	FTE	Cost	FTE	Cost
Unclassified	05474	0.1	10 7 40	0.1	11 414
Executive Director for Operations	8547A	0.1	10,742	0.1	11,414
Executive Director for Policy	8544A	0.2	20,197	0.2	20,349
Administrator of Personnel	8537A	0.1	6,256	0.1	7,989
Principal Projects Manager	8531A	1.0	75,325	1.0	77,567
Fiscal Manager	8529A	0.1	7,083	0.1	6,928
Project Coordinator	8526A	0.5	35,300	0.5	35,202
Field Investigator	0322A	0.1	4,728	0.1	4,866
Administrative Assistant	0322A	0.1	3,163	0.1	3,258
Administrative Aide	0316A	3.0	103,991	3.0	107,893
Subtotal		5.1	\$266,785	5.1	\$275,466
Turnover			(12,031)		(675)
<b>Total Salaries</b>		5.1	\$254,754	5.1	\$274,791
Benefits					
Retirement			46,874		61,230
Medical			56,295		67,643
FICA			19,390		22,423
Retiree Health			7,896		10,704
Payroll Accrual			1,307		1,648
<b>Total Salaries and Benefits</b>		5.1	\$386,516	5.1	\$438,439
Cost Per FTE Position			75,787		86,477
Statewide Benefit Assessment			9,681		11,497
Payroll Costs		5.1	\$396,197	5.1	\$449,936
Purchased Services					
Clerical and Temporary Services			13,000		-
Total			\$13,000		-
<b>Total Personnel</b>		5.1	\$409,196	5.1	\$449,936

#### **Office of the General Treasurer Crime Victim Compensation**

			FY 2007		FY 2008
	Grade	FTE	Cost	FTE	Cost
Distribution by Source of Funds					
General Revenue		2.6	151,919	2.6	232,539
Federal Funds		0.9	86,026	0.9	84,800
Restricted Receipts		1.6	171,251	1.6	132,597
<b>Total: All Funds</b>		5.1	\$409,196	5.1	\$449,936

# **Boards For Design Professionals**

		FY 2007		FY 2008	
	<u>Grade</u>	FTE	Cost	FTE	Cost
Unclassified					
Administrative Assistant	314A	2.0	78,711	2.0	82,536
Administrative Assistant	315A	1.0	42,254	1.0	43,565
Administrative Assistant	823A	1.0	55,402	1.0	57,008
Subtotal		4.0	\$176,367	4.0	\$183,109
Overtime			6,900		6,900
<b>Total Salaries</b>		4.0	\$183,267	4.0	\$190,009
Benefits					
Retirement			32,452		38,032
Medical			50,863		59,887
FICA			14,020		14,536
Retiree Health			5,465		6,647
Payroll Accrual			920		970
<b>Total Salaries and Benefits</b>		4.0	\$286,987	4.0	\$310,081
Cost Per FTE Position			71,747		77,520
Statewide Benefit Assessment			6,702		7,141
Payroll Costs		4.0	\$293,689	4.0	\$317,222
Purchased Services					
Clerical and Temporary Services			1,500		1,500
Total			\$1,500		\$1,500
<b>Total Personnel</b>		4.0	\$295,189	4.0	\$318,722
Distribution by Source of Funds					
General Revenue		4.0	295,189	4.0	318,722
<b>Total: All Funds</b>		4.0	\$295,189	4.0	\$318,722

## **Board of Elections**

		FY 2007		FY 2008		
	Grade	FTE	Cost	FTE	Cost	
Unclassified						
Commission Chairman	0510 F	-	7,000	-	7,000	
Commissioners	0510 F	-	42,000	-	42,000	
Chief of Staff	0839 A	1.0	88,236	1.0	95,442	
Chief Auditor	0916 F	1.0	72,864	1.0	75,050	
Supervising Accountant	0831 A	1.0	63,577	1.0	66,203	
General Foreman	0327 A	1.0	64,480	1.0	66,414	
Special Projects Coordinator	0327 A	2.0	123,099	2.0	127,280	
Administrative Assistant	0383 F	1.0	53,853	1.0	55,995	
Special Projects Manager	0322 A	1.0	52,217	1.0	53,783	
Planning & Program Dev. Specialist	0320 A	2.0	82,317	2.0	85,798	
Confidential Secretary	0817 A	1.0	33,825	1.0	35,666	
Senior Administrative Aide	0317 A	1.0	42,917	1.0	44,188	
Senior Receptionist	0312 A	1.0	30,285	1.0	31,824	
Senior Clerk Stenographer	0308 A	1.0	28,667	1.0	29,939	
Subtotal		14.0	\$785,337	14.0	\$816,582	
Turnover			(19,839)		-	
<b>Total Salaries</b>		14.0	\$765,498	14.0	\$816,582	
Benefits						
Retirement			131,835		159,427	
Retiree Health			29,655		35,315	
Medical			138,033		170,731	
FICA			68,004		62,855	
Holiday Pay			5,139		-	
Payroll Accrual			4,461		4,279	
<b>Total Salaries and Benefits</b>		14.0	\$1,142,625	14.0	\$1,249,189	
Cost Per FTE Position			81,616		89,228	
Temporary and Seasonal			118,242		5,000	
Statewide Benefit Assessment			33,581		31,847	
Payroll Costs		14.0	\$1,294,448	14.0	\$1,286,036	

## **Board of Elections**

		FY 2007		FY 2008	
	<u>Grade</u>	FTE	Cost	FTE	Cost
Purchased Services					
Buildings and Grounds Maintenance			5,800		5,800
Legal Services			80,300		40,300
Management and Consultant Services			85,000		-
Clerical and Temporary Services			4,000		-
Other Contract Services			57,824		55,624
Total			\$232,924		\$101,724
<b>Total Personnel</b>		14.0	\$1,527,372	14.0	\$1,387,760
Distribution by Source of Funds					
General Revenue		14.0	1,472,048	14.0	1,332,436
Federal Revenue			55,324		55,324
<b>Total: All Funds</b>		14.0	\$1,527,372	14.0	\$1,387,760

## **Rhode Island Ethics Commission**

			FY 2007	F	Y 2008
	<u>Grade</u>	FTE	Cost	FTE	Cost
Unclassified					
Executive Director/Chief Prosecutor	0845 A	1.0	115,291	1.0	119,847
Chief of the Office of Investigations	0836 A	1.0	83,411	1.0	89,267
Staff Attorney V	0836 A	1.0	79 <b>,</b> 907 <sup>(1)</sup>	1.0	82,304
Senior Confidential Investigator	0832 A	1.0	65,201	1.0	71,420
Staff Attorney IV	0834 A	1.0	73,382	1.0	76,826
Staff Attorney II	0830 A	1.0	67,233	1.0	69,250
Staff Attorney I	0828 A	1.0	53,527	1.0	58,004
Special Projects Coordinator	0829 A	1.0	69,118	1.0	71,192
Investigator I	0823 A	1.0	42,730	3.0	136,362
Administrative Officer	0822 A	1.0	46,823	1.0	48,227
Administrative Assistant	0816 A	1.0	34,407	1.0	36,276
Research Aide	0810 A	1.0	29,928	1.0	31,366
Subtotal		12.0	\$760,958	14.0	\$890,341
Turnover			(26,763)		-
<b>Total Salaries</b>		12.0	\$734,195	14.0	\$890,341
Benefits					
Retirement			135,093		184,926
Medical			92,698		131,590
Retiree Health			22,753		36,812
FICA			54,714		66,966
Payroll Accrual			3,889		4,864
<b>Total Salaries and Benefits</b>		12.0	\$1,043,342	14.0	\$1,315,499
Cost Per FTE Position			86,945		93,964
Statewide Benefit Assessment			27,899		34,722
Payroll Costs		12.0	\$1,071,241	14.0	\$1,350,221

## **Rhode Island Ethics Commission**

			FY 2007	FY 2008		
	<b>Grade</b>	FTE	Cost	FTE	Cost	
Purchased Services						
Legal Services			24,000		24,000	
Clerical and Temporary Services			4,500		4,500	
Subtotal			\$28,500		\$28,500	
<b>Total Personnel</b>		12.0	\$1,099,741	14.0	\$1,378,721	
Distribution by Source of Funds						
General Revenue		12.0	1,099,741	14.0	1,378,721	
<b>Total: All Funds</b>		12.0	\$1,099,741	14.0	\$1,378,721	

## **Office of the Governor**

		FY 2007		FY 2008		
	<u>Grade</u>	FTE	Cost	FTE	Cost	
Unclassified						
Governor	527F	1.0	111,506	1.0	117,817	
Chief of Staff	850	1.0	128,998	1.0	132,867	
Chief Information Officer	848	2.4	270,039	2.4	281,378	
Executive Director	847	1.0	118,846	1.0	125,001	
Associate Director Planning, Policy, Reg	843	1.0	98,781	1.0	101,744	
Deputy Exec. Assistant/Communications	841	3.0	302,676	3.0	318,568	
Executive Assistant/Chief of Staff	841	1.0	94,769	1.0	100,426	
Director of Public Information	839	1.0	82,121	1.0	89,348	
Assistant Director Policy	839	1.0	82,738	1.0	88,714	
Staff Attorney V	836	1.0	67,098	1.0	69,111	
Executive Assistant	836	2.0	151,674	2.0	159,070	
Supervisor of Fiscal Services	834	1.0	74,588	1.0	77,949	
Special Assistant	832	1.0	66,039	1.0	70,112	
Prinicipal Projects Mgr	831	2.0	127,154	2.0	134,620	
Sr. Policy Analyst	831	2.0	126,273	2.0	132,227	
Project Manager	830	1.0	61,121	1.0	64,285	
Special Project Coordinator	829	1.0	69,118	1.0	71,192	
Prin Plan & Program Specialist	828	2.0	122,966	2.0	127,773	
Special Project Coordinator	827	1.0	62,568	1.0	64,445	
Associate Executive Assistant	826	2.0	111,901	2.0	115,776	
Administrative Secretary	825	2.0	97,932	2.0	106,167	
Administrative Assistant	825	2.6	124,144	2.6	130,857	
Office Manager	825	1.0	52,746	1.0	56,914	
Admin Support Specialist	824	2.4	115,353	2.4	121,878	
Sr Information & Public Relations Spec.	824	2.0	96,202	2.0	101,374	
Administrative Assistant	822	1.0	46,823	1.0	48,227	
Administrative Assistant/Secretary	821	1.6	71,239	1.6	74,731	
Senior Administrative Aide	821	2.0	90,017	2.0	94,606	
Administrative Assistant	819	3.0	110,625	3.0	115,787	
Subtotal		46.0	3,136,055	46.0	3,292,964	
Turnover			(153,779)		(232,948)	
<b>Total Salaries</b>		46.0	2,982,276	46.0	3,060,016	

## **Office of the Governor**

		F	Y 2007	FY 2008		
	<b>Grade</b>	FTE	Cost	FTE	Cost	
Benefits						
Retirement			548,740		630,391	
Medical			356,652		396,516	
Retiree Health			92,418		105,695	
FICA			221,723		226,925	
Payroll Accrual			15,467		16,358	
Total Salaries and Benefits		46.0	\$4,217,276	46.0	\$4,435,901	
Cost Per FTE Position			91,680		96,433	
Statewide Benefit Assessment			113,323		119,124	
Payroll Costs		46.0	\$4,330,599	46.0	\$4,555,025	
Purchased Services						
Clerical and Temporary Services			33,000		33,000	
Total			\$33,000		\$33,000	
<b>Total Personnel</b>		46.0	\$4,363,599	46.0	\$4,588,025	
Distribution by Source of Funds						
General Revenue		45.0	4,274,803	45.0	4,492,976	
Other Funds		1.0	88,796	1.0	95,049	
<b>Total: All Funds</b>		46.0	\$4,363,599	46.0	\$4,588,025	

## **Public Utilities Commission**

$ \begin{array}{c c c c c c c c c c c c c c c c c c c $			FY 2007		F	Y 2008
ClassifiedChief Public Utilities Accountant0140 A1.0100,770Chief of Legal Services0139 A1.094,3101.0Public Utilities Admin. & Operations Officer0138 A1.083,0881.0Rassociate Administrator, Operations0136 A1.083,0881.085,483Chief Financial Analyst0138 A1.093,3251.096,069Deputy Chief of Legal Services0137 A0.764,8890.769,280Associate Administrator, Operations0136 A1.077,7361.079,972Assoc. Public Util, Admin - Cable TV (Leg)0136 A1.068,1171.088,672Assistant to Chief Public Utilities Accountant0034 A1.082,8961.085,317Senior Legal Counsel0134 A1.072,4181.074,498Rate Analyst V0033 A4.0288,3184.0300,297Legal Counsel0032 A1.055,3741.070,237Public Utilities Engineering Specialist II0028 A4.0226,5094.0233,953Public Utilities Analyst IV0027 A1.063,4041.065,283Principal Auditor0028 A1.043,3401.044,643Metrologist Inspector0022 A1.043,3401.044,643Metrologist Inspector0020 A2.072,1782.074,725Information Service Technician III0020 A1.0<		<b>Grade</b>	FTE	Cost	FTE	Cost
$\begin{array}{cccccccccccccccccccccccccccccccccccc$	Classified					
Public Utilities Admin. & Operations Officer0138 A1.083,0881.085,483Chief Financial Analyst0138 A1.093,3251.096,069Deputy Chief of Legal Services0137 A0.764,8890.769,280Associate Administrator, Operations0136 A1.086,1171.088,672Assoc. Public Util. Admin - Cable TV (Leg)0136 A1.077,7361.079,972Assoc. Public Utilities Accountant0034 A1.082,8961.085,317Senior Legal Counsel0134 A1.072,4181.074,498Rate Analyst V0033 A4.0288,3184.0300,297Legal Counsel0032 A1.055,8341.059,608Chief of Information and Public Relations0129 A1.068,2731.070,237Public Utilities Engineering Specialist II0028 A4.0226,5094.0233,953Principal Auditor0028 A1.063,4041.065,289Public Utilities Analyst IV0027 A1.055,65211.059,301Chief Field Investigator0024 A1.042,9601.044,643Metrologist Inspector0022 A1.050,6291.042,120Consumer Agent0016 A1.033,4881.034,473Sottota35.7\$2,212,09635.7\$2,258,005Information Service Technician0016 A1.033,4881.034,473 <td>Chief Public Utilities Accountant</td> <td>0140 A</td> <td>1.0</td> <td>100,770</td> <td>1.0</td> <td>103,750</td>	Chief Public Utilities Accountant	0140 A	1.0	100,770	1.0	103,750
Chief Financial Analyst       0138 A       1.0       93,325       1.0       96,069         Deputy Chief of Legal Services       0137 A       0.7       64,889       0.7       69,280         Associate Administrator, Operations       0136 A       1.0       86,117       1.0       88,672         Assoc. Public Utilias Adm for Motor Carriers       0134 A       1.0       68,899       1.0       74,166         Assistant to Chief Public Utilities Accountant       0034 A       1.0       72,418       1.0       74,498         Rate Analyst V       0033 A       4.0       288,318       4.0       300,297         Legal Counsel       0032 A       1.0       53,799       1.0       58,699         Senior Reg. Cable TV Analyst-SM       0029 A       1.0       68,273       1.0       70,237         Public Utilities Analyst IV       0028 A       1.0       63,404       1.0       65,289         Public Utilities Analyst IV       0024 A       1.0       42,960       1.0       45,637         Public Utilities Analyst IV       0024 A       1.0       43,340       1.0       44,643         Metrologist Inspector       0022 A       1.0       43,340       1.0       44,643         Metrolo	Chief of Legal Services	0139 A	1.0	94,310	1.0	98,200
Deputy Chief of Legal Services         0137 A         0.7         64,889         0.7         69,280           Assoc: Public Util. Admin - Cable TV (Leg)         0136 A         1.0         86,171         1.0         88,672           Assoc. Public Utilities Adm for Motor Carriers         0134 A         1.0         68,899         1.0         74,166           Assot. Public Utilities Adm for Motor Carriers         0134 A         1.0         82,896         1.0         85,317           Senior Legal Counsel         0134 A         1.0         52,834         1.0         59,608           Chief of Information and Public Relations         0129 A         1.0         53,799         1.0         58,699           Senior Reg. Cable TV Analyst-SM         0028 A         1.0         68,273         1.0         70,237           Public Utilities Engineering Specialist II         0028 A         1.0         63,404         1.0         65,289           Public Utilities Analyst IV         0027 A         1.0         56,521         1.0         59,301           Chief Field Investigator         0024 A         1.0         42,960         1.0         45,637           Public Utilities Analyst II         0022 A         1.0         43,340         1.0         44,643 <tr< td=""><td>Public Utilities Admin. &amp; Operations Officer</td><td>0138 A</td><td>1.0</td><td>83,088</td><td>1.0</td><td>85,483</td></tr<>	Public Utilities Admin. & Operations Officer	0138 A	1.0	83,088	1.0	85,483
Associate Administrator, Operations $0136$ A $1.0$ $86,117$ $1.0$ $88,672$ Assoc: Public Util. Admin - Cable TV (Leg) $0136$ A $1.0$ $77,736$ $1.0$ $79,972$ Assoc: Public Utilities Adm for Motor Carriers $0134$ A $1.0$ $68,899$ $1.0$ $74,166$ Assistant to Chief Public Utilities Accountant $0033$ A $1.0$ $82,896$ $1.0$ $85,317$ Senior Legal Counsel $0033$ A $4.0$ $288,318$ $4.0$ $300,297$ Legal Counsel $0032$ A $1.0$ $55,834$ $1.0$ $59,608$ Chief of Information and Public Relations $0129$ A $1.0$ $68,273$ $1.0$ $70,237$ Public Utilities Engineering Specialist II $0028$ A $4.0$ $226,509$ $4.0$ $233,953$ Principal Auditor $0024$ A $1.0$ $63,404$ $1.0$ $65,221$ $1.0$ $59,301$ Chief Field Investigator $0024$ A $1.0$ $42,960$ $1.0$ $45,637$ Public Utilities Analyst IV $0022$ A $1.0$ $50,629$ $1.0$ $44,643$ Metrologist Inspector $0022$ A $1.0$ $43,340$ $1.0$ $44,643$ Metrologist Inspector $0020$ A $2.0$ $72,178$ $2.0$ $74,725$ Information Service Technician $0016$ A $1.0$ $43,643$ $1.0$ $43,443$ Consumer Agent $0016$ A $1.0$ $33,488$ $1.0$ $34,473$ Subtoal $357$ $$2,172,996$ $35.7$ $$2,258,905$ Unca	Chief Financial Analyst	0138 A	1.0	93,325	1.0	96,069
Assoc. Public Util. Admin - Cable TV (Leg)       0136 A       1.0       77,736       1.0       79,972         Assoc. Public Utilities Adm for Motor Carriers       0134 A       1.0       68,899       1.0       74,166         Assistant to Chief Public Utilities Accountant       0034 A       1.0       82,896       1.0       85,317         Senior Legal Counsel       0033 A       4.0       288,318       4.0       300,297         Legal Counsel       0032 A       1.0       55,834       1.0       59,608         Chief of Information and Public Relations       0129 A       1.0       68,273       1.0       70,237         Public Utilities Analyst IV       0027 A       1.0       63,404       1.0       65,289         Public Utilities Analyst IV       0027 A       1.0       63,404       1.0       65,289         Public Utilities Analyst IV       0027 A       1.0       63,404       1.0       45,637         Public Utilities Analyst II       0022 A       1.0       43,340       1.0       44,643         Metrologist Inspector       0022 A       1.0       43,340       1.0       44,643         Compliance Inspector       0020 A       1.0       43,042       1.0       44,313 <tr< td=""><td>Deputy Chief of Legal Services</td><td>0137 A</td><td>0.7</td><td>64,889</td><td>0.7</td><td>69,280</td></tr<>	Deputy Chief of Legal Services	0137 A	0.7	64,889	0.7	69,280
Assoc. Public Utilities Adm for Motor Carriers0134 A1.068,8991.074,166Assistant to Chief Public Utilities Accountant0034 A1.082,8961.085,317Senior Legal Counsel0134 A1.072,4181.074,498Rate Analyst V0033 A4.0288,3184.0300,297Legal Counsel0032 A1.055,8341.059,608Chief of Information and Public Relations0129 A1.053,7991.078,699Senior Reg. Cable TV Analyst-SM0028 A4.0226,5094.0233,953Principal Auditor0028 A1.063,4041.065,289Public Utilities Engineering Specialist II0028 A1.063,4041.065,289Public Utilities Analyst IV0027 A1.056,5211.059,301Chief Consumer Agent0024 A1.049,8161.053,261Chief Field Investigator0022 A1.043,3401.044,643Metrologist Inspector0022 A1.043,3401.044,643Consumer Agent0016 A1.039,9751.044,535Information Service Technician III0020 A1.033,4881.034,473Subtotal35,7\$2,172,99635,7\$2,258,905Unclassified35,7\$2,172,99635,7\$2,258,905Cierk Secretary0016 A1.0139,9751.041,535Senior Word Processing	Associate Administrator, Operations	0136 A	1.0	86,117	1.0	88,672
Assistant to Chief Public Utilities Accountant0034 A1.082,8961.085,317Senior Legal Counsel0134 A1.072,4181.074,498Rate Analyst V0033 A4.0288,3184.0300,297Legal Counsel0032 A1.055,8341.059,608Chief of Information and Public Relations0129 A1.068,2731.070,237Public Utilities Engineering Specialist II0028 A4.0226,5094.0233,953Principal Auditor0028 A1.066,5211.059,301Chief Consumer Agent0024 A1.049,8161.053,261Chief Field Investigator0022 A1.043,3401.044,643Metrologist Inspector0022 A1.043,3401.044,643Metrologist Inspector0020 A2.072,1782.074,725Information Service Technician III0020 A1.043,0421.044,313Consumer Agent0016 A1.039,9751.041,535Senior Word Processing Typist0012 A1.033,4881.034,473SubtotalUnclassifiedAdministrator, Division of Public Util. & Car.0847 A1.0128,0541.0132,284Chairman (PUC)0842 A1.0106,9341.0132,2841.034,473Subtotal0337 A1.096,0041.093,818	Assoc. Public Util. Admin - Cable TV (Leg)	0136 A	1.0	77,736	1.0	79,972
$\begin{array}{llllllllllllllllllllllllllllllllllll$	Assoc. Public Utilities Adm for Motor Carriers	0134 A	1.0	68,899	1.0	74,166
Rate Analyst V0033 A4.0288,3184.0300,297Legal Counsel0032 A1.055,8341.059,608Chief of Information and Public Relations0129 A1.053,7991.058,699Senior Reg. Cable TV Analyst-SM0029 A1.068,2731.070,237Public Utilities Engineering Specialist II0028 A4.0226,5094.0233,953Principal Auditor0028 A1.063,4041.065,289Public Utilities Analyst IV0027 A1.056,5211.059,301Chief Consumer Agent0024 A1.049,8161.053,261Chief Field Investigator0022 A1.043,3401.044,643Metrologist Inspector0020 A2.072,1782.074,725Information Service Technician III0020 A1.043,0421.044,313Consumer Agent0016 A1.039,9751.041,535Senior Word Processing Typist0012 A1.033,4881.034,473UnclassifiedUnclassifiedAdministrative Assistant0847 A1.0128,0541.0132,284Chairman (PUC)0849 A1.0106,9341.0110,05038,18Commissioner (PUC)0839 A1.091,0851.093,818Principle Policy Associate0837 A1.096,0041.098,845Administrative Assistan	Assistant to Chief Public Utilities Accountant	0034 A	1.0	82,896	1.0	85,317
$\begin{array}{c c c c c c c c c c c c c c c c c c c $	Senior Legal Counsel	0134 A	1.0	72,418	1.0	74,498
$\begin{array}{c} \mbox{Chief of Information and Public Relations} & 0129 \ A & 1.0 & 53,799 & 1.0 & 58,699 \\ \mbox{Senior Reg. Cable TV Analyst-SM} & 0029 \ A & 1.0 & 68,273 & 1.0 & 70,237 \\ \mbox{Public Utilities Engineering Specialist II} & 0028 \ A & 4.0 & 226,509 & 4.0 & 233,953 \\ \mbox{Principal Auditor} & 0028 \ A & 1.0 & 63,404 & 1.0 & 65,289 \\ \mbox{Public Utilities Analyst IV} & 0027 \ A & 1.0 & 56,521 & 1.0 & 59,301 \\ \mbox{Chief Consumer Agent} & 0024 \ A & 1.0 & 42,960 & 1.0 & 45,637 \\ \mbox{Public Utilities Analyst II} & 0022 \ A & 1.0 & 42,960 & 1.0 & 45,637 \\ \mbox{Public Utilities Analyst II} & 0022 \ A & 1.0 & 50,629 & 1.0 & 52,120 \\ \mbox{Compliance Inspector} & 0022 \ A & 1.0 & 50,629 & 1.0 & 52,120 \\ \mbox{Compliance Inspector} & 0020 \ A & 2.0 & 72,178 & 2.0 & 74,725 \\ \mbox{Information Service Technician III} & 0020 \ A & 1.0 & 43,042 & 1.0 & 44,313 \\ \mbox{Consumer Agent} & 0018 \ A & 3.0 & 123,679 & 3.0 & 127,545 \\ \mbox{Information Service Technician} & 0016 \ A & 1.0 & 36,783 & 1.0 & 37,862 \\ \mbox{Clerk Secretary} & 0016 \ A & 1.0 & 33,488 & 1.0 & 34,473 \\ \mbox{Subtotal} & & 35.7 & \$2,172,996 & 35.7 & \$2,258,905 \\ \mbox{Unclassified} & & & & & & & & & & & & & & & & & & &$	Rate Analyst V	0033 A	4.0	288,318	4.0	300,297
$\begin{array}{c ccccccccccccccccccccccccccccccccccc$	Legal Counsel	0032 A	1.0	55,834	1.0	59,608
Public Utilities Engineering Specialist II0028 A4.0226,5094.0233,953Principal Auditor0028 A1.063,4041.065,289Public Utilities Analyst IV0027 A1.056,5211.059,301Chief Consumer Agent0024 A1.049,8161.053,261Chief Field Investigator0024 A1.042,9601.045,637Public Utilities Analyst II0022 A1.043,3401.044,643Metrologist Inspector0022 A1.050,6291.052,120Compliance Inspector0020 A2.072,1782.074,725Information Service Technician III0020 A1.043,0421.044,313Consumer Agent0018 A3.0123,6793.0127,545Information Service Technician0016 A1.036,7831.037,862Clerk Secretary0016 A1.039,9751.041,535Senior Word Processing Typist0012 A1.0128,0541.0132,284Chairman (PUC)0842 A1.0106,9341.0110,050Commissioner (PUC)0839 A2.0174,4742.0182,656Executive Counsel0837 A1.091,0851.093,818Principle Policy Associate0837 A1.053,5121.053,5116Administrative Assistant0820 A1.050,1571.051,631Administrative Assistant	Chief of Information and Public Relations	0129 A	1.0	53,799	1.0	58,699
$\begin{array}{c c c c c c c c c c c c c c c c c c c $	Senior Reg. Cable TV Analyst-SM	0029 A	1.0	68,273	1.0	70,237
Public Utilities Analyst IV0027 A1.0 $56,521$ 1.0 $59,301$ Chief Consumer Agent0024 A1.0 $49,816$ 1.0 $53,261$ Chief Field Investigator0024 A1.0 $42,960$ 1.0 $45,637$ Public Utilities Analyst II0022 A1.0 $43,340$ 1.0 $44,643$ Metrologist Inspector0022 A1.0 $50,629$ 1.0 $52,120$ Compliance Inspector0020 A2.0 $72,178$ 2.0 $74,725$ Information Service Technician III0020 A1.0 $43,042$ 1.0 $44,313$ Consumer Agent0016 A1.0 $36,783$ 1.0 $37,862$ Clerk Secretary0016 A1.0 $39,975$ 1.0 $41,535$ Senior Word Processing Typist0012 A1.0 $33,488$ 1.0 $34,473$ <b>Unclassified</b> Administrator, Division of Public Util. & Car. $0847$ A1.0 $128,054$ 1.0 $132,284$ Commissioner (PUC) $0839$ A2.0 $174,474$ 2.0 $182,656$ Executive Counsel $0839$ A1.0 $91,085$ 1.0 $93,818$ Principle Policy Associate $0837$ A1.0 $66,004$ 1.0 $98,845$ Administrative Assistant0129 A1.0 $53,512$ 1.0 $55,116$ Administrative Assistant0822 A1.0 $53,512$ 1.0 $55,116$ Administrative Assistant0821 A1.0 $50,383$ 1.0 $51,873$	Public Utilities Engineering Specialist II	0028 A	4.0	226,509	4.0	233,953
$\begin{array}{c c} \mbox{Chief Consumer Agent} & 0024 \mbox{ A} & 1.0 & 49,816 & 1.0 & 53,261 \\ \mbox{Chief Field Investigator} & 0024 \mbox{ A} & 1.0 & 42,960 & 1.0 & 45,637 \\ \mbox{Public Utilities Analyst II} & 0022 \mbox{ A} & 1.0 & 43,340 & 1.0 & 44,643 \\ \mbox{Metrologist Inspector} & 0022 \mbox{ A} & 1.0 & 50,629 & 1.0 & 52,120 \\ \mbox{Compliance Inspector} & 0020 \mbox{ A} & 2.0 & 72,178 & 2.0 & 74,725 \\ \mbox{Information Service Technician III} & 0020 \mbox{ A} & 1.0 & 43,042 & 1.0 & 44,313 \\ \mbox{Consumer Agent} & 0018 \mbox{ A} & 3.0 & 123,679 & 3.0 & 127,545 \\ \mbox{Information Service Technician} & 0016 \mbox{ A} & 1.0 & 36,783 & 1.0 & 37,862 \\ \mbox{Clerk Secretary} & 0016 \mbox{ A} & 1.0 & 39,975 & 1.0 & 41,535 \\ \mbox{Senior Word Processing Typist} & 0012 \mbox{ A} & 1.0 & 33,488 & 1.0 & 34,473 \\ \mbox{Subtotal} & \mbox{35.7} & \mbox{$$2,172,996$} & \mbox{35.7} & $$$$$$$$$$$$$$$$$$$$$$$$$$$$$$$$$$$$$	Principal Auditor	0028 A	1.0	63,404	1.0	65,289
$\begin{array}{c c c c c c c c c c c c c c c c c c c $	Public Utilities Analyst IV	0027 A	1.0	56,521	1.0	59,301
Public Utilities Analyst II $0022 A$ $1.0$ $43,340$ $1.0$ $44,643$ Metrologist Inspector $0022 A$ $1.0$ $50,629$ $1.0$ $52,120$ Compliance Inspector $0020 A$ $2.0$ $72,178$ $2.0$ $74,725$ Information Service Technician III $0020 A$ $1.0$ $43,042$ $1.0$ $44,313$ Consumer Agent $0018 A$ $3.0$ $123,679$ $3.0$ $127,545$ Information Service Technician $0016 A$ $1.0$ $36,783$ $1.0$ $37,862$ Clerk Secretary $0016 A$ $1.0$ $39,975$ $1.0$ $41,535$ Senior Word Processing Typist $0012 A$ $1.0$ $33,488$ $1.0$ $34,473$ <b>Subtotal</b> $35.7$ $\$2,172,996$ $35.7$ $\$2,258,905$ UnclassifiedCurclassifiedAdministrator, Division of Public Util. & Car. $0847 A$ $1.0$ $128,054$ $1.0$ $132,284$ Chairman (PUC) $0839 A$ $2.0$ $174,474$ $2.0$ $182,656$ Executive Counsel $0839 A$ $1.0$ $91,085$ $1.0$ $93,818$ Principle Policy Associate $0837 A$ $1.0$ $96,004$ $1.0$ $98,845$ Administrative Assistant $0129 A$ $1.0$ $53,512$ $1.0$ $55,116$ Administrative Assistant $0821 A$ $1.0$ $50,157$ $1.0$ $51,631$ Administrative Assistant $0820 A$ $1.0$ $50,383$ $1.0$ $51,873$	Chief Consumer Agent	0024 A	1.0	49,816	1.0	53,261
Metrologist Inspector $0022$ A $1.0$ $50,629$ $1.0$ $52,120$ Compliance Inspector $0020$ A $2.0$ $72,178$ $2.0$ $74,725$ Information Service Technician III $0020$ A $1.0$ $43,042$ $1.0$ $44,313$ Consumer Agent $0018$ A $3.0$ $123,679$ $3.0$ $127,545$ Information Service Technician $0016$ A $1.0$ $36,783$ $1.0$ $37,862$ Clerk Secretary $0016$ A $1.0$ $39,975$ $1.0$ $41,535$ Senior Word Processing Typist $0012$ A $1.0$ $33,488$ $1.0$ $34,473$ <b>Unclassified</b> <	Chief Field Investigator	0024 A	1.0	42,960	1.0	45,637
$\begin{array}{c ccccccccccccccccccccccccccccccccccc$	Public Utilities Analyst II	0022 A	1.0	43,340	1.0	44,643
$\begin{tabular}{ c c c c c c c c c c c c c c c c c c c$	Metrologist Inspector	0022 A	1.0	50,629	1.0	52,120
$\begin{array}{c ccccccccccccccccccccccccccccccccccc$	Compliance Inspector	0020 A	2.0	72,178	2.0	74,725
$\begin{array}{c c c c c c c c c c c c c c c c c c c $	Information Service Technician III	0020 A	1.0	43,042	1.0	44,313
$\begin{array}{cccccccc} \mbox{Clerk Secretary} & 0016 \mbox{ A} & 1.0 & 39,975 & 1.0 & 41,535 \\ \mbox{Senior Word Processing Typist} & 0012 \mbox{ A} & 1.0 & 33,488 & 1.0 & 34,473 \\ \mbox{Subtotal} & 35.7 & \$2,172,996 & 35.7 & \$2,258,905 \\ \hline \\ \mbox{Unclassified} & & & & & & & & & & & & & & \\ \mbox{Administrator, Division of Public Util. & Car. & 0847 \mbox{ A} & 1.0 & 128,054 & 1.0 & 132,284 \\ \mbox{Chairman (PUC)} & 0842 \mbox{ A} & 1.0 & 106,934 & 1.0 & 110,050 \\ \mbox{Commissioner (PUC)} & 0839 \mbox{ A} & 2.0 & 174,474 & 2.0 & 182,656 \\ \mbox{Executive Counsel} & 0839 \mbox{ A} & 1.0 & 91,085 & 1.0 & 93,818 \\ \mbox{Principle Policy Associate} & 0837 \mbox{ A} & 1.0 & 65,349 & 1.0 & 72,025 \\ \mbox{Administrative Assistant} & 0129 \mbox{ A} & 1.0 & 53,512 & 1.0 & 55,116 \\ \mbox{Administrative Assistant} & 0821 \mbox{ A} & 1.0 & 50,157 & 1.0 & 51,631 \\ \mbox{Administrative Assistant} & 0820 \mbox{ A} & 1.0 & 50,383 & 1.0 & 51,873 \\ \end{tabular}$	Consumer Agent	0018 A	3.0	123,679	3.0	127,545
Senior Word Processing Typist Subtotal $0012$ A $35.7$ $1.0$ $32,172,996$ $33,488$ $35.7$ $1.0$ $32,258,905$ Unclassified $35.7$ $$2,172,996$ $35.7$ $$2,258,905$ Unclassified $1.0$ $128,054$ $1.0$ $1.0$ $132,284$ $1.0$ Administrator, Division of Public Util. & Car. Chairman (PUC) $0847$ A $0842$ A $1.0$ $1.0$ $106,934$ $1.0$ $1.0$ $132,284$ $1.0$ Commissioner (PUC) $0842$ A $0839$ A $2.0$ $174,474$ $2.0$ $2.0$ $182,656$ Executive Counsel $0839$ A $0839$ A $1.0$ $91,085$ $1.0$ $93,818$ Principle Policy Associate Administrative Assistant $0129$ A $0822$ A $1.0$ $65,349$ $50,157$ $1.0$ $55,116$ Administrative Assistant Administrative Assistant $0821$ A $1.0$ $50,157$ $50,383$ $1.0$ $51,873$	Information Service Technician	0016 A	1.0	36,783	1.0	37,862
Subtotal35.7\$2,172,99635.7\$2,258,905UnclassifiedAdministrator, Division of Public Util. & Car.0847 A1.0128,0541.0132,284Chairman (PUC)0842 A1.0106,9341.0110,050Commissioner (PUC)0839 A2.0174,4742.0182,656Executive Counsel0839 A1.091,0851.093,818Principle Policy Associate0837 A1.096,0041.098,845Administrative Assistant0129 A1.065,3491.072,025Administrative Assistant0822 A1.053,5121.055,116Administrative Assistant0821 A1.050,1571.051,631Administrative Assistant0820 A1.050,3831.051,873	Clerk Secretary	0016 A	1.0	39,975	1.0	41,535
UnclassifiedAdministrator, Division of Public Util. & Car.0847 A1.0128,0541.0132,284Chairman (PUC)0842 A1.0106,9341.0110,050Commissioner (PUC)0839 A2.0174,4742.0182,656Executive Counsel0839 A1.091,0851.093,818Principle Policy Associate0837 A1.096,0041.098,845Administrative Assistant0129 A1.065,3491.072,025Administrative Assistant0821 A1.050,1571.051,631Administrative Assistant0820 A1.050,3831.051,873	Senior Word Processing Typist	0012 A	1.0	33,488	1.0	34,473
Administrator, Division of Public Util. & Car.0847 A1.0128,0541.0132,284Chairman (PUC)0842 A1.0106,9341.0110,050Commissioner (PUC)0839 A2.0174,4742.0182,656Executive Counsel0839 A1.091,0851.093,818Principle Policy Associate0837 A1.096,0041.098,845Administrative Assistant0129 A1.065,3491.072,025Administrative Assistant0821 A1.050,1571.051,631Administrative Assistant0820 A1.050,3831.051,873	Subtotal		35.7	\$2,172,996	35.7	\$2,258,905
Administrator, Division of Public Util. & Car.0847 A1.0128,0541.0132,284Chairman (PUC)0842 A1.0106,9341.0110,050Commissioner (PUC)0839 A2.0174,4742.0182,656Executive Counsel0839 A1.091,0851.093,818Principle Policy Associate0837 A1.096,0041.098,845Administrative Assistant0129 A1.065,3491.072,025Administrative Assistant0821 A1.050,1571.051,631Administrative Assistant0820 A1.050,3831.051,873						
Chairman (PUC)0842 A1.0106,9341.0110,050Commissioner (PUC)0839 A2.0174,4742.0182,656Executive Counsel0839 A1.091,0851.093,818Principle Policy Associate0837 A1.096,0041.098,845Administrative Assistant0129 A1.065,3491.072,025Administrative Assistant0822 A1.053,5121.055,116Administrative Assistant0821 A1.050,1571.051,631Administrative Assistant0820 A1.050,3831.051,873	Unclassified					
Commissioner (PUC)0839 A2.0174,4742.0182,656Executive Counsel0839 A1.091,0851.093,818Principle Policy Associate0837 A1.096,0041.098,845Administrative Assistant0129 A1.065,3491.072,025Administrative Assistant0822 A1.053,5121.055,116Administrative Assistant0821 A1.050,1571.051,631Administrative Assistant0820 A1.050,3831.051,873	Administrator, Division of Public Util. & Car.	0847 A	1.0	128,054	1.0	132,284
Executive Counsel0839 A1.091,0851.093,818Principle Policy Associate0837 A1.096,0041.098,845Administrative Assistant0129 A1.065,3491.072,025Administrative Assistant0822 A1.053,5121.055,116Administrative Assistant0821 A1.050,1571.051,631Administrative Assistant0820 A1.050,3831.051,873	Chairman (PUC)	0842 A	1.0	106,934	1.0	110,050
Principle Policy Associate0837 A1.096,0041.098,845Administrative Assistant0129 A1.065,3491.072,025Administrative Assistant0822 A1.053,5121.055,116Administrative Assistant0821 A1.050,1571.051,631Administrative Assistant0820 A1.050,3831.051,873	Commissioner (PUC)	0839 A	2.0	174,474	2.0	182,656
Administrative Assistant0129 A1.065,3491.072,025Administrative Assistant0822 A1.053,5121.055,116Administrative Assistant0821 A1.050,1571.051,631Administrative Assistant0820 A1.050,3831.051,873	Executive Counsel	0839 A	1.0	91,085	1.0	93,818
Administrative Assistant0822 A1.053,5121.055,116Administrative Assistant0821 A1.050,1571.051,631Administrative Assistant0820 A1.050,3831.051,873	Principle Policy Associate	0837 A	1.0	96,004	1.0	98,845
Administrative Assistant0821 A1.050,1571.051,631Administrative Assistant0820 A1.050,3831.051,873	Administrative Assistant	0129 A	1.0	65,349	1.0	72,025
Administrative Assistant         0820 A         1.0         50,383         1.0         51,873	Administrative Assistant	0822 A	1.0	53,512	1.0	55,116
	Administrative Assistant	0821 A	1.0	50,157	1.0	51,631
Subtotal 10.0 \$815,952 10.0 \$848,298	Administrative Assistant	0820 A	1.0	50,383	1.0	51,873
	Subtotal		10.0	\$815,952	10.0	\$848,298

## **Public Utilities Commission**

		F	Y 2007	F	Y 2008
	Grade	FTE	Cost	FTE	Cost
Overtime			9,100		9,100
Turnover			(21,932)		-
<b>Total Salaries</b>		45.7	\$2,976,116	45.7	\$3,116,303
Benefits					
Retirement			545,935		645,365
Medical			415,982		487,364
FICA			224,697		235,944
Retiree Health			94,353		114,798
Payroll Accrual			15,722		17,502
<b>Total Salaries and Benefits</b>		45.7	\$4,272,805	45.7	\$4,617,276
Cost Per FTE Position			93,497		101,034
Statewide Benefit Assessment			112,747		121,180
Retroactive Payment			150,696		-
Payroll Costs		45.7	\$4,536,248	45.7	\$4,738,456
Purchased Services					
Design and Engineering Services			21,550		21,550
Building and Grounds Maintenance			38,257		38,257
Legal Services			192,963		192,963
Management and Consultant Services			967,047		967,047
Clerical and Temporary Services			99,000		99,000
Total			\$1,318,817		\$1,318,817
<b>Total Personnel</b>		45.7	\$5,855,065	45.7	\$6,057,273
Distribution by Source of Funds					
General Revenue		5.0	412,997	5.0	437,729
Federal Funds		0.9	86,939	0.9	89,009
Restricted Receipts		39.8	5,355,129	39.8	5,530,535
Total: All Funds		45.7	\$5,855,065	45.7	\$6,057,273

## **Rhode Island Commission on Women**

		FY	2007	FY	2008
	<b>Grade</b>	FTE	Cost	FTE	Cost
Unclassified					
Director, Project Management	0830A	1.0	61,239	1.0	66,102
Subtotal		1.0	\$61,239	1.0	\$66,102
<b>Total Salaries</b>		1.0	\$61,239	1.0	\$66,102
Benefits					
Retirement			11,268		13,729
Medical			4,432		5,259
FICA			4,685		5,057
Retiree Health			1,898		2,400
Payroll Accrual			309		373
<b>Total Salaries and Benefits</b>		1.0	\$83,831	1.0	\$92,920
Cost Per FTE Position			83,831		92,920
Statewide Benefit Assessment			2,327		2,578
Payroll Costs		1.0	\$86,158	1.0	\$95,498
Total Personnel		1.0	\$86,158	1.0	\$95,498
<b>Distribution by Source of Funds</b> General Revenue		1.0	86,158	1.0	95,498
<b>Total: All Funds</b>		1.0	\$86,158	1.0	\$95,498

This page was intentionally left blank.

# **Human Services**

## **Office of Health and Human Services**

		F	Y 2007	F	Y 2008
	<b>Grade</b>	FTE	Cost	FTE	Cost
Unclassified					
Secretary of Health and Human Services	0949KF	1.0	148,944	1.0	153,388
Assoc. Director, Management and Budget	0143A	1.0	114,436	1.0	117,843
Admin. Family and Adult Services	0141A	1.0	90,866	1.0	93,591
Chief Health Program Evaluator	0137A	1.0	87,469	1.0	90,062
Implementation Aide	0122A	1.0	48,384	1.0	49,836
Subtotal		5.0	\$490,099	5.0	\$504,720
Overtime			6,500		-
<b>Total Salaries</b>		5.0	\$496,599	5.0	\$504,720
Benefits					
Retirement			90,178		104,831
Medical			60,237		69,092
FICA			33,087		34,369
Retiree Health			15,189		18,322
Payroll Accrual			2,582		2,828
<b>Total Salaries and Benefits</b>		5.0	\$697,872	5.0	\$734,162
Cost Per FTE Position			139,574		146,832
Statewide Benefit Assessment			18,625		19,684
Payroll Costs		5.0	\$716,497	5.0	\$753,846
Purchased Services					
Medical Services			1,400,000		1,875,000
Training and Educational Services			58,406		58,406
Information Technology			355,065		271,034
Management and Consultant Services			762,236		3,582,063
Total			\$2,575,707		\$5,786,503
<b>Total Personnel</b>		5.0	\$3,292,204	5.0	\$6,540,349

## **Office of Health and Human Services**

		FY 2007		FY 2008	
	Grade	FTE	Cost	FTE	Cost
Distribution by Source of Funds					
General Revenue		1.7	297,018	2.0	310,738
Federal Funds		0.5	2,579,337	-	5,784,063
Restricted Receipts		2.8	415,849	3.0	445,548
<b>Total: All Funds</b>		5.0	\$3,292,204	5.0	\$6,540,349

## Department of Children, Youth and Families Agency Summary

		FY 2007	FY 2008		
	FTE	Cost	FTE	Cost	
Distribution by Category					
Classified	744.0	43,400,375	786.0	46,593,847	
Unclassified	45.0	3,239,161	53.0	3,747,706	
Overtime		4,026,300		2,526,702	
Program Reduction		-	(29.0)	(1,462,952)	
Turnover		(1,905,784)		(1,706,445)	
<b>Total Salaries</b>	789.0	\$48,760,052	810.0	\$49,698,858	
Benefits					
Retirement		8,243,437		9,793,038	
Medical		7,005,316		9,088,559	
FICA		3,767,969		3,922,509	
Retiree Health		1,369,108		1,669,626	
Holiday Pay		421,196		267,997	
Payroll Accrual		251,615		276,352	
<b>Total Salaries and Benefits</b>	789.0	\$69,818,693	810.0	\$74,716,939	
Cost Per FTE Position		88,490		92,243	
Workers Compensation		4,797		4,797	
Statewide Benefit Assessment		1,704,378		1,840,482	
Retroactive Payment		1,538,150		90,551	
Payroll Costs	789.0	\$73,066,018	810.0	\$76,652,769	
Purchased Services					
Medical Services		518,830		518,830	
Design and Engineering Services		603,517		378,519	
Training and Educational Services		775,800		640,800	
Buildings and Grounds Maintenance		3,965		3,965	
Legal Services		130,053		130,053	
Management and Consultant Services		3,606,745		3,109,043	
Clerical and Temporary Services		518,869		518,869	
Contract Services		115,304		115,304	
University/College Services		2,143,170		2,170,553	

## Department of Children, Youth and Families Agency Summary

		FY 2007	FY 2008		
Total	FTE	<u>Cost</u> \$8,416,253	FTE	<u>Cost</u> \$7,585,936	
Total Personnel	789.0	\$81,482,271	810.0	\$84,238,705	
Distribution by Source of Funds					
General Revenue	575.1	58,946,616	593.9	60,061,499	
Federal Funds	208.7	22,037,953	216.1	24,177,206	
Restricted Receipts	5.2	497,702	-	-	
<b>Total: All Funds</b>	789.0	\$81,482,271	810.0	\$84,238,705	

## Department of Children, Youth and Families Central Management

			FY 2007	$\mathbf{F}$	Y 2008
	<u>Grade</u>	FTE	Cost	FTE	Cost
Classified					
Chief, Financial Management (DCYF)	0143 A	1.0	99,874	1.0	102,870
Chief of Staff (DCYF)	0142 A	1.0	109,139	1.0	112,400
Administrator, Operations Management	0141A	1.0	82,948	1.0	89,763
Assoc. Director, Legal Services (DCYF)	0141 A	1.0	101,683	1.0	104,904
Administrator, Financial Mgmt. (DCYF)	0139 A	1.0	95,545	1.0	98,379
Deputy Director for Legal Services	0137 A	1.0	88,085	1.0	92,149
Asst. Admin., Family & Children's Services	0A35 A	1.0	77,080	1.0	79,392
Asst. Admin., Comm & Planning Services	0135 A	1.0	71,737	1.0	73,889
Implementation Director, Policy & Program	0135 A	1.0	90,723	1.0	98,103
Senior Legal Counsel	0134 A	9.0	655,515	9.0	681,633
Chief Human Services Business Officer	0A33 A	1.0	66,302	1.0	68,291
Principal Human Svcs. Policy & Systems Spec.	0A30 A	1.0	74,183	1.0	76,408
Senior Quality Control Review Supervisor	AA30A	1.0	78,802	1.0	81,166
Principal Human Services Business Officer	0A28 A	4.0	248,508	4.0	255,963
Senior Human Services Policy & Systems Spec.	0A28 A	1.0	76,098	1.0	78,381
Social Service Analyst	0A28 A	1.0	70,232	1.0	72,339
Social Service Analyst	0A27 A	5.0	351,089	5.0	299,264
Senior Human Services Business Officer	0A25 A	2.0	91,123	2.0	93,857
Human Services Policy & Systems Specialist	0A24 A	4.0	225,828	4.0	232,603
Records Analyst	0324 A	1.0	53,453	1.0	55,025
Social Caseworker II	0A24 A	1.0	58,336	1.0	60,086
Implementation Aide	0322 A	3.0	130,638	3.0	137,203
Eligibility Technician	0321 A	4.0	175,464	4.0	184,322
Principal Preaudit Clerk	0321 A	1.0	30,981	1.0	32,474
Supervising Preaudit Clerk	0321 A	1.0	39,109	1.0	40,282
Property Control & Supply Officer	0317 A	1.0	41,773	1.0	43,373
Customer Service Specialist I	0315 A	3.0	99,244	3.0	103,496
Principal Preaudit Clerk	0314 A	4.0	132,886	4.0	138,790
Principal Clerk Typist	0112 A	1.0	32,680	1.0	33,660
Senior Word Processing Typist	0312 A	3.0	100,125	3.0	103,819
Central Mail Room Clerk	0311 G	1.0	36,049	1.0	37,130
Storekeeper	0311 G	1.0	38,389	1.0	39,541
Subtotal		63.0	\$3,723,621	63.0	\$3,800,955

## Department of Children, Youth and Families Central Management

			FY 2007	F	Y 2008
	<b>Grade</b>	FTE	Cost	FTE	Cost
Unclassified					
Director, Dept. of Children, Youth & Families	0953 KF	1.0	141,701	1.0	145,952
Deputy Director, (DCYF)	0148A	1.0	107,676	1.0	110,906
Executive Director, Administration (DCYF)	0848 A	1.0	147,426	1.0	151,848
Associate Director, Child Welfare	0844 A	1.0	129,119	1.0	132,968
Executive Assistant	0833 A	1.0	71,910	1.0	74,067
Confidential Secretary	0822 A	1.0	52,613	1.0	54,975
Subtotal		6.0	\$650,445	6.0	\$670,716
Turnover			(135,962)		(64,950)
<b>Total Salaries</b>		69.0	\$4,238,104	69.0	\$4,406,721
Benefits					
Retirement			780,208		915,265
Medical			627,747		765,550
FICA			314,840		327,555
Retiree Health			134,887		163,417
Payroll Accrual			22,740		24,790
<b>Total Salaries and Benefits</b>		69.0	\$6,118,526	69.0	\$6,603,298
Cost Per FTE Position			88,674		95,700
Workers' Compensation			4,383		4,383
Statewide Benefits Assessment			162,262		171,863
Retroactive Payment			152,191		-
Payroll Costs		69.0	\$6,437,362	69.0	\$6,779,544
Purchased Services					
Medical Services			2,450		2,450
Training and Educational Services			1,500		1,500
Building and Grounds Maintenance			680		680
Legal Services			100,000		100,000
Management and Consultant Services			1,561,371		1,561,371

# Department of Children, Youth and Families Central Management

			FY 2007	F	Y 2008
	<u>Grade</u>	FTE	Cost	FTE	Cost
Clerical and Temporary Services			30,000		30,000
University and College Services			1,367,391		1,394,776
Total			\$3,063,392		\$3,090,777
<b>Total Personnel</b>		69.0	\$9,500,754	69.0	\$9,870,321
Distribution by Source of Funds					
General Revenue		42.4	5,834,143	41.3	5,904,169
Federal Funds		26.6	3,666,611	27.7	3,966,152
<b>Total: All Funds</b>		69.0	\$9,500,754	69.0	\$9,870,321

#### Department of Children, Youth and Families Children's Behavioral Health Services

		FY 2007		FY 2008		
	<u>Grade</u>	FTE	Cost	FTE	Cost	
Classified						
Admin. Family & Children's Services	0139 A	1.0	94,548	1.0	97,274	
Asst. Admin. Family & Children's Services	0A35 A	1.0	92,810	1.0	95,594	
Community Services Coordinator	0A34 A	3.0	275,762	3.0	284,035	
Professional Services Coordinator	0034 A	2.0	169,579	2.0	174,666	
Educational Services Coordinator (DCYF)	0133 A	1.0	55,860	1.0	60,477	
Project Coordinator (Positive Ed. Partnerships	0A33 A	1.0	54,495	1.0	56,130	
Project Coordinator, Family Preservation	0A33 A	1.0	94,727	1.0	97,569	
Caseworker Supervisor II	0A28 A	1.0	44,958	1.0	46,307	
Clinical Psychologist	0A27 A	1.0	76,731	1.0	79,033	
Clinical Social Worker	0A27 A	5.0	340,150	5.0	350,355	
Implementation Aide	0122 A	1.0	41,685	1.0	44,533	
Senior Word Processing Typist	0312 A	1.0	36,659	1.0	37,820	
Subtotal		19.0	\$1,377,964	19.0	\$1,423,793	
Unclassified						
Assistant Director Behavioral Health Ed	0844 A	1.0	112,148	1.0	115,512	
Subtotal		1.0	\$112,148	1.0	\$115,512	
Turnover			(207,451)		(102,436)	
<b>Total Salaries</b>		20.0	\$1,282,661	20.0	\$1,436,869	
Benefits			226.012		200,120	
Retirement			236,012		298,438	
Medical			148,339		209,704	
FICA			97,108		109,524	
Retiree Health			39,747		52,161	
Payroll Accrual			6,953		8,122	
<b>Total Salaries and Benefits</b>		20.0	\$1,810,820	20.0	\$2,114,818	
Cost Per FTE Position			90,541		105,741	
Statewide Benefit Assessment			48,745		56,035	

#### Department of Children, Youth and Families Children's Behavioral Health Services

		FY 2007		FY 2008	
	<u>Grade</u>	FTE	Cost	FTE	Cost
Retroactive Payment			143,614		-
Payroll Costs		20.0	\$2,003,179	20.0	\$2,170,853
Purchased Services					
Medical Services			516,380		516,380
Design and Engineering Services			45,645		45,645
Training and Educational Services			342,761		342,761
Management and Consultant Services			43,610		43,610
Clerical and Temporary Services			57,462		57,462
Total			\$1,005,858		\$1,005,858
<b>Total Personnel</b>		20.0	\$3,009,037	20.0	\$3,176,711
Distribution by Source of Funds					
General Revenue		15.7	2,369,234	13.5	2,142,811
Federal Funds		4.3	639,803	6.5	1,033,900
<b>Total: All Funds</b>		20.0	\$3,009,037	20.0	\$3,176,711

#### **Department of Children, Youth and Families Juvenile Correctional Services**

		I	FY 2007		I	FY 2008
	<u>Grade</u>	FTE	Cost	-	FTE	Cost
Classified						
Superintendent (RI Training School)	0145 A	1.0	124,012		1.0	127,708
Clinical Director, Psychologist	0141 A	1.0	94,721		1.0	97,452
Deputy Super. Prgs. (RI Training School)	0140 A	2.0	171,167		2.0	185,101
Administrator, Juvenile Corrections	0139 A	1.0	85,659		1.0	94,043
Probation & Parole Supervisor	0C33 A	5.0	428,332		5.0	440,994
Program Director	0J31 A	6.0	396,985		6.0	416,063
Senior Probation & Parloe Counselor	0C31 A	1.0	82,367		1.0	84,792
Probation & Parole Officer II	0C29 A	37.0	2,549,054		37.0	2,685,984
Clinical Social Worker	0J27 A	8.0	426,203	(1)	10.0	545,273
Probation & Parole Officer I	0C27 A	4.0	229,833		4.0	236,728
School Social Worker	0J27 A	-	-	(1)	1.0	49,197
Intake/Dischange Coordinator	0326 A	-	-	(1)	1.0	47,696
Major Discipline Reviewer (RI Training Schoo	0326 A	-	-	(1)	1.0	47,696
Senior Community Development Training Spe	0326 A	1.0	48,109		1.0	51,266
Shift Coordinator, (RI Training School)	0326 A	5.0	278,833	(1)	8.0	436,075
Senior Human Services business Officer	0A25 A	-	-	(1)	1.0	45,931
Principal Community Program Liaison Worker	0324 A	1.0	50,715		1.0	54,375
Supervising Nurse (RI Training School)	0923 A	-	-	(1)	1.0	60,402
Implementation Aide	0322 A	2.0	99,242		2.0	102,778
Juvenile Program Worker	0322 A	112.0	4,993,756	(1)	140.0	6,320,414
Registered Nurse B	0921 A	2.0	124,564		2.0	134,714
Registered Nurse A	0920 A	2.0	121,939	(1)	5.0	282,202
Juvenile Probation & Parole Svcs. Tech.	0C18 A	3.0	135,422		3.0	139,314
Principal Cook	0318 A	1.0	47,397		1.0	48,819
Data Control Clerk	0315 A	2.0	64,805		2.0	68,435
Senior Cook	0315 A	3.0	116,595		3.0	121,960
Senior Laundry Worker	0312 A	1.0	38,786		1.0	39,950
Senior Word Processing Typist	0312 A	2.0	60,324		2.0	63,327
Senior Clerk Stenographer	0310 A	1.0	36,169		1.0	37,245
Cook's Helper	0309 A	4.0	125,659		4.0	131,382
Senior Clerk Typist	0309 A	1.0	34,695		1.0	36,259
Subtotal		209.0	\$10,965,343		250.0	\$13,233,575
Unclassified						
Principal	0840 A	1.0	109,949		1.0	113,247
Asst Principal, Youth Correctional Ed	0835 U	2.0	161,856		2.0	166,711

#### **Department of Children, Youth and Families Juvenile Correctional Services**

		FY 2007		FY 2008		Y 2008
	<b>Grade</b>	FTE	Cost	-	FTE	Cost
School Psychologist	0002 A	1.0	71,868	(1)	2.0	132,605
Guidance Counselor	0001 A	-	-	(1)	1.0	40,314
Teacher Academic	0001 A	19.0	1,227,410	(1)	24.0	1,506,115
Teacher, Academic/Diagnostic Class Teacher	0001 A	1.0	67,803	(1)	2.0	139,674
Teacher Academic - Health Nurse	0001 A	1.0	55,201		1.0	56,857
Teacher Academic - Industrial Arts	0001 A	1.0	65,164		1.0	67,119
Teacher Academic (Special Ed.)	0001 A	9.0	513,908		9.0	529,325
Teacher (Home Economics)	0001 A	1.0	67,803		1.0	69,837
Teacher (Industrial Arts)	0001 A	1.0	67,803		1.0	69,837
Teacher (Physical Education)	0001 A	1.0	67,803		1.0	69,837
Subtotal		38.0	\$2,476,568		46.0	\$2,961,478
Overtime			1,832,395			222,728
Turnover			(391,119)			(1,046,005)
Program Reduction (Reduce Detention Center l	Population)	-	-		(4.0)	(207,946)
Program Reduction (Eliminate Youth 18 and O	-	-	-		(25.0)	(1,255,006)
<b>Total Salaries</b>		247.0	\$14,883,187		267.0	\$13,908,824
Benefits						
Retirement			2,445,516			2,848,497
Medical			2,514,221			2,907,184
FICA			1,106,411			1,154,129
Retiree Health			414,033			453,982
Holiday Pay			349,233			194,243
Payroll Accrual			75,915			91,161
<b>Total Salaries and Benefits</b>		247.0	\$21,788,516		267.0	\$21,558,020
Cost Per FTE Position			88,213			80,742
Workers Compensation			414			414
Statewide Benefit Assessment			505,049			535,598
Retroactive Payment			110,400			90,551

#### **Department of Children, Youth and Families Juvenile Correctional Services**

		FY 2007		F	'Y 2008
<u>(</u>	<u>Grade</u>	FTE	Cost	FTE	Cost
Payroll Costs		247.0	\$22,404,379	267.0	\$22,184,583
Purchased Services					
Training and Educational Services			430,039		295,039
Design and Engineering Services			107,736		82,736
Legal Services			23,160		23,160
Management and Consultant Services			575,922		78,220
Clerical and Temporary Services			180,744		180,744
Other Contract Services			47,088		47,088
Total			\$1,364,689		\$706,987
Total Personnel		247.0	\$23,769,068	267.0	\$22,891,570
Distribution by Source of Funds					
General Revenue		238.1	22,912,072	261.9	22,524,544
Federal Funds		3.7	359,294	5.1	367,026
Resticted Receipts		5.2	497,702	-	-
Total: All Funds		247.0	\$23,769,068	267.0	\$22,891,570

### Department of Children, Youth and Families Child Welfare

		FY 2007		FY 2008	
	<u>Grade</u>	FTE	Cost	FTE	Cost
Classified					
Regional Director (DCYF)	0141A	3.0	301,528	3.0	316,717
Administrator, Family & Children's Services	0139A	1.0	92,193	1.0	94,910
Chief Child Protective Investigator	0139 A	1.0	82,464	1.0	84,937
Administrator Child Protective Services	0138 A	1.0	104,639	1.0	109,810
Asst. Admin., Family & Children's Services	0A35 A	2.0	185,350	2.0	190,911
Chief Case Work Supervisor	0A34 A	6.0	559,408	6.0	575,288
Community Services Coordinator	0A34 A	1.0	83,371	1.0	85,872
Project Coordinator, CASSP	0A33A	1.0	89,540	1.0	92,226
Chief Human Svcs. Policy Sys. Specialist	0A32 A	1.0	84,076	1.0	86,598
Substance Abuse Coordinator	0132 A	1.0	67,071	1.0	71,256
Supervisor, Child Protective Investigations	0A31 A	13.0	991,086	13.0	1,018,295
Clinical Training Specialist	0A30 A	5.0	401,756	5.0	413,809
Principal Human Serv Policy & Systems Spec	0A30 A	1.0	77,139	1.0	79,453
Senior Case Work Supervisor	0A30 A	2.0	166,740	2.0	171,742
Casework Supervisor II	0A28 A	51.0	3,680,895	51.0	3,791,322
Principal Resource Specialist	0A28 A	2.0	158,758	2.0	165,960
Regional Director	0A28 A	1.0	95,353	1.0	98,214
Sr. Human Svcs. Policy & Syst. Specialist	0A28 A	1.0	77,013	1.0	79,323
Child Protective Investigator	0A26 A	68.0	4,563,473	68.0	4,700,377
Senior Resource Specialist	0A28 A	4.0	282,397	4.0	290,869
Social Caseworker II	0A24 A	233.0	12,944,053	233.0	13,280,321
Child Support Technician	0322A	23.0	1,033,401	23.0	1,075,297
Implementation Aide	0322A	1.0	43,849	1.0	47,420
Jr. Human Svcs. Policy & Syst. Specialist	0A22 A	1.0	97,526	2.0	100,452
Social Case Worker	0A22 A	1.0	58,951	1.0	60,720
Human Services Facility Inspector	0A17 A	3.0	135,063	3.0	139,115
Clerk Secretary	0B16 A	4.0	146,963	4.0	156,118
Customer Service Specialist I	0315 A	3.0	106,676	3.0	111,762
Clerk Secretary	0312 A	1.0	36,324	1.0	37,414
Senior Word Processing Typist	0312 A	17.0	586,391	17.0	609,016
Subtotal		453.0	\$27,333,447	454.0	\$28,135,524
Overtime			2,193,905		2,303,974
Turnover			(1,171,252)		(493,054)
<b>Total Salaries</b>		453.0	\$28,356,100	454.0	\$29,946,444

### Department of Children, Youth and Families Child Welfare

		FY 2007		I	FY 2008	
	<b>Grade</b>	FTE	Cost	FTE	Cost	
Benefits						
Retirement			4,781,701		5,730,838	
Medical			3,715,009		5,206,121	
FICA			2,249,610		2,331,301	
Retiree Health			780,441		1,000,066	
Holiday Pay			71,963		73,754	
Payroll Accrual			146,007		152,279	
<b>Total Salaries and Benefits</b>		453.0	\$40,100,831	454.0	\$44,440,803	
Cost Per FTE Position			88,523		97,887	
Statewide Benefit Assessment			988,322		1,076,986	
Retroactive Payment			1,131,945		-	
Payroll Costs		453.0	\$42,221,098	454.0	\$45,517,789	
Purchased Services						
Training and Educational Services			1,500		1,500	
Design and Engineering Services			450,136		250,138	
Building and Grounds Maintenance			3,285		3,285	
Legal Services			6,893		6,893	
Management and Consultant Services			1,425,842		1,425,842	
Clerical and Temporary Services			250,663		250,663	
Other Contract Services			68,216		68,216	
University and College Services			775,779		775,777	
Total			\$2,982,314		\$2,782,314	
<b>Total Personnel</b>		453.0	\$45,203,412	454.0	\$48,300,103	
Distribution by Source of Funds						
General Revenue		278.9	27,831,167	277.2	29,489,975	
Federal Funds		174.1	17,372,245	176.8	18,810,128	
<b>Total: All Funds</b>		453.0	\$45,203,412	454.0	\$48,300,103	

# **Department of Elderly Affairs**

		FY 2007		F	Y 2008
	<u>Grade</u>	FTE	Cost	FTE	Cost
Classified					
Associate Director	141	2.0	207,371	2.0	216,003
Assistant Director of Finance & Contract M	141	1.0	104,190	1.0	107,305
Assistant Admin Comm & Plan Services	135	1.0	78,174	0.0	_ (1)
Chief Program Development	134	5.0	355,489	5.0	367,350
Coord Comm Plan & Development	134	1.0	80,277	1.0	82,970
Chief HS Business Officer	133	1.0	67,782	1.0	70,672
Legal Counsel	132	1.0	54,924	1.0	56,577
Programming Services Officer	131	2.0	129,832	2.0	134,673
Principal Resource Specialist	328	3.0	183,150	3.0	188,963
Sr. Human Services Policy & Systems Spec	B28	1.0	67,214	1.0	69,222
Clinical Social Worker	B27	1.0	63,136	1.0	65,030
Human Services Program Planner	327	3.0	162,356	3.0	168,641
Sr. Housing Specialist	326	1.0	56,184	1.0	57,835
Fiscal Management Officer	B26	1.0	62,296	1.0	64,133
Social Caseworker II	B24	6.0	337,071	6.0	348,868
Pr Comm Pgm Liason Worker	324	1.0	54,206	1.0	55,806
Customer Service Specialist III	323	3.0	140,574	3.0	144,499
Sr. Comm. Program Liaison Worker	322	1.0	49,876	1.0	51,361
Program Analyst	322	1.0	49,938	1.0	51,424
Resource Specialist	322	1.0	50,023	1.0	51,509
Social Caseworker	B22	2.0	89,005	2.0	92,944
System Support Tech II	321	1.0	41,722	1.0	47,006
Customer Service Specialist II	319	1.0	43,510	1.0	45,148
Chief Clerk	B16	1.0	44,116	1.0	53,566
Customer Service Specialist I	B16	1.0	39,170	1.0	40,345
Data Control Clerk	315	1.0	37,618	1.0	39,540
Telephone Operator	310	2.0	66,714	2.0	69,669
Subtotal		46.0	\$2,715,918	45.0	\$2,741,059
Unclassified					
Director	944	1.0	95,387	1.0	98,249
Asst Administrative Officer	821	1.0	54,719	1.0	57,691
Subtotal		2.0	\$150,106	2.0	\$155,940
Turnover			-		(3,149)
<b>Total Salaries</b>		48.0	\$2,866,024	47.0	\$2,893,850

# **Department of Elderly Affairs**

			FY 2007	FY 2008		
	<b>Grade</b>	FTE	Cost	FTE	Cost	
Benefits						
Retirement			526,727		601,308	
Medical			461,153		525,332	
FICA			216,262		220,345	
Retiree Health			88,933		104,973	
Payroll Accrual			15,118		16,175	
<b>Total Salaries and Benefits</b>		48.0	\$4,174,217	47.0	\$4,361,983	
Cost Per FTE Position			86,963		92,808	
Statewide Benefit Assessment			108,926		113,786	
Payroll Costs		48.0	\$4,283,143	47.0	\$4,475,769	
Purchased Services						
Medical Services			106,408		107,539	
Design and Engineering Services			480		480	
Training and Educational Services			2,857		2,857	
Management and Consultant Services			79,622		70,653	
Total			\$189,367		\$181,529	
<b>Total Personnel</b>		48.0	\$4,472,510	47.0	\$4,657,298	
Distribution by Source of Funds						
General Revenue		28.2	2,628,675	29.1	2,878,325	
Federal Funds		19.8	1,843,835	17.9	1,778,973	
Total: All Funds		48.0	\$4,472,510	47.0	\$4,657,298	

# Department of Health Agency Summary

	FY 2007		FY 2008		
	FTE	Cost	FTE	Cost	
Distribution by Category					
Classified	454.0	27,605,875	451.6	28,666,739	
Unclassified	11.6	941,089	12.6	1,053,184	
Overtime		162,250		162,250	
Program Reduction		-	(6.5)	(411,781)	
Turnover		(1,183,723)		(794,871)	
<b>Total Salaries</b>	465.6	27,525,491	457.7	28,675,521	
Benefits					
Retirement		5,034,835		5,922,207	
Medical		4,557,498		5,136,384	
FICA		2,105,698		2,193,680	
Retiree Health		947,733		1,077,322	
Holiday Pay		18,142		2,750	
Payroll Accrual		142,634		150,990	
<b>Total Salaries and Benefits</b>	465.6	\$40,332,031	457.7	\$43,158,854	
Cost Per FTE Position		86,626		94,295	
Statewide Benefit Assessment		1,039,798		1,112,019	
Retroactive Payment		265,685		-	
Payroll Costs	465.6	\$41,637,514	457.7	\$44,270,873	
Purchased Services					
Medical Services		783,862		487,650	
Design and Engineering Services		1,974,343		1,559,565	
Training and Educational Services		5,258,581		4,753,851	
Buildings and Grounds Maintenance		21,900		21,900	
Information Technology		507,672		662,672	
Legal Services		154,000		159,000	
Management and Consultant Services		999,949		882,575	

# Department of Health Agency Summary

	FY	¥ 2007	FY 2008		
	FTE	Cost	FTE	Cost	
Clerical and Temporary Services		2,591,470		2,911,882	
Other Contract Services		116,771		116,771	
University and College Services		199,998		199,998	
Total		\$12,608,546		\$11,755,864	
<b>Total Personnel</b>	465.6	\$54,246,060	457.7	\$56,026,737	
Distribution by Source of Funds					
General Revenue	235.1	23,110,911	230.7	23,717,144	
Federal Funds	183.5	25,781,411	179.8	26,352,199	
Restricted Receipts	47.0	5,321,285	47.2	5,931,718	
Other Funds	-	32,453	-	25,676	
<b>Total: All Funds</b>	465.6	\$54,246,060	457.7	\$56,026,737	

### Department of Health Central Management

		FY 2007		FY	2008
	<u>Grade</u>	FTE	Cost	FTE	Cost
Classified					
Deputy Director of Health	0145 A	1.0	124,809	1.0	128,509
Associate Dir of Health (Health Policy)	0143 A	0.3	21,667	0.3	22,284
Asst Director of Health (Comm Affairs)	0141 A	1.0	103,505	1.0	107,960
Administrator-Management Services	0139 A	1.0	82,464	1.0	84,937
Systems Administrator	0139 A	1.0	94,458	1.0	97,237
Administrator, Financial Management	0137 A	1.0	65,917	1.0	70,374
Chief Health Program Evaluator	0137 A	3.9	300,062	3.9	311,197
Chief, Office of Special Projects	0137 A	2.0	147,729	2.0	153,615
Deputy Chief of Legal Services	0137 A	0.8	66,057	0.8	68,038
Health Program Administrator	0135 A	1.8	141,297	1.8	147,898
Chief, Program Development	0134 A	1.0	61,262	1.0	65,953
Health Policy Analyst	0133 A	1.0	75,954	1.0	79,593
Senior Public Health Epidemiologist	0133 A	0.7	49,187	0.7	50,616
Chief Human Services Business Officer	0133 A	1.0	72,936	1.0	77,003
Public Health Epidemiologist	0133 A	1.5	90,342	1.5	94,005
Programming Services Officer	0131 A	1.0	55,205	1.0	62,335
Assistant Health Program Administrator	0131 A	1.0	57,479	1.0	62,085
Sr. Public Health Promotion Specialist	0131 A	2.0	135,684	2.0	143,475
Principal Systems Analyst	0329 A	0.8	52,607	0.8	54,163
Prin. Comm. Development Trng Specialist	0129 A	0.8	57,690	0.8	61,370
Senior Human Services Policy & Syst Spec.	0128 A	5.0	277,039	5.0	288,663
Chief Implementation Aide	0328 A	1.0	62,061	1.0	63,923
Programmer/Analyst I	0328 A	1.0	60,665	1.0	62,474
Principal Program Analyst	0328 A	1.0	62,310	1.0	64,140
Principal Research Technician	0327 A	1.0	60,442	1.0	62,237
Coordinator of Library Services	0325 A	1.0	50,527	1.0	51,981
Sr. Comm. Prog. Liaison Worker	0122 A	0.8	40,438	0.8	41,630
Implementation Aide	0322 A	1.0	45,270	1.0	47,917
Program Analyst	0322 A	1.0	48,140	1.0	49,567
Human Services Business Officer	0322 A	3.6	150,311	3.6	159,242
Data Entry Unit Supervisor	0321 A	1.0	52,434	1.0	53,983
Information Services Technician II	0320 A	1.0	41,355	1.0	43,092
Assistant Records Analyst	0319 A	3.0	134,236	3.0	138,750
Senior Teller	0318 A	1.0	43,339	1.0	45,423
Executive Assistant	0118 A	1.0	33,410	1.0	35,150
Chief Clerk	0316 A	1.4	58,066	1.4	61,390
Data Control Clerk	0315 A	1.0	31,926	1.0	33,473
Genealogical Clerk	0314 A	5.0	170,680	5.0	176,881
Principal Preaudit Clerk	0314 A	2.2	71,702	2.2	75,195

### Department of Health Central Management

		FY 2007		F	Y 2008
	Grade	FTE	Cost	FTE	Cost
Offset Pressperson	0312 A	1.0	37,439	1.0	38,562
Senior Word Processing Typist	0312 A	0.3	8,959	0.3	9,366
Senior Clerk Typist	0309 A	1.0	33,793	1.0	35,504
Subtotal		59.9	\$3,430,853	59.9	\$3,581,190
Unclassified					
Chief Medical Examiner	0965F	0.1	11,910	0.1	14,721
Director of Health	0955KF	1.0	139,047	1.0	143,220
Deputy Chief of Staff/Policy	0845 A	1.0	121,898	1.0	125,554
Administrative Assistant	825	1.0	60,281	1.0	62,090
Senior Administrative Aide	0821 A	1.0	52,138	1.0	53,687
Confidential Secretary	0817 A	2.0	89,469	2.0	92,106
Subtotal		6.1	\$474,743	6.1	\$491,378
Total Payroll		66.0	\$3,905,596	66.0	\$4,072,568
Overtime			20,000		20,000
Turnover			(167,185)		(156,485)
<b>Total Salaries</b>		66.0	\$3,758,411	66.0	\$3,936,083
Benefits					
Retirement			687,876		813,371
Medical			645,195		747,531
FICA			279,734		293,201
Retiree Health			115,320		143,171
Payroll Accrual			23,966		31,752
<b>Total Salaries and Benefits</b>		66.0	\$5,510,502	66.0	\$5,965,109
Cost Per FTE Position			83,518		90,380
Statewide Benefit Assessment			142,061		152,730
Payroll Costs		66.0	\$5,652,563	66.0	\$6,117,839

#### **Purchased Services**

### Department of Health Central Management

		FY 2007		F	Y 2008
	<b>Grade</b>	FTE	Cost	FTE	Cost
Medical Services			8,000		-
Design and Engineering Services			332,018		461,947
Training and Educational Services			748,135		569,607
Buildings and Grounds Maintenance			2,500		2,500
Information Technology			460,000		400,000
Legal Services			7,000		12,000
Management and Consultant Services			165,177		165,177
Clerical and Temporary Services			208,746		699,288
Total			\$1,931,576		2,310,519
<b>Total Personnel</b>		66.0	\$7,584,139	66.0	\$8,428,358
Distribution by Source of Funds					
General Revenue		26.6	2,430,595	26.9	3,061,524
Federal Funds		11.0	2,424,599	10.5	2,355,168
Restricted Receipts		28.4	2,720,945	28.6	3,011,666
Other Funds		-	8,000		-
<b>Total: All Funds</b>		66.0	\$7,584,139	66.0	\$8,428,358

#### Department of Health State Medical Examiner

		FY 2007			FY 2008
	<b>Grade</b>	FTE	Cost	FTE	Cost
Classified					
Deputy Chief Medical Examiner	0252 A	1.0	130,220	1.0	134,126
Assistant Med Examiner Forensic Path.	0251 A	2.0	266,233	2.0	276,916
Senior Public Health Epidemiologist	0133 A	0.4	26,485	0.4	27,255
Medicolegal Administrator	0132 A	1.0	56,226	1.0	60,224
Senior Scene Investigator	0330 A	1.0	68,650	1.0	70,709
Scene Investigator	0328 A	4.0	219,972	4.0	229,915
Fiscal Management Officer	0326 A	1.0	52,257	1.0	55,432
Medical Examiners Agent	0320 A	3.0	88,404	3.0	93,273
Executive Assistant	0118 A	1.0	38,868	1.0	40,965
Principal Clerk Stenographer	0313 A	2.0	64,513	2.0	67,236
Subtotal		16.4	\$1,011,828	16.4	\$1,056,051
Unclassified					
Chief Medical Examiner	0965 F	0.9	146,886	0.9	148,839
Associate Executive Assistant	0826 A	1.0	59,520	1.0	61,927
Subtotal		1.9	\$206,406	1.9	\$210,766
Overtime			30,000		30,000
Turnover			(60,290)		(22,813)
<b>Total Salaries</b>		18.3	\$1,187,944	18.3	\$1,274,004
Benefits					
Retirement			213,053		258,380
Medical			182,625		214,118
FICA			78,866		85,238
Retiree Health			67,289		46,177
Holiday Pay			15,292		-
Payroll Accrual			7,454		10,157
<b>Total Salaries and Benefits</b>		18.3	\$1,752,523	18.3	\$1,888,074
Cost Per FTE Position			95,766		103,173
Statewide Benefit Assessment			44,000		48,516

### Department of Health State Medical Examiner

		FY 2007			FY 2008
	<u>Grade</u>	FTE	Cost	FTE	Cost
Payroll Costs		18.3	\$1,796,523	18.3	\$1,936,590
Purchased Services					
Medical Services			226,000		71,520
Other Contract Services			77,871		77,871
Total			\$303,871		\$149,391
<b>Total Personnel</b>		18.3	\$2,100,394	18.3	\$2,085,981
Distribution by Source of Funds					
General Revenue		17.9	1,982,013	17.9	1,961,462
Federal Funds		0.4	118,381	0.4	124,519
<b>Total: All Funds</b>		18.3	\$2,100,394	18.3	\$2,085,981

# Department of Health Family Health

		FY 2007		FY	2008	
	<u>Grade</u>	FTE	Cost	FTE	Cost	
Classified						
Chief Clinical Lab Scientist General	0371 A	1.0	60,326	1.0	66,758	
Medical Director - Family Health	0252 A	1.0	174,274	1.0	179,502	
Asst Medical Director (DOH)	0251 A	1.0	172,710	1.0	177,810	
Chief Health Program Evaluator	0137 A	2.0	177,244	2.0	183,637	
Chief - Office of Women, Inf Child (WIC)	0137 A	1.0	87,320	1.0	89,864	
Health Program Administrator	0135 A	1.0	82,252	1.0	84,670	
Asst. Administrator, Comm. Plan Svcs	0135 A	5.0	372,394	5.0	386,762	
Supervising Registered Environmental Lab	0334 A	0.3	21,187	-	-	(1)
Supervising Industrial Hygienist	0334 A	0.3	19,956	0.3	24,117	
Chief Business Management Officer	0134 A	1.0	56,480	1.0	60,443	
Princ. Public Health Promotion Specialist	0133 A	1.5	99,019	1.5	125,163	
Health Policy Analyst	0133 A	6.0	412,992	6.0	435,960	
Senior Public Health Epidemiologist	0133 A	2.0	139,415	2.0	143,418	
Public Health Epidemiologist	0331 A	0.6	37,795	0.6	45,701	
Sr. Public Health Promotion Specialist	0131 A	11.0	687,226	11.0	719,913	
Programming Services Officer	0131 A	1.0	60,000	1.0	60,000	
Senior Registered Env. Lab Scientist	0330 A	0.5	27,735	-	-	(1)
Senior Industrial Hygienist	0330 A	1.0	71,443	1.0	74,103	
Principal Systems Analyst	0329 A	0.2	12,078	0.2	14,600	
Public Health Promotion Specialist	0329 A	2.0	129,278	2.0	134,741	
Principal Community Dev. Training Spec	0129 A	3.0	167,241	3.0	177,846	
Sr Human Services Policy & Systems Spec	0128 A	2.5	133,926	2.5	164,969	
Public Health Nutritionist	0327 A	1.0	52,075	1.0	53,637	
Industrial Hygienist	0327 A	0.5	26,329	0.5	33,048	
Chief Field Investigator	0B24 A	1.0	58,373	1.0	60,100	
Principal Comm Program Liaison Worker	0324 A	1.0	46,562	1.0	47,959	
Administrative Officer	0324 A	1.0	49,277	1.0	50,739	
Comm Health Nurse Coordinator	0923 A	3.0	214,299	3.0	221,475	
Senior Accountant	0323 A	1.0	53,071	1.0	54,664	
Sr. Community Program Liaison Worker	0322 A	1.0	39,170	1.0	40,346	
Program Analyst	0322 A	1.0	45,405	1.0	46,767	
Information Services Technician II	0320 A	1.0	44,261	1.0	45,589	
Community Program Liaison Worker	0319 A	2.0	75,769	2.0	81,229	
Property Control and Supply Officer	0317 A	1.0	42,110	1.0	43,374	
Information Services Technician I	0316 A	1.0	41,353	1.0	42,586	
Clerk Secretary	0116 A	1.0	38,055	1.0	40,561	

# Department of Health Family Health

		FY 2007		FY 2008		
	<u>Grade</u>	FTE	Cost	FTE	Cost	
Fiscal Clerk	0314 A	1.0	38,158	1.0	39,286	
Principal Preaudit Clerk	0314 A	1.0	31,331	1.0	32,919	
Senior Word Processing Typist	0312 A	1.0	30,265	1.0	33,302	
Data Entry Operator	0310 A	1.0	28,465	1.0	29,745	
Subtotal		65.4	\$4,156,619	64.6	\$4,347,303	
Unclassified						
Administrative Aide	0314 A	0.6	26,218	0.6	31,679	
Administrative Aide	0311 A	1.0	38,860	1.0	40,010	
Subtotal		1.6	\$65,078	1.6	\$71,689	
Total Payroll		67.0	\$4,221,697	66.2	\$4,418,992	
Program Reduction				(0.6)	(\$42,362) <sup>(2)</sup>	
<b>Total Salaries</b>		67.0	\$4,221,697	65.6	\$4,376,630	
Benefits						
Retirement			776,793		909,026	
Medical			694,373		784,860	
FICA			326,656		338,669	
Retiree Health			130,825		158,881	
Payroll Accrual			13,719		13,259	
<b>Total Salaries and Benefits</b>		67.0	\$6,164,063	65.6	\$6,581,325	
Cost Per FTE Position			92,070		100,325	
Statewide Benefit Assessment			160,426		170,689	
Payroll Costs		67.0	\$6,324,489	65.6	\$6,752,014	
Purchased Services						
Training and Educational Services			826,414		762,030	
Information Technology			12,672		12,672	
Management and Consultant Services			195,169		174,200	

# Department of Health Family Health

		FY 2007		F	Y 2008
	<u>Grade</u>	FTE	Cost	FTE	Cost
Clerical and Temporary Services			1,617,877		1,525,396
Other Contract Services			38,900		38,900
Total			\$2,691,032		\$2,513,198
<b>Total Personnel</b>		67.0	\$9,015,521	65.6	\$9,265,212
Distribution by Source of Funds					
General Revenue		10.6	1,241,880	10.0	1,065,188
Federal Funds		48.5	6,749,179	47.7	6,975,605
Restricted Receipts		7.9	1,024,462	7.9	1,224,419
<b>Total: All Funds</b>		67.0	\$9,015,521	65.6	\$9,265,212

### Department of Health Health Services Regulation

		FY 2007		FY	2008	
	<u>Grade</u>	FTE	Cost	FTE	Cost	
Classified						
Associate Director of Health (Hlth Serv Reg)	0143 A	1.0	114,937	1.0	118,348	
Implementation Dir. for Policy & Programs	0140 A	1.0	82,539	1.0	87,631	
Chief - Div Occup & Radiological Health	0139 A	0.8	70,058	1.0	96,183	(3)
Chief - Health Profession Regulations	0139 A	1.0	86,672	1.0	89,152	
Deputy Chief of Legal Services	0137 A	2.3	185,889	2.3	194,955	
Chief Health Program Evaluator	0137 A	3.0	251,384	3.0	262,808	
State Director of Nursing Education	0137 A	1.0	73,396	1.0	75,597	
Chief, Compl Regu Sec (Pharmacy)	0335 A	2.0	140,862	2.0	145,086	
Chief, Emergency Medical Services	0135 A	1.0	82,360	1.0	84,778	
Health Policy Analyst	0133 A	7.0	485,623	7.0	504,628	
Physical Therapist (Hab. Rehab)	0332 A	2.0	120,794	2.0	126,167	
Health Economics Specialist	0131 A	1.0	54,538	1.0	58,652	
Training Coordinator (EMS)	0131 A	2.0	110,510	2.0	115,569	
Sr. Public Health Promotion Specialist	0131 A	4.5	298,966	4.5	311,547	
Public Health Promotion Specialist	0329 A	3.0	184,409	3.0	192,836	
Principal Health Facility Surveyor	0329 A	1.0	65,267	1.0	67,205	
Sr Human Svcs Policy & System Specialist	0128 A	1.0	59,883	1.0	63,923	
Public Health Nutritionist	0327 A	1.0	48,554	1.0	51,831	
Clinical Social Worker	0327 A	4.0	220,579	4.0	228,678	
Principal Nursing Care Evaluator	0926 A	1.0	92,395	1.0	95,167	
Consultant Public Health Nurse	0926 A	1.0	92,654	1.0	95,434	
Senior Health Facility Surveyor	0326 A	2.0	113,136	2.0	116,512	
Administrative Officer	0324 A	1.0	48,353	1.0	50,619	
Senior Nursing Care Evaluator	0923 A	3.0	233,309	3.0	240,298	
Health Facility Surveyor	0323 A	4.0	169,883	4.0	179,024	
Field Technician (EMS)	0323 A	1.0	40,986	1.0	44,107	
Nursing Care Evaluator	0920 A	13.0	894,891	13.0	921,738	
Information Services Technician II	0320 A	1.0	44,261	1.0	45,589	
Chief Field Inspector (Hairdressing)	0320 A	1.0	45,680	1.0	47,014	
Community Prog Liaison Worker	0319 A	1.0	39,170	1.0	40,346	
Chief Clerk	0316 A	1.6	69,794	1.6	72,163	
Health Services Regulation Licensing Aide II	0316 A	7.0	269,719	7.0	279,344	
Clerk Secretary	0116 A	1.0	43,835	1.0	45,141	
Data Control Clerk	0315 A	2.0	79,437	2.0	82,364	
Health Services Regulation Licensing Aide I	0314 A	2.0	77,732	2.0	80,534	
Senior Word Processing Typist	0312 A	1.0	29,854	1.0	31,274	

# Department of Health Health Services Regulation

		FY 2007		FY 2008		
	<u>Grade</u>	FTE	Cost	FTE	Cost	
Subtotal		83.2	\$5,122,309	83.4	\$5,342,242	
Unclassified						
Chief Administrative Officer	0966 F	1.0	149,581	1.0	154,068	
Confidential Secretary	0817 A	1.0	45,281	1.0	46,626	
Subtotal		2.0	\$194,862	2.0	\$200,694	
<b>Total Personnel</b>		85.2	5,317,171	85.4	5,542,936	
Turnover			(267,133)		(310,014)	
<b>Total Salaries</b>		85.2	\$5,050,038	85.4	\$5,232,922	
Benefits						
Retirement			929,267		1,086,879	
Medical			799,014		930,811	
FICA			399,495		420,579	
Retiree Health			156,504		189,967	
Payroll Accrual			15,086		17,057	
<b>Total Salaries and Benefits</b>		85.2	\$7,349,404	85.4	\$7,878,215	
Cost Per FTE Position			86,311		92,251	
Statewide Benefit Assessment			191,914		204,082	
Retroactive Payment			265,685		-	
Payroll Costs		85.2	\$7,807,003	85.4	\$8,082,297	
Purchased Services						
Medical Services			193,995		193,995	
Design and Engineering Services			77,221		77,221	
Training and Educational Services			1,101,240		1,101,240	
Legal Services			147,000		147,000	
Management and Consultant Services			227,505		126,632	
Clerical and Temporary Services			313,693		296,472	

# Department of Health Health Services Regulation

		FY 2007		I	FY 2008
<b>T</b> ( )	<u>Grade</u>	FTE	Cost	FTE	<u>Cost</u>
Total			\$2,060,654		1,942,560
<b>Total Personnel</b>		85.2	\$9,867,657	85.4	\$10,024,857
Distribution by Source of Funds					
General Revenue		59.7	6,011,409	60.8	6,048,785
Federal Funds		22.0	3,476,909	21.1	3,563,460
Restricted Receipts		3.5	379,339	3.5	412,612
Total: All Funds		85.2	\$9,867,657	85.4	\$10,024,857

### Department of Health Environmental Health

		FY 2007		FY	2008
	<b>Grade</b>	FTE	Cost	FTE	Cost
Classified					
Executive Director, Environmental Health	0144 A	1.0	119,901	1.0	123,456
Associate Director of Health	0143 A	0.3	30,866	0.3	31,798
Chief - Food Protection	0139 A	1.0	93,289	1.0	96,010
Pr. Environ Health Risk Assess. Toxicologist	0139 A	1.0	93,675	1.0	96,398
Chief - Occupational & Radiological Health	0139 A	0.3	23,353	0.3	24,054
Chief - Division of Drinking Water Quality	0139 A	1.0	93,675.0	1.0	96,398
Chief Health Program Evaluator	0137 A	1.0	69,914.0	1.0	72,045
Quality Assurance Officer	0335 A	0.4	28,547	0.4	30,397
Asst. Administrator, Comm. Plan Services	0135 A	1.0	66,568	1.0	70,370
Supervising Sanitary Engineer	0135 A	1.0	77,276	1.0	83,015
Environ Health Risk Assess. Toxicologist	0135 A	1.0	82,841	1.0	85,326
Chief Environmental Health Food Specialist	0135 A	1.0	83,619	1.0	86,087
Supervising Radiological Health Specialist	0334 A	0.9	70,975	0.9	73,104
Supervising Industrial Hygienist	0334 A	2.8	217,119	2.8	223,633
Principal Sanitary Engineer	0333 A	1.0	57,025	1.0	58,735
Supervising Environmental Health Food Spec	0333 A	4.0	300,052	4.0	311,097
Health Policy Analyst	0133 A	1.0	58,933	1.0	63,387
Chief Sanitarian	0133 A	1.0	69,703	1.0	75,862
Prin. Public Health Promotion Specialist	0133 A	0.5	32,110	0.5	34,296
Senior Sanitary Engineer	0331 A	2.0	126,490	2.0	132,980
Public Health Epidemiologist	0331 A	0.4	24,092	0.4	24,814
Compliance Eval. Standard Officer	0131 A	2.0	128,440	2.0	134,224
Sr. Public Health Promotion Specialist	0131 A	3.0	173,721	3.0	184,797
Radiological Health Specialist	0330 A	2.0	116,989	2.0	120,499
Sr. Industrial Hygienist	0330 A	1.9	122,144	1.9	126,590
Sr. Environmental Health Food Specialist	0330 A	2.0	126,115	2.0	132,249
Sr. Environmental Specialist	0330 A	2.0	109,893	2.0	116,268
Prin. Comm. Develop. Training Specialist	0329 A	1.0	56,990	1.0	58,699
Senior Human Services Policy & Sys Spec	0128 A	1.0	56,962	1.0	58,595
Engineer Tech IV Natural Resources	0327 A	2.0	107,917	2.0	111,108
Environmental Health Food Specialist	0327 A	9.0	482,748	9.0	508,613
Industrial Hygienist	0327 A	11.5	623,835	11.5	642,550
Senior Sanitarian (Water Supply SW)	0326 A	2.0	106,628	2.0	109,827
Fiscal Management Officer	0326 A	1.0	53,742	1.0	55,806
Environmental Scientist	0326 A	3.0	153,952	3.0	160,515
Sanitarian	0323 A	1.0	40,825	1.0	43,233

### Department of Health Environmental Health

		FY 2007		F	Y 2008
	<b>Grade</b>	FTE	Cost	FTE	Cost
Environmental Health Food Inspector	0323 A	2.0	82,546	2.0	85,022
Sr. Comm. Prog. Liaison Worker	0322 A	1.0	50,173	1.0	51,663
Executive Assistant	0118 A	1.0	39,103	1.0	40,244
Chief Clerk	0316 A	2.0	87,236	2.0	90,376
Health Services Regulation Licensing Aide II	0316 A	2.0	71,319	2.0	75,390
Principal Preaudit Clerk	0314 A	0.8	29,231	0.8	30,095
Senior Word Processing Typist	0312 A	1.0	30,245	1.0	31,858
Subtotal		77.8	\$4,670,777	77.8	4,861,483
Program Reduction			-	(5.9)	(369,419) (4)
Turnover			(276,844)		(76,768)
<b>Total Salaries</b>		77.8	\$4,393,933	71.9	4,415,296
Benefits					
Retirement			808,452		917,060
Medical			807,493		824,087
FICA			334,624		342,935
Retiree Health			230,360		198,894
Payroll Accrual			25,757		19,391
<b>Total Salaries and Benefits</b>		77.8	\$6,600,619	71.9	6,717,663
Cost Per FTE Position			84,841		93,431
Statewide Benefit Assessment			166,958		172,194
Payroll Costs		77.8	\$6,767,577	71.9	6,889,857
Purchased Services					
Medical Services			169,885		169,885
Design and Engineering Services			618,209		363,209
Training and Educational Services			576,753		580,576
Information Technology			35,000		250,000

### Department of Health Environmental Health

		FY 2007		FY 2008	
	<b>Grade</b>	FTE	Cost	FTE	Cost
Management and Consultant Services			10,787		10,787
Clerical and Temporary Services			380,359		332,631
Total			\$1,790,993		1,707,088
<b>Total Personnel</b>		77.8	\$8,558,570	71.9	8,596,945
Distribution by Source of Funds					
General Revenue		44.3	4,071,895	39.8	3,981,023
Federal Funds		26.3	3,290,136	24.9	3,332,901
Restricted Receipts		7.2	1,196,539	7.2	1,283,021
Total: All Funds		77.8	\$8,558,570	71.9	8,596,945

### Department of Health Health Laboratories

FY 2007	2007 FY 2008	
Grade FTE	Cost FTE	Cost
Classified		
Assoc Director of Health (Labs) 0143 A 1.0 9	1.0	101,296
Chief Clin Lab Scientist Ph Microbiology 0139 A 1.0 9	95,807 1.0	98,642
Chief Registered Environmental Lab Scientist 0139 A 1.0	59,306 1.0	72,358
Chief, Forensic Sciences 0139 A 1.0 9	2,885 1.0	97,072
Virologist 0136 A 1.0 7	1.0	75,236
Molecular Biologist 0136 A 1.0 7	1.0	75,517
Quality Assurance Officer (Env. Sci.)0335 A0.64	2,821 0.6	45,595
Quality Assurance Officer (Bio. Sci.) 0335 A 1.0 8	31,001 1.0	83,375
Asst. Administrator, Comm Plan Serv 0135 A 1.0 7	1,737 1.0	73,890
Super, Forensic Sciences (Tox)0334 A1.07	9,119 1.0	83,075
Super, Forensic Sciences (Serology) 0334 A 1.0	1,249 1.0	83,623
Super, Forensic Sciences (Drug Chem)0334 A1.08	61,704 1.0	84,125
Super, Registered Environmental Lab Sci. 0334 A 3.8 28	36,158 3.5	275,595 (1)
Super, Clin. Lab Scientist (Pub Hlth MIC) 0334 A 2.5 18	31,271 2.5	192,731
Super Clin Lab Sci (Pub Health Chem)0334 A1.07	1.0	81,152
Principal Clinical Lab Sci. (Pub Hlth Chem) 0332 A 1.0 7	1,011 1.0	73,131
Principal Registered Environ Lab Scientist 0332 A 1.0 7	1.0	75,516
Principal Forensic Sci. (Racing Chem) 0332 A 1.0 7	1.0	77,752
Principal Forensic Scientist (Serology) 0332 A 1.0 7	1.0	72,732
Principal Forensic Scientist (Drug Chem) 0332 A 1.0 7	1,118 1.0	74,363
Pr. Clin Lab Scientist (Ph Micro) 0332 A 2.0 13	2.0	139,001
Snr Clinical Lab Scientist (Pub Hlth MIC)0330 A3.018	39,035 3.0	195,755
Senior Forensic Scientist0330 A4.025	9,438 4.0	269,092
Snr Clinical Lab Scientist (Pub Hlth Chem) 0330 A 1.0 5	1.0	60,122
Senior Registered Environ Lab Scientist 0330 A 7.5 47	7.0	462,969 (1)
Sr Human Svcs Policy & Systems Specialist 0328 A 2.0 11	3,125 2.0	118,730
Registered Environmental Lab Scientist0327 A3.015	34,472 3.0	160,895
Clin Lab Scientist (Pub Hlth MIC)0327 A6.028	6.0	300,871
Forensic Scientist0327 A1.05	9,921 1.0	61,648
Environmental Laboratory Scientist0326 A1.04	0,058 1.0	42,557
Supervisor of Lab Central Services0326 A1.04	3,640 1.0	44,950
Forensic Scientist Associate0326 A2.010	01,374 2.0	105,786
Supervisor Breath Analysis Program0324 A1.05	52,046 1.0	53,784
Clinical Laboratory Technician 0320 A 6.6 29	6.6	305,018
Inspector Breath Analysis 0320 A 1.0 3	88,658 1.0	41,206
Assistant Business Management Officer 0319 A 1.0 4	4,167 1.0	45,776

### Department of Health Health Laboratories

		FY 2007		FY 2008	
	<b>Grade</b>	FTE	Cost	FTE	Cost
Executive Assistant	0118 A	1.0	37,755	1.0	39,102
Data Control Clerk	0315 A	1.0	40,401	1.0	41,605
Asst. Supervising Data Entry Operator	0314 A	1.0	38,301	1.0	39,451
Fiscal Clerk	0314 A	1.0	31,639	1.0	33,378
Laboratory Assistant	0314 A	4.0	140,959	4.0	147,116
Principal Clerk Stenographer	0313 A	1.0	38,592	1.0	39,741
Data Entry Operator	0310 A	1.0	34,333	1.0	35,895
Public Service Assistant	0308 A	2.0	69,158	2.0	71,233
Subtotal		79.0	\$4,605,421	78.2	\$4,752,457
<b>Total Salaries</b>		79.0	\$4,605,421	78.2	\$4,752,457
Overtime			112,250		112,250
Turnover			(312,006)		(228,791)
<b>Total Salaries</b>		79.0	\$4,405,665	78.2	\$4,635,916
Benefits					
Retirement			789,943		939,563
Medical			720,131		788,099
FICA			342,374		352,950
Retiree Health			116,464		164,220
Holiday Pay			2,850		2,750
Payroll Accrual			27,898		22,844
<b>Total Salaries and Benefits</b>		79.0	\$6,405,325	78.2	\$6,906,342
Cost Per FTE Position			81,070		88,316
Statewide Benefit Assessment			163,140		176,424
Payroll Costs		79.0	\$6,568,465	78.2	\$7,082,766
Purchased Services					
Medical Services			185,982		52,250
Design and Engineering Services			240,500		500

### Department of Health Health Laboratories

		FY 2007		FY 2008	
	Grade	FTE	Cost	FTE	Cost
Training and Educational Services			10,300		10,300
Buildings and Grounds Maintenance			19,400		19,400
Management and Consultant Services			42,000		42,000
Clerical and Temporary Services			54,550		41,850
Total			\$552,732		\$166,300
<b>Total Personnel</b>		79.0	\$7,121,197	78.2	\$7,249,066
Distribution by Source of Funds					
General Revenue		61.6	5,220,184	60.8	5,518,703
Federal Funds		17.4	1,901,013	17.4	1,730,363
<b>Total: All Funds</b>		79.0	\$7,121,197	78.2	\$7,249,066

# Department of Health Disease Prevention and Control

		FY 2007		FY 2008		
	<u>Grade</u>	FTE	Cost	FTE	Cost	
Classified						
Asst. Medical Director (DOH)	0251 A	2.0	307,431	2.0	316,551	
Associate Director of Health (Hlth Policy)	0143 A	1.5	145,129	1.5	150,399	
Chief Health Program Evaluator	0137 A	5.0	405,276	5.0	427,900	
Health Program Administrator	0135 A	0.3	19,657	0.3	21,166	
Asst Administrator, Comm Plan Services	0135 A	1.0	75,153	1.0	77,408	
Supervising Radiological Health Specialist	0334 A	0.1	7,887	0.1	8,170	
Super Clin Lab Sci (Pub Health MIC)	0334 A	0.5	39,955	0.5	41,395	
Chief Program Development	0134 A	1.0	78,159	1.0	80,484	
Health Policy Analyst	0133 A	3.0	221,048	3.0	232,260	
Sr. Public Health Epidemiologist	0133 A	1.0	69,545	1.0	72,727	
Princ. Public Hlth Promotion Specialist	0133 A	4.0	264,695	4.0	275,788	
Public Health Epidemiologist	0331 A	3.5	202,633	3.5	217,350	
Sr. Public Health Promotion Specialist	0131 A	8.9	542,791	7.9	492,883	
Senior Clinical Lab Sci. (Pub Hlth MIC)	0330 A	1.0	60,955	1.0	62,783	
Public Health Promotion Specialist	0329 A	8.0	477,854	8.0	490,367	
Sr Human Services Policy & Systems Specialist	0128 A	1.5	78,441	1.5	82,312	
Clin Lab Scientist (Public Hlth Microbiologist)	0327 A	2.0	102,613	2.0	107,662	
Disease Intervention Specialist II	0327 A	7.0	412,643	7.0	428,991	
Consultant Public Health Nurse	0926 A	2.0	164,423	2.0	170,111	
Community Health Nurse Coordinator	0923 A	6.0	428,447	6.0	443,776	
Sr. Comm. Prog. Liaison Worker	0322 A	0.2	10,110	0.2	10,473	
Clinical Laboratory Technician	0320 A	1.0	38,488	1.0	41,091	
Medical Records Technician	0320 A	1.0	46,498	1.0	47,885	
Community Program Liaison Worker	0319 A	4.0	157,513	4.0	163,503	
Assistant Business Management Officer	0319 A	1.0	44,241	1.0	45,558	
Chief Clerk	0316 A	2.0	78,735	2.0	81,854	
Clerk Secretary	0116 A	1.0	37,093	1.0	39,633	
Data Control Clerk	0315 A	1.0	34,195	1.0	36,103	
Senior Word Processing Typist	0312 A	1.8	56,460	1.8	59,430	
Subtotal		72.3	\$4,608,068	71.3	\$4,726,013	
Unclassified						
Policy Analyst	0833 A	-	-	1.0	78,657	
Turnover			(100,265)		-	

### **Department of Health Disease Prevention and Control**

		FY 2007		FY 2008		
	<u>Grade</u>	FTE	Cost	FTE	Cost	
<b>Total Salaries</b>		72.3	\$4,507,803	72.3	\$4,804,670	
Benefits						
Retirement			829,451		997,928	
Medical			708,667		846,878	
FICA			343,949		360,108	
Retiree Health			130,971		176,012	
Payroll Accrual			28,754		36,530	
<b>Total Salaries and Benefits</b>		72.3	\$6,549,595	72.3	\$7,222,126	
Cost Per FTE Position			90,589		99,891	
Statewide Benefit Assessment			171,299		187,384	
Payroll Costs		72.3	\$6,720,894	72.3	\$7,409,510	
Purchased Services						
Design and Engineering Services			706,395		656,688	
Training and Educational Services			1,995,739		1,730,098	
Management and Consultant Services			359,311		363,779	
Clerical and Temporary Services			16,245		16,245	
University and College Services			199,998		199,998	
Total			3,277,688		2,966,808	
<b>Total Personnel</b>		72.3	\$9,998,582	72.3	\$10,376,318	
Distribution by Source of Funds						
General Revenue		14.4	2,152,935	14.5	2,080,459	
Federal Funds		57.9	7,821,194	57.8	8,270,183	
Other Funds		-	24,453	-	25,676	
Total: All Funds		72.3	\$9,998,582	72.3	\$10,376,318	

# Department of Human Services Agency Summary

	FY	<b>2007</b>	FY 2008		
	FTE	Cost	FTE	Cost	
Distribution by Category					
Classified	1,110.0	55,870,180	1,113.0	58,340,163	
Unclassified	1.0	134,288	1.0	138,317	
Overtime		2,146,858		2,229,493	
Turnover		(1,085,499)		(1,090,790)	
Program Reduction			(31.0)	(1,196,138)	
Cost Allocations to Other Programs	(240.9)	(11,221,646)	(240.9)	(11,710,279)	
Cost Allocations from Other Programs	240.9	11,221,646	240.9	11,710,279	
<b>Total Salaries</b>	1,111.0	\$57,065,827	1,083.0	\$58,421,045	
Benefits					
Retirement		10,021,278		11,590,496	
Medical		11,060,764		12,776,596	
FICA		4,375,097		4,472,272	
Retiree Health		1,764,041		2,106,730	
Holiday Pay		352,955		330,621	
Payroll Accrual		279,633		303,877	
<b>Total Salaries and Benefits</b>	1,111.0	\$84,919,595	1,083.0	\$90,001,637	
Cost Per FTE Position		76,435		83,104	
Temporary and Seasonal		10,000		10,000	
Statewide Benefit Assessment		2,086,925		2,189,726	
Unemployment Compensation				447,636	
Retroactive Payment		971,652		-	
Payroll Costs	1,111.0	\$87,988,172	1,083.0	\$92,648,999	
Purchased Services					
Medical Services		0		360,000	
Design and Engineering Services		280,412		323,688	
Training and Educational Services		3,237,809		3,285,890	
Buildings and Grounds Maintenance		64,000		64,000	

# Department of Human Services Agency Summary

	F	Y 2007	FY 2008		
	FTE	Cost	FTE	Cost	
Information Technology		26,063,939		26,568,167	
Legal Services		555,000		555,000	
Management and Consultant Services		12,438,689		11,670,423	
Clerical and Temporary Services		66,342		68,322	
Other Contract Services		199,277		1,696,756	
Total		\$42,905,468		\$44,592,246	
<b>Total Personnel</b>	1,111.0	\$130,893,640	1,083.0	\$137,241,245	
Distribution by Source of Funds					
General Revenue	531.9	54,983,045	516.9	59,285,512	
Federal Funds	563.4	73,757,076	551.4	75,969,854	
Restricted Receipts	15.7	2,153,519	14.7	1,985,879	
<b>Total: All Funds</b>	1,111.0	\$130,893,640	1,083.0	\$137,241,245	

# Department of Human Services Central Management

		FY 2007		FY 2008	
	<u>Grade</u>	FTE	Cost	FTE	Cost
Classified					
Associate Director Financial Management	0144 A	2.0	218,144	2.0	241,592
Assistant Director of Legal Services	0141 A	1.0	99,427	1.0	105,866
Administrator	0139 A	2.0	185,318	2.0	192,509
Deputy Chief of Legal Services	0137 A	1.0	87,272	1.0	89,815
Assistant to the Director	0136 A	1.0	74,407	1.0	77,481
Assistant Admin. Family & Children's Srvs.	0A35 A	1.0	91,545	1.0	94,279
Senior Legal Counsel	0134 A	1.0	60,331	1.0	64,457
Chief Human Services Policy Systs Spec	0A32 A	3.0	240,117	3.0	247,258
Community Relations Liaison Officer	0132 A	1.0	76,160	1.0	78,370
Appeals Officer	0A30 A	4.0	279,490	4.0	288,282
Principal Human Srvs. Policy Systs Spec	0A30 A	4.0	273,593	4.0	287,589
Senior Quality Control Review Supervisor	0A30 A	1.0	74,294	1.0	76,499
Principal Human Services Business Officer	0A28 A	1.0	68,734	1.0	70,773
Sr. Human Services Policy Systems Spec	0A28 A	8.0	533,786	8.0	559,538
Assistant Coordinator Community Relations	0A26 A	1.0	65,694	1.0	67,665
Supervising Eligibility Technician	0A26 A	1.0	63,761	1.0	66,289
Senior Human Services Business Officer	0A25 A	1.0	56,363	1.0	58,054
Quality Control Reviewer	0A24 A	9.0	513,625	9.0	531,225
Office Manager	0A23 A	2.0	105,940	2.0	109,084
Junior Human Services Policy & Systems Spe	0A22 A	1.0	38,834	1.0	41,158
Eligibility Technician	0321 A	15.0	655,255	15.0	685,056
Legal Assistant	0119A	1.0	36,220	1.0	38,132
Chief Clerk	0A16 A	2.0	78,982	2.0	82,405
Clerk Secretary	0A16 A	1.0	43,835	1.0	45,140
Data Control Clerk	0315 A	1.0	40,584	1.0	41,787
Fiscal Clerk	0314 A	1.0	37,487	1.0	38,933
Principal Clerk-Typist	0312 A	2.0	68,707	2.0	71,244
Senior Word Processing Typist	0312 A	2.0	74,880	2.0	77,528
Reconciliation Clerk	0310 A	2.0	63,951	2.0	66,819
Senior Clerk	0308 A	1.0	34,643	1.0	36,017
Subtotal		74.0	\$4,341,379	74.0	\$4,530,844
Unclassified					
Director, Department of Human Services	0949 KF	1.0	134,288	1.0	138,317
Overtime			8,000		8,000
Turnover			(83,068)		(82,196)
Cost Allocations to Other Programs		(51.0)	(2,723,533)	(51.0)	(2,832,898)

### Department of Human Services Central Management

		FY 2007		FY 2008		
	<u>Grade</u>	FTE	Cost	FTE	Cost	
<b>Total Salaries</b>		24.0	\$1,677,066	24.0	\$1,762,067	
Benefits						
Retirement			307,108		364,320	
Medical			247,143		285,997	
FICA			123,694		129,021	
Retiree Health			53,723		65,677	
Payroll Accrual			8,494		9,484	
<b>Total Salaries and Benefits</b>		24.0	\$2,417,228	24.0	\$2,616,566	
Cost Per FTE Position			100,718		109,024	
Statewide Benefit Assessment			63,424		68,407	
Retroactive Payment			73,348		-	
Payroll Costs		24.0	\$2,554,000	24.0	\$2,684,973	
Purchased Services						
Legal Services			50,000		50,000	
Management and Consultant Services			326,537		-	
Total			\$376,537		\$50,000	
<b>Total Personnel</b>		24.0	\$2,930,537	24.0	\$2,734,973	
Distribution by Source of Funds						
General Revenue		7.4	816,518	8.4	892,377	
Federal Funds		0.9	417,722	0.9	98,731	
Restricted Receipts		15.7	1,696,297	14.7	1,743,865	
<b>Total: All Funds</b>		24.0	\$2,930,537	24.0	\$2,734,973	

### Department of Human Services Child Support Enforcement

		FY 2007		FY 2008		
	<b>Grade</b>	FTE	Cost	FTE	Cost	
Classified						
Assoc. Dir. Revenue Serv (Child Support)	0144 A	1.0	113,925	1.0	120,572	
Implementation Director-Policy & Program	0040 A	1.0	92,603	1.0	95,362	
Chief of Legal Services	0139 A	1.0	85,708	1.0	93,025	
Senior Legal Counsel	0134 A	4.0	295,563	4.0	306,585	
Legal Counsel	0132 A	6.2	416,834	6.2	431,582	
Supervising Accountant	0A31 A	1.0	67,000	1.0	69,066	
Principal HS Policy and Systems Spec.	0A30 A	2.0	147,596	2.0	152,001	
Supervisor, Family Support & Dom Rel U	0A29 A	4.0	288,400	4.0	297,708	
Programmer/Analyst I	0028 A	1.0	59,884	1.0	61,616	
Sr HS Policy & Sys Spec	0A28 A	3.0	208,973	3.0	216,855	
Child Support Administrative Officer	0325 A	8.0	409,436	8.0	424,476	
Senior Human Services Business Officer	0A25 A	1.0	56,068	1.0	60,422	
Child Support Enforcement Agent II	0322 A	26.0	1,260,880	26.0	1,301,691	
Assistant Administrative Officer	0121 A	1.0	45,586	1.0	46,954	
Accountant	0020 A	1.0	31,715	1.0	32,666	
Child Support Enforcement Agent I	0320 A	16.0	588,105	16.0	618,880	
Assistant Business Management Officer	0319 A	1.0	37,305	1.0	42,266	
Community Prog Liaison Worker	0319 A	1.0	35,008	1.0	36,905	
Legal Assistant	0319 A	1.0	45,486	1.0	46,833	
Data Control Clerk	0315 A	1.0	33,592	1.0	35,256	
Fiscal Clerk	0314 A	1.0	30,009	1.0	30,908	
Paralegal Aide	0314 A	2.0	66,739	2.0	69,293	
Senior Word Processing Typist	0312 A	3.0	96,048	3.0	99,933	
Data Entry Operator	0310 A	6.0	185,170	6.0	191,202	
Telephone Operator	0310 A	1.0	28,269	1.0	29,549	
Senior Clerk-Typist	0309 A	1.0	27,497	1.0	28,322	
Senior Clerk	0308 A	1.0	34,579	1.0	35,616	
Subtotal		96.2	\$4,787,978	96.2	\$4,975,544	
Overtime			40,000		85,000	
Turnover			(103,649)		(103,104)	
Total Salaries		96.2	\$4,724,329	96.2	\$4,957,440	
Benefits						
Retirement			861,917		1,012,006	
Medical			874,518		1,028,066	
FICA			360,215		374,412	

### Department of Human Services Child Support Enforcement

		FY 2007		FY 2008		
	<b>Grade</b>	FTE	Cost	FTE	Cost	
Retiree Health			145,166		176,881	
Payroll Accrual			23,884		26,399	
Total Salaries and Benefits		96.2	\$6,990,029	96.2	\$7,575,204	
Cost Per FTE Position			72,661		78,744	
Statewide Benefit Assessment			178,005		190,025	
Retroactive Payment			25,123		-	
Payroll Costs		96.2	\$7,193,157	96.2	\$7,765,229	
Purchased Services						
Training and Educational Services			23,529		23,529	
Legal Services			505,000		505,000	
Information Technology			1,203,141		1,156,765	
Other Contract Services			70,000		70,000	
Total			\$1,801,670		\$1,755,294	
<b>Total Personnel</b>		96.2	\$8,994,827	96.2	\$9,520,523	
Distribution by Source of Funds						
General Revenue		32.7	3,074,822	32.7	3,236,678	
Federal Funds		63.5	5,920,005	63.5	6,283,845	
<b>Total: All Funds</b>		96.2	\$8,994,827	96.2	\$9,520,523	

## Department of Human Services Individual and Family Support

		FY 2007		FY 2008		
	<u>Grade</u>	FTE	Cost	FTE	Cost	
Classified						
Associate Dir. Individual & Family Support	0143 A	1.0	110,692	1.0	114,013	
Associate Director - Program Operations	0143 A	1.0	114,195	1.0	117,602	
Administrator Family and Adult Services	0141 A	5.0	519,981	5.0	537,048	
Administrator Family and Children's Srvs	0139 A	1.0	82,464	1.0	84,937	
Assistant Administrotor Assistance Payment	0A35 A	1.0	84,359	1.0	86,890	
Assist. Admin. Family & Children's Services	0A35 A	1.0	91,545	1.0	94,279	
Deputy Administrator of Vocational Rehab.	0A35 A	3.0	265,642	3.0	276,388	
Regional Manager	0A35 A	4.0	363,207	4.0	375,694	
Chief Case Work Supervisor	0A34 A	2.0	167,119	2.0	176,103	
Asst. Administrator of Vocational Rehab.	0A32 A	2.0	165,082	2.0	170,111	
Chief Human Services Pol & Sys Spec	0A32 A	1.0	82,914	1.0	85,379	
Senior Appeals Officer	0A32 A	1.0	82,794	1.0	85,257	
Supervising Accountant	0A31 A	2.0	148,365	2.0	158,345	
Appeals Officer	0A30 A	1.0	77,054	1.0	79,342	
Principal Human Srvs Plcy & Syst Spec	0A30 A	5.0	356,362	5.0	370,998	
Senior Case Work Supervisor	0A30 A	4.0	283,935	4.0	297,238	
Supervisor Vocational Rehabilitation	0A29 A	13.0	921,741	13.0	956,861	
Casework Supervisor II	0A28 A	1.0	71,774	1.0	73,898	
Technical Support Specialist I	0A28 A	1.0	64,341	1.0	67,023	
Case Work Supervisor	0A26 A	13.0	819,050	13.0	847,970	
Senior Rehabilitation Counselor	0A26 A	8.0	529,556	8.0	546,723	
Supervising Eligibility Technician	0A26 A	25.0	1,505,643	25.0	1,590,977	
Vocational Rehabilitation Counselor II	0A26 A	10.0	613,934	10.0	645,492	
Peripatologist	0A25 A	2.0	126,629	2.0	131,070	
Rehabilitation Counselor for the Deaf	0A25 A	2.0	107,896	2.0	111,132	
Senior Human Services Business Officer	0A25 A	2.0	110,549	2.0	118,931	
Assistant Building & Grounds Officer	0A24 A	1.0	52,271	1.0	53,839	
Human Services Policy & Systems Spec	0A24 A	5.0	250,222	5.0	261,742	
Rehabilitation Counselor	0A24 A	26.0	1,422,651	26.0	1,470,081	
Social Case Worker II	0A24 A	15.0	825,746	15.0	853,506	
Vocational Rehabilitation Counselor I	0A24 A	18.0	881,907	18.0	939,130	
Office Manager	0A23 A	1.0	56,005	1.0	57,674	
Human Services Business Officer	0A22 A	4.0	198,866	4.0	207,998	
Senior Eligibility Technician	0A22 A	4.0	191,484	4.0	198,669	
Social Case Worker	0A22 A	83.0	4,169,888	83.0	4,339,698	
Eligibility Technician	0321 A	120.0	5,116,642	122.0	5,454,661 (1)	
Rehabilitation Teacher of Blind	0321 A	2.0	80,173	2.0	83,900	

## Department of Human Services Individual and Family Support

		FY 2007		FY 2008	
	<b>Grade</b>	FTE	Cost	FTE	Cost
Accountant	0320 A	1.0	46,873	1.0	48,513
Information Services Technician II	0320 A	1.0	37,819	1.0	39,889
Building Maintenance Supervisor	0318 G	1.0	40,473	1.0	41,686
Case Aide Technician	0318 A	3.0	125,937	3.0	129,693
Systems Support Technician I	0318 A	1.0	43,071	1.0	44,350
Property Control & Supply Officer	0317 A	1.0	42,641	1.0	43,906
Case Aide	0316 A	2.0	70,995	2.0	74,895
Chief Clerk	0A16 A	2.0	80,923	2.0	84,432
Clerk Secretary	0A16 A	2.0	82,640	2.0	85,311
Interpreter	0316 A	17.0	625,214	17.0	653,128
Data Control Clerk	0315 A	10.0	363,390	10.0	378,873
Supervisor, Business Enterprise Program	0315 A	2.0	73,638	2.0	76,435
Fiscal Clerk	0314 A	2.0	72,043	2.0	74,194
Senior Reconciliation Clerk	0314 A	2.0	77,816	2.0	80,962
Principal Clerk-Stenographer	0313 A	5.0	179,154	5.0	185,349
Senior Telephone Operator	0313 A	2.0	68,620	2.0	71,322
Principal Clerk-Typist	0312 A	10.0	333,366	10.0	346,932
Senior Word Processing Typist	0312 A	12.0	411,636	12.0	427,357
Central Mail Room Clerk	0311 G	1.0	36,049	1.0	37,130
Data Entry Operator	0310 A	13.0	390,496	13.0	406,565
Semi-Skilled Laborer	0310 G	2.0	70,436	2.0	72,548
Telephone Operator	0310 A	10.0	323,221	10.0	335,132
Word Processing Typist	0310 A	32.0	1,014,425	32.0	1,056,586
Senior Clerk Typist	0309 A	2.0	68,207	2.0	70,251
Laborer	0308 G	1.0	28,954	1.0	30,108
Cleaner	0307 A	1.0	34,083	1.0	35,105
Clerk	0307 A	2.0	60,690	2.0	62,884
Subtotal		531.0	\$25,915,488	533.0	\$27,114,135
Overtime			783,000		783,000
Turnover			(482,303)		(481,256)
Cost Allocation to Other Programs		(182.7)	(8,132,206)	(182.7)	(8,497,336)
Cost Allocation from Other Programs		139.0	6,644,555	139.0	6,928,626
<b>Total Salaries</b>		487.3	\$24,728,534	489.3	\$25,847,169
Benefits					
Retirement			4,405,977		5,205,828

## Department of Human Services Individual and Family Support

		FY 2007		FY 2008	
	<b>Grade</b>	FTE	Cost	FTE	Cost
Medical			4,754,703		5,660,781
FICA			1,887,332		1,972,938
Retiree Health			786,158		958,160
Payroll Accrual			122,095		135,664
<b>Total Salaries and Benefits</b>		487.3	\$36,684,799	489.3	\$39,780,540
Cost Per FTE Position			75,282		81,301
Statewide Benefit Assessment			909,931		975,773
Retroactive Payment			583,700		-
Payroll Costs		487.3	\$38,178,430	489.3	\$40,756,313
Purchased Services					
Design and Engineering Services			95,000		90,000
Training and Educational Services			1,252,810		1,257,505
Buildings and Grounds Maintenance			51,000		51,000
Information Technology			4,818,694		4,997,263
Management and Consultant Services			157,600		126,600
Clerical and Temporary Services			66,342		68,322
Other Contract Services			88,051		92,196
Total			\$6,529,497		\$6,682,886
<b>Total Personnel</b>		487.3	\$44,707,927	489.3	\$47,439,199
Distribution by Source of Funds					
General Revenue		192.2	17,423,378	203.0	19,087,300
Federal Funds		295.1	27,254,249	286.3	28,336,599
Restricted Receipts			30,300		15,300
<b>Total: All Funds</b>		487.3	\$44,707,927	489.3	\$47,439,199

### Department of Human Services Veterans' Affairs

$ \begin{array}{c c c c c c c c c c c c c c c c c c c $			FY 2007		FY 2008	
Psychiatrist IV00447 A0.674.2710.676,499Associate Director Veterans Affairs00143 A1.099,2681.0102,246Administrator RI Veterans Home00141 A1.090,8661.093,591Dirrector of General Nursing Services00140 A1.0119,7221.0123,226Physician I00738 A2.0199,6342.0205,526Chief of Family Health Systems00137 A1.078,9011.083,157Assistant Administrator00133 A2.0153,8762.0158,450Supervisor of Pharmacy Services00A32 A1.069,3411.071,420Budget Analyst 100828 A1.063,1741.065,058Clinical Social Worker00427 A5.0295,9605.0308,302Supervising Registered Nurse B00925 A2.0158,7682.0168,488Infection Control Nurse00924 A1.078,8861.081,252Principal Dietitian00124 A1.053,3281.054,928Supervising Registered Nurse A00924 A5.0413,8415.0428,155Food Service Administrator00322 A1.045,0961.047,667Registered Nurse B00921 A1.095,3261.045,316Maintenance Superintendent00322 A1.045,2231.046,808Registered Nurse A00920 A1.0733,39010.7761,789 </th <th></th> <th><u>Grade</u></th> <th>FTE</th> <th>Cost</th> <th>FTE</th> <th>Cost</th>		<u>Grade</u>	FTE	Cost	FTE	Cost
AssociateDirectorVeteransAffairs00143A1.099,2681.0102,246Administrator RI Veterans Home00141A1.090,8661.093,591Dirrector of General Nursing Services00140A1.083,9991.087,990Physician II00740A1.0119,7221.0123,226Physician I00738A.2.0199,6342.0205,526Chief of Family Health Systems00137A1.078,9011.083,157Assistant Administrator00133A2.0153,8762.0158,450Supervisor of Pharmacy Services00A32A1.069,3411.071,420Budget Analyst 100828A1.063,1741.065,058Clinical Social Worker00A27A5.0295,9605.0308,302Supervising Registered Nurse00924A1.084,9251.087,443Nursing Instructor00924A1.078,8861.081,252Principal Dietitian00124A1.053,3281.054,928Supervising Registered Nurse A00922A1.043,3415.0428,155Food Service Administrator00322A1.045,32614.01,037,908Bietitian00320A1.045,2231.045,316Maintenance Superintendent00322A1.045,223	Classified					
$\begin{array}{c c c c c c c c c c c c c c c c c c c $	Psychiatrist IV	00447 A	0.6	74,271	0.6	76,499
$\begin{array}{c c c c c c c c c c c c c c c c c c c $	Associate Director Veterans Affairs	00143 A	1.0	99,268	1.0	102,246
$\begin{array}{c ccccccccccccccccccccccccccccccccccc$	Administrator RI Veterans Home	00141 A	1.0	90,866	1.0	93,591
$\begin{array}{llllllllllllllllllllllllllllllllllll$	Dirrector of General Nursing Services	00140 A	1.0	83,999	1.0	87,990
$\begin{array}{cccccccccccccccccccccccccccccccccccc$	Physician II	00740 A	1.0	119,722	1.0	123,226
Assistant Administrator $00133$ A $2.0$ $153,876$ $2.0$ $158,450$ Supervisor of Pharmacy Services $00A32$ A $1.0$ $69,341$ $1.0$ $71,420$ Budget Analyst 1 $00828$ A $1.0$ $63,174$ $1.0$ $65,058$ Clinical Social Worker $00A27$ A $5.0$ $295,960$ $5.0$ $308,302$ Supervising Registered Nurse B $00925$ A $2.0$ $158,768$ $2.0$ $168,488$ Infection Control Nurse $00924$ A $1.0$ $84,925$ $1.0$ $87,443$ Nursing Instructor $00924$ A $1.0$ $74,70$ $1.0$ $55,775$ Senior Photographic Specialist $00324$ A $1.0$ $53,328$ $1.0$ $54,928$ Supervising Activities Therapist $00324$ A $2.0$ $106,578$ $2.0$ $109,747$ Supervising Registered Nurse A $00924$ A $5.0$ $413,841$ $5.0$ $428,155$ Food Service Administrator $00322$ A $1.0$ $42,343$ $1.0$ $45,316$ Maintenance Superintendent $00320$ A $1.0$ $45,223$ $1.0$ $46,808$ Registered Nurse A $00920$ A $10.7$ $733,390$ $10.7$ $761,789$ Group Worker $00319$ A $4.5$ $184,886$ $4.5$ $193,079$ Junior Resource Specialist $00319$ A $1.0$ $42,997$ $1.0$ $45,795$ Senior Laboratory Technician $00319$ A $1.0$ $38,055$ $1.0$ $42,173$ Senior Cemetery Specialist $00318$ A $1$	Physician I	00738 A	2.0	199,634	2.0	205,526
Assistant Administrator $00133$ A $2.0$ $153,876$ $2.0$ $158,450$ Supervisor of Pharmacy Services $00A32$ A $1.0$ $69,341$ $1.0$ $71,420$ Budget Analyst 1 $00828$ A $1.0$ $63,174$ $1.0$ $65,058$ Clinical Social Worker $00A27$ A $5.0$ $295,960$ $5.0$ $308,302$ Supervising Registered Nurse B $00925$ A $2.0$ $158,768$ $2.0$ $168,488$ Infection Control Nurse $00924$ A $1.0$ $84,925$ $1.0$ $87,443$ Nursing Instructor $00924$ A $1.0$ $74,70$ $1.0$ $55,775$ Senior Photographic Specialist $00324$ A $1.0$ $53,328$ $1.0$ $54,928$ Supervising Activities Therapist $00324$ A $2.0$ $106,578$ $2.0$ $109,747$ Supervising Registered Nurse A $00924$ A $5.0$ $413,841$ $5.0$ $428,155$ Food Service Administrator $00322$ A $1.0$ $42,343$ $1.0$ $45,316$ Maintenance Superintendent $00320$ A $1.0$ $45,223$ $1.0$ $46,808$ Registered Nurse A $00920$ A $10.7$ $733,390$ $10.7$ $761,789$ Group Worker $00319$ A $4.5$ $184,886$ $4.5$ $193,079$ Junior Resource Specialist $00319$ A $1.0$ $42,997$ $1.0$ $45,795$ Senior Laboratory Technician $00319$ A $1.0$ $38,055$ $1.0$ $42,173$ Senior Cemetery Specialist $00318$ A $1$	Chief of Family Health Systems	00137 A	1.0	78,901	1.0	83,157
Budget Analyst 100828 A1.0 $63,174$ 1.0 $65,058$ Clinical Social Worker00A27 A5.0295,9605.0308,302Supervising Registered Nurse B00925 A2.0158,7682.0168,488Infection Control Nurse00924 A1.084,9251.087,443Nursing Instructor00924 A1.078,8861.081,252Principal Dietitian00124 A1.054,1701.055,775Senior Photographic Specialist00324 A2.0106,5782.0109,747Supervising Registered Nurse A00924 A5.0413,8415.0428,155Food Service Administrator00322 A1.042,3431.045,316Maintenance Superintendent00322 A1.045,0961.047,667Registered Nurse B00921 A14.099,32614.01,037,908Dietitian00320 A1.073,39010.7761,789Group Worker00319 A1.042,9971.045,795Junior Resource Specialist00319 A1.038,3091.040,345Pharmacy Aide II00318 A1.040,9451.042,173Senior Cemetery Specialist00318 A1.040,9451.042,173Senior Cemetery Specialist00318 A1.040,9451.042,173Senior Cook00517 A20.51,166,24220.51,210,574Chief Clerk00A16 A <t< td=""><td></td><td>00133 A</td><td>2.0</td><td>153,876</td><td>2.0</td><td>158,450</td></t<>		00133 A	2.0	153,876	2.0	158,450
Budget Analyst 100828 A1.0 $63,174$ 1.0 $65,058$ Clinical Social Worker00A27 A5.0295,9605.0308,302Supervising Registered Nurse B00925 A2.0158,7682.0168,488Infection Control Nurse00924 A1.084,9251.087,443Nursing Instructor00924 A1.078,8861.081,252Principal Dietitian00124 A1.054,1701.055,775Senior Photographic Specialist00324 A2.0106,5782.0109,747Supervising Registered Nurse A00924 A5.0413,8415.0428,155Food Service Administrator00322 A1.042,3431.045,316Maintenance Superintendent00322 A1.045,0961.047,667Registered Nurse B00921 A14.099,32614.01,037,908Dietitian00320 A1.073,39010.7761,789Group Worker00319 A1.042,9971.045,795Junior Resource Specialist00319 A1.038,3091.040,345Pharmacy Aide II00318 A1.040,9451.042,173Senior Cemetery Specialist00318 A1.040,9451.042,173Senior Cemetery Specialist00318 A1.040,9451.042,173Senior Cook00517 A20.51,166,24220.51,210,574Chief Clerk00A16 A <t< td=""><td>Supervisor of Pharmacy Services</td><td>00A32 A</td><td>1.0</td><td>69,341</td><td>1.0</td><td>71,420</td></t<>	Supervisor of Pharmacy Services	00A32 A	1.0	69,341	1.0	71,420
Supervising Registered Nurse B00925 A2.0158,7682.0168,488Infection Control Nurse00924 A1.0 $84,925$ 1.0 $87,443$ Nursing Instructor00924 A1.0 $78,886$ 1.0 $81,252$ Principal Dietitian00124 A1.0 $54,170$ 1.0 $55,775$ Senior Photographic Specialist00324 A2.0106,5782.0 $109,747$ Supervising Activities Therapist00324 A2.0106,5782.0 $109,747$ Supervising Registered Nurse A00924 A5.0 $413,841$ 5.0 $428,155$ Food Service Administrator00322 A1.0 $42,343$ 1.0 $45,316$ Maintenance Superintendent00322 A1.0 $45,096$ 1.0 $47,667$ Registered Nurse B00921 A14.0995,32614.01,037,908Dietitian00320 A1.0 $45,223$ 1.0 $46,808$ Registered Nurse A00920 A10.7 $733,390$ 10.7 $761,789$ Group Worker00319 A4.5184,8864.5193,079Junior Resource Specialist00319 A1.0 $38,309$ 1.0 $40,345$ Pharmacy Aide II00318 A1.0 $38,055$ 1.0 $39,197$ Licensed Practical Nurse00517 A20.5 $1,166,242$ 20.5 $1,210,574$ Chief Clerk00A16 A1.0 $44,062$ 1.0 $45,369$ Senior Cook00315 A2.0 $78,525$ 2.0 $82,467$		00828 A	1.0	63,174	1.0	65,058
Infection Control Nurse00924 A1.0 $84,925$ 1.0 $87,443$ Nursing Instructor00924 A1.0 $78,886$ 1.0 $81,252$ Principal Dietitian00124 A1.0 $54,170$ 1.0 $55,775$ Senior Photographic Specialist00324 A1.0 $53,328$ 1.0 $54,928$ Supervising Activities Therapist00324 A2.0106,5782.0 $109,747$ Supervising Registered Nurse A00924 A5.0 $413,841$ 5.0 $428,155$ Food Service Administrator00322 A1.0 $42,343$ 1.0 $45,316$ Maintenance Superintendent00322 A1.0 $45,096$ 1.0 $47,667$ Registered Nurse B00921 A14.0995,32614.0 $1,037,908$ Dietitian00320 A1.0 $45,223$ 1.0 $46,808$ Registered Nurse A00920 A10.7 $733,390$ 10.7 $761,789$ Group Worker00319 A4.5 $184,886$ $4.5$ $193,079$ Junior Resource Specialist00319 A1.0 $38,309$ 1.0 $40,345$ Pharmacy Aide II00318 A1.0 $38,055$ 1.0 $39,197$ Licensed Practical Nurse00517 A20.5 $1,166,242$ $20.5$ $1,210,574$ Chief Clerk00A16 A1.0 $44,062$ 1.0 $45,369$ Senior Cook00315 A2.0 $78,525$ $2.0$ $82,467$	<b>.</b>	00A27 A	5.0	295,960	5.0	308,302
Infection Control Nurse00924 A1.0 $84,925$ 1.0 $87,443$ Nursing Instructor00924 A1.0 $78,886$ 1.0 $81,252$ Principal Dietitian00124 A1.0 $54,170$ 1.0 $55,775$ Senior Photographic Specialist00324 A1.0 $53,328$ 1.0 $54,928$ Supervising Activities Therapist00324 A2.0106,5782.0 $109,747$ Supervising Registered Nurse A00924 A5.0 $413,841$ 5.0 $428,155$ Food Service Administrator00322 A1.0 $42,343$ 1.0 $45,316$ Maintenance Superintendent00322 A1.0 $45,096$ 1.0 $47,667$ Registered Nurse B00921 A14.0995,32614.0 $1,037,908$ Dietitian00320 A1.0 $45,223$ 1.0 $46,808$ Registered Nurse A00920 A10.7 $733,390$ 10.7 $761,789$ Group Worker00319 A4.5 $184,886$ $4.5$ $193,079$ Junior Resource Specialist00319 A1.0 $38,309$ 1.0 $40,345$ Pharmacy Aide II00318 A1.0 $38,055$ 1.0 $39,197$ Licensed Practical Nurse00517 A20.5 $1,166,242$ $20.5$ $1,210,574$ Chief Clerk00A16 A1.0 $44,062$ 1.0 $45,369$ Senior Cook00315 A2.0 $78,525$ $2.0$ $82,467$	Supervising Registered Nurse B	00925 A	2.0	158,768	2.0	168,488
Principal Dietitian00124 A1.0 $54,170$ 1.0 $55,775$ Senior Photographic Specialist00324 A1.0 $53,328$ 1.0 $54,928$ Supervising Activities Therapist00324 A2.0106,5782.0109,747Supervising Registered Nurse A00924 A5.0413,8415.0428,155Food Service Administrator00322 A1.042,3431.045,316Maintenance Superintendent00322 A1.045,0961.047,667Registered Nurse B00921 A14.0995,32614.01,037,908Dietitian00320 A1.045,2231.046,808Registered Nurse A00920 A10.7733,39010.7761,789Group Worker00319 A4.5184,8864.5193,079Junior Resource Specialist00319 A1.038,3091.040,345Pharmacy Aide II00318 A4.0159,9364.0166,147Senior Cemetery Specialist00318 A1.038,0551.039,197Licensed Practical Nurse00517 A20.51,166,24220.51,210,574Chief Clerk00A16 A1.044,0621.045,369Senior Cook00315 A2.078,5252.082,467		00924 A	1.0	84,925	1.0	87,443
Senior Photographic Specialist $00324$ A $1.0$ $53,328$ $1.0$ $54,928$ Supervising Activities Therapist $00324$ A $2.0$ $106,578$ $2.0$ $109,747$ Supervising Registered Nurse A $00924$ A $5.0$ $413,841$ $5.0$ $428,155$ Food Service Administrator $00322$ A $1.0$ $42,343$ $1.0$ $45,316$ Maintenance Superintendent $00322$ A $1.0$ $45,096$ $1.0$ $47,667$ Registered Nurse B $00921$ A $14.0$ $995,326$ $14.0$ $1,037,908$ Dietitian $00320$ A $1.0$ $45,223$ $1.0$ $46,808$ Registered Nurse A $00920$ A $10.7$ $733,390$ $10.7$ $761,789$ Group Worker $00319$ A $4.5$ $184,886$ $4.5$ $193,079$ Junior Resource Specialist $00319$ A $1.0$ $42,997$ $1.0$ $45,795$ Senior Laboratory Technician $00318$ A $4.0$ $159,936$ $4.0$ $166,147$ Senior Cemetery Specialist $00318$ A $1.0$ $40,945$ $1.0$ $42,173$ Senior X-Ray Technologist $00318$ A $1.0$ $38,055$ $1.0$ $39,197$ Licensed Practical Nurse $00517$ A $20.5$ $1,166,242$ $20.5$ $1,210,574$ Chief Clerk $00A16$ A $1.0$ $44,062$ $1.0$ $45,369$ Senior Cook $00315$ A $2.0$ $78,525$ $2.0$ $82,467$	Nursing Instructor	00924 A	1.0	78,886	1.0	81,252
Supervising Activities Therapist $00324$ A $2.0$ $106,578$ $2.0$ $109,747$ Supervising Registered Nurse A $00924$ A $5.0$ $413,841$ $5.0$ $428,155$ Food Service Administrator $00322$ A $1.0$ $42,343$ $1.0$ $45,316$ Maintenance Superintendent $00322$ A $1.0$ $45,096$ $1.0$ $47,667$ Registered Nurse B $00921$ A $14.0$ $995,326$ $14.0$ $1,037,908$ Dietitian $00320$ A $1.0$ $45,223$ $1.0$ $46,808$ Registered Nurse A $00920$ A $10.7$ $733,390$ $10.7$ $761,789$ Group Worker $00319$ A $4.5$ $184,886$ $4.5$ $193,079$ Junior Resource Specialist $00319$ A $1.0$ $42,997$ $1.0$ $45,795$ Senior Laboratory Technician $00318$ A $4.0$ $159,936$ $4.0$ $166,147$ Senior Cemetery Specialist $00318$ A $1.0$ $38,055$ $1.0$ $39,197$ Licensed Practical Nurse $00517$ A $20.5$ $1,166,242$ $20.5$ $1,210,574$ Chief Clerk $00A16$ A $1.0$ $44,062$ $1.0$ $45,369$ Senior Cook $00315$ A $2.0$ $78,525$ $2.0$ $82,467$	Principal Dietitian	00124 A	1.0	54,170	1.0	55,775
Supervising Activities Therapist $00324$ A $2.0$ $106,578$ $2.0$ $109,747$ Supervising Registered Nurse A $00924$ A $5.0$ $413,841$ $5.0$ $428,155$ Food Service Administrator $00322$ A $1.0$ $42,343$ $1.0$ $45,316$ Maintenance Superintendent $00322$ A $1.0$ $45,096$ $1.0$ $47,667$ Registered Nurse B $00921$ A $14.0$ $995,326$ $14.0$ $1,037,908$ Dietitian $00320$ A $1.0$ $45,223$ $1.0$ $46,808$ Registered Nurse A $00920$ A $10.7$ $733,390$ $10.7$ $761,789$ Group Worker $00319$ A $4.5$ $184,886$ $4.5$ $193,079$ Junior Resource Specialist $00319$ A $1.0$ $42,997$ $1.0$ $45,795$ Senior Laboratory Technician $00318$ A $4.0$ $159,936$ $4.0$ $166,147$ Senior Cemetery Specialist $00318$ A $1.0$ $38,055$ $1.0$ $39,197$ Licensed Practical Nurse $00517$ A $20.5$ $1,166,242$ $20.5$ $1,210,574$ Chief Clerk $00A16$ A $1.0$ $44,062$ $1.0$ $45,369$ Senior Cook $00315$ A $2.0$ $78,525$ $2.0$ $82,467$	Senior Photographic Specialist	00324 A	1.0	53,328	1.0	54,928
Supervising Registered Nurse A $00924$ A $5.0$ $413,841$ $5.0$ $428,155$ Food Service Administrator $00322$ A $1.0$ $42,343$ $1.0$ $45,316$ Maintenance Superintendent $00322$ A $1.0$ $45,096$ $1.0$ $47,667$ Registered Nurse B $00921$ A $14.0$ $995,326$ $14.0$ $1,037,908$ Dietitian $00320$ A $1.0$ $45,223$ $1.0$ $46,808$ Registered Nurse A $00920$ A $10.7$ $733,390$ $10.7$ $761,789$ Group Worker $00319$ A $4.5$ $184,886$ $4.5$ $193,079$ Junior Resource Specialist $00319$ A $1.0$ $42,997$ $1.0$ $45,795$ Senior Laboratory Technician $00319$ A $1.0$ $38,309$ $1.0$ $40,345$ Pharmacy Aide II $00318$ A $4.0$ $159,936$ $4.0$ $166,147$ Senior X-Ray Technologist $00318$ A $1.0$ $38,055$ $1.0$ $39,197$ Licensed Practical Nurse $00517$ A $20.5$ $1,166,242$ $20.5$ $1,210,574$ Chief Clerk $00A16$ A $1.0$ $44,062$ $1.0$ $45,369$ Senior Cook $00315$ A $2.0$ $78,525$ $2.0$ $82,467$	• • •	00324 A	2.0	106,578	2.0	109,747
Maintenance Superintendent $00322$ A $1.0$ $45,096$ $1.0$ $47,667$ Registered Nurse B $00921$ A $14.0$ $995,326$ $14.0$ $1,037,908$ Dietitian $00320$ A $1.0$ $45,223$ $1.0$ $46,808$ Registered Nurse A $00920$ A $10.7$ $733,390$ $10.7$ $761,789$ Group Worker $00319$ A $4.5$ $184,886$ $4.5$ $193,079$ Junior Resource Specialist $00319$ A $1.0$ $42,997$ $1.0$ $45,795$ Senior Laboratory Technician $00319$ A $1.0$ $38,309$ $1.0$ $40,345$ Pharmacy Aide II $00318$ A $4.0$ $159,936$ $4.0$ $166,147$ Senior X-Ray Technologist $00318$ A $1.0$ $38,055$ $1.0$ $39,197$ Licensed Practical Nurse $00517$ A $20.5$ $1,166,242$ $20.5$ $1,210,574$ Chief Clerk $00A16$ A $1.0$ $44,062$ $1.0$ $45,369$ Senior Cook $00315$ A $2.0$ $78,525$ $2.0$ $82,467$		00924 A	5.0	413,841	5.0	428,155
Registered Nurse B00921 A14.0995,32614.01,037,908Dietitian00320 A1.045,2231.046,808Registered Nurse A00920 A10.7733,39010.7761,789Group Worker00319 A4.5184,8864.5193,079Junior Resource Specialist00319 A1.042,9971.045,795Senior Laboratory Technician00319 A1.038,3091.040,345Pharmacy Aide II00318 A4.0159,9364.0166,147Senior Cemetery Specialist00318 A1.038,0551.039,197Licensed Practical Nurse00517 A20.51,166,24220.51,210,574Chief Clerk00A16 A1.044,0621.045,369Senior Cook00315 A2.078,5252.082,467	Food Service Administrator	00322 A	1.0	42,343	1.0	45,316
Dietitian00320 A1.045,2231.046,808Registered Nurse A00920 A10.7733,39010.7761,789Group Worker00319 A4.5184,8864.5193,079Junior Resource Specialist00319 A1.042,9971.045,795Senior Laboratory Technician00319 A1.038,3091.040,345Pharmacy Aide II00318 A4.0159,9364.0166,147Senior Cemetery Specialist00318 A1.038,0551.039,197Licensed Practical Nurse00517 A20.51,166,24220.51,210,574Chief Clerk00A16 A1.044,0621.045,369Senior Cook00315 A2.078,5252.082,467	Maintenance Superintendent	00322 A	1.0	45,096	1.0	47,667
Registered Nurse A00920 A10.7733,39010.7761,789Group Worker00319 A4.5184,8864.5193,079Junior Resource Specialist00319 A1.042,9971.045,795Senior Laboratory Technician00319 A1.038,3091.040,345Pharmacy Aide II00318 A4.0159,9364.0166,147Senior Cemetery Specialist00318 A1.038,0551.039,197Licensed Practical Nurse00517 A20.51,166,24220.51,210,574Chief Clerk00A16 A1.044,0621.045,369Senior Cook00315 A2.078,5252.082,467	Registered Nurse B	00921 A	14.0	995,326	14.0	1,037,908
Group Worker00319 A4.5184,8864.5193,079Junior Resource Specialist00319 A1.042,9971.045,795Senior Laboratory Technician00319 A1.038,3091.040,345Pharmacy Aide II00318 A4.0159,9364.0166,147Senior Cemetery Specialist00318 A1.038,0551.042,173Senior X-Ray Technologist00318 A1.038,0551.039,197Licensed Practical Nurse00517 A20.51,166,24220.51,210,574Chief Clerk00A16 A1.044,0621.045,369Senior Cook00315 A2.078,5252.082,467	Dietitian	00320 A	1.0	45,223	1.0	46,808
Junior Resource Specialist00319 A1.042,9971.045,795Senior Laboratory Technician00319 A1.038,3091.040,345Pharmacy Aide II00318 A4.0159,9364.0166,147Senior Cemetery Specialist00318 A1.040,9451.042,173Senior X-Ray Technologist00318 A1.038,0551.039,197Licensed Practical Nurse00517 A20.51,166,24220.51,210,574Chief Clerk00A16 A1.044,0621.045,369Senior Cook00315 A2.078,5252.082,467	Registered Nurse A	00920 A	10.7	733,390	10.7	761,789
Senior Laboratory Technician00319 A1.038,3091.040,345Pharmacy Aide II00318 A4.0159,9364.0166,147Senior Cemetery Specialist00318 A1.040,9451.042,173Senior X-Ray Technologist00318 A1.038,0551.039,197Licensed Practical Nurse00517 A20.51,166,24220.51,210,574Chief Clerk00A16 A1.044,0621.045,369Senior Cook00315 A2.078,5252.082,467	Group Worker	00319 A	4.5	184,886	4.5	193,079
Pharmacy Aide II00318 A4.0159,9364.0166,147Senior Cemetery Specialist00318 A1.040,9451.042,173Senior X-Ray Technologist00318 A1.038,0551.039,197Licensed Practical Nurse00517 A20.51,166,24220.51,210,574Chief Clerk00A16 A1.044,0621.045,369Senior Cook00315 A2.078,5252.082,467	Junior Resource Specialist	00319 A	1.0	42,997	1.0	45,795
Senior Cemetery Specialist00318 A1.040,9451.042,173Senior X-Ray Technologist00318 A1.038,0551.039,197Licensed Practical Nurse00517 A20.51,166,24220.51,210,574Chief Clerk00A16 A1.044,0621.045,369Senior Cook00315 A2.078,5252.082,467	Senior Laboratory Technician	00319 A	1.0	38,309	1.0	40,345
Senior X-Ray Technologist00318 A1.038,0551.039,197Licensed Practical Nurse00517 A20.51,166,24220.51,210,574Chief Clerk00A16 A1.044,0621.045,369Senior Cook00315 A2.078,5252.082,467	Pharmacy Aide II	00318 A	4.0	159,936	4.0	166,147
Senior X-Ray Technologist00318 A1.038,0551.039,197Licensed Practical Nurse00517 A20.51,166,24220.51,210,574Chief Clerk00A16 A1.044,0621.045,369Senior Cook00315 A2.078,5252.082,467	Senior Cemetery Specialist	00318 A	1.0	40,945	1.0	42,173
Chief Clerk00A16 A1.044,0621.045,369Senior Cook00315 A2.078,5252.082,467	Senior X-Ray Technologist	00318 A	1.0	38,055	1.0	39,197
Senior Cook00315 A2.078,5252.082,467	Licensed Practical Nurse	00517 A	20.5	1,166,242	20.5	1,210,574
	Chief Clerk	00A16 A	1.0	44,062	1.0	45,369
Storekeeper 00315 A 2.0 75,109 2.0 77.363	Senior Cook	00315 A	2.0	78,525	2.0	82,467
	Storekeeper	00315 A	2.0	75,109	2.0	77,363
Cemetery Specialist 00314 A 4.0 139,499 4.0 146,120	Cemetery Specialist	00314 A	4.0	139,499	4.0	146,120
Fiscal Clerk 00314 A 3.0 98,826 3.0 102,395				98,826		
Food Service Supervisor         00314 A         1.0         39,390         1.0         41,212	Food Service Supervisor	00314 A			1.0	
Senior Institution Attendant         00314 A         9.0         347,140         9.0         358,915	-	00314 A	9.0	347,140	9.0	358,915

### Department of Human Services Veterans' Affairs

			FY 2007		FY 2008		
	<b>Grade</b>	FTE	Cost	FTE	Cost		
Senior Maintenance Technician	00314 G	1.0	38,289	1.0	40,475		
Senior Reconciliation Clerk	00314 A	1.0	31,529	1.0	33,213		
Institution Attendant	00313 A	81.5	3,007,424	81.5	3,135,531		
Senior Food Service Aide	00313 A	2.0	75,781	2.0	78,054		
Barber	00312 A	1.0	37,439	1.0	38,561		
Cook	00312 A	5.0	167,419	5.0	174,321		
Principal Clerk-Typist	00312 A	1.0	37,782	1.0	38,906		
Senior Word Processing Typist	00312 A	2.0	67,347	2.0	69,853		
Motor Equipment Operator	00311 G	1.0	36,049	1.0	37,374		
Gardener	00310 G	2.0	63,823	2.0	66,349		
Word Processing Typist	00310 A	6.0	198,337	6.0	205,223		
Cook's Helper	00309 A	18.0	663,932	18.0	690,400		
Cemetery Aide	10258 H	0.0	142,272	0.0	146,538		
Subtotal		233.8	\$11,202,230	233.8	\$11,646,690		
Overtime			1,125,858		1,163,488		
Turnover			(246,194)		(255,257)		
Program Reduction				(31.0)	(1,196,138)	(3)	
<b>Total Salaries</b>		233.8	\$12,081,894	202.8	\$11,358,783		
Benefits							
Retirement			1,932,102		2,037,074		
Medical			2,543,560		2,658,126		
FICA			949,003		892,128		
Retiree Health			337,805		368,449		
Holiday Pay			352,955		330,621		
Payroll Accrual			55,493		54,917		
Total Salaries and Benefits		233.8	\$18,252,812	202.8	\$17,700,098		
Cost Per FTE Position			78,070		87,279		
Temporary and Seasonal			10,000		10,000		
Statewide Benefit Assessment			416,330		397,606		
Retroactive Pay			289,481		-		

### Department of Human Services Veterans' Affairs

			FY 2007	FY 2008		
	<u>Grade</u>	FTE	Cost	FTE	Cost	
Unemployment Compensation					447,636	
Payroll Costs		233.8	\$18,968,623	202.8	\$18,555,340	
Purchased Services						
Design and Engineering Services			185,412		233,688	
Training and Educational Services			85,000		85,000	
Buildings and Grounds Maintenance			5,000		5,000	
Other Contract Services					1,491,272	
Information Technology			116,700		106,200	
Total			\$392,112		\$1,921,160	
<b>Total Personnel</b>		233.8	\$19,360,735	202.8	\$20,476,500	
Distribution by Source of Funds						
General Revenue		166.8	13,516,336	139.5	14,408,214	
Federal Funds		67.0	5,673,987	63.3	5,968,286	
Restricted Receipts		-	170,412	-	100,000	
<b>Total: All Funds</b>		233.8	\$19,360,735	202.8	\$20,476,500	

### Department of Human Services Health Care Quality, Financing and Purchasing

		FY 2007		FY 2008		
	<u>Grade</u>	FTE	Cost	FTE	Cost	-
Classified						
Deputy Director	0148 A	1.0	122,534	1.0	129,996	
Associate Director Medical Services	0143 A	1.0	110,692	1.0	114,013	
Administrator for Medical Services	0141 A	3.0	271,336	3.0	285,722	
Chief Longterm Care Reimbursement	0A39 A	1.0	104,874	1.0	108,000	
Chief of Pharmacy & Related Services	0138 A	1.0	92,160	1.0	94,897	
Chief of Family Health Systems	0137 A	5.0	369,898	5.0	385,894	
Assistant Admin. Family & Children's Srvs.	0A35 A	2.0	181,363	2.0	188,349	
Chief Rate Setting Analyst	0A35 A	2.0	178,952	2.0	184,259	
Chief Case Work Supervisor	0A34 A	1.0	85,391	1.0	89,147	
Chief Medical Care Specialist	0A34 A	2.0	172,808	2.0	177,991	
Chief Human Services Business Officer	0A33 A	1.0	68,232	1.0	72,657	
Public Assistance Business Manager	0A33 A	1.0	61,686	1.0	64,770	
Prin Human Srvs Policy & Syst Specialist	0A30 A	2.0	147,720	2.0	152,125	
Senior Case Work Supervisor	0A30 A	1.0	71,756	1.0	76,111	
Senior Medical Care Specialist	0A30 A	7.0	479,748	7.0	498,283	
Principal Human Services Business Officer	0A28 A	1.0	62,190	1.0	64,166	
Senior Human Svcs. Policy & Systems Spec.	0A28 A	1.0	61,778	2.0	120,786	(2)
Case Work Supervisor	0A26 A	3.0	195,685	3.0	201,480	
Consultant Public Health Nurse	0926 A	7.0	566,330	7.0	583,631	
Supervising Eligibility Technician	0A26 A	5.0	299,224	5.0	315,803	
Medical Care Specialist	0A25 A	4.0	227,281	4.0	236,690	
Senior Rate Analyst	0A25 A	3.0	170,714	3.0	180,486	
Social Case Worker II	0A24 A	15.0	834,386	15.0	861,700	
Human Services Business Officer	0A22 A	2.0	82,069	2.0	87,184	
Rate Analyst	0A22 A	1.0	55,270	1.0	58,083	
Social Case Worker	0A22 A	41.0	2,094,439	41.0	2,177,335	
Eligibility Technician	0321 A	35.0	1,542,981	35.0	1,611,586	
Data Control Clerk	0315 A	12.0	445,487	12.0	467,341	
Principal Clerk-Stenographer	0313 A	1.0	38,592	1.0	39,740	
Principal Clerk	0312 A	1.0	36,423	1.0	37,500	
Senior Word Processing Typist	0312 A	2.0	68,950	2.0	72,121	
Data Entry Operator	0310 A	3.0	94,063	3.0	97,574	
Telephone Operator	0310 A	1.0	31,860	1.0	32,801	
Word Processing Typist	0310 A	5.0	163,570	5.0	171,086	
Clerk Typist	0307 A	1.0	32,663	1.0	33,643	

### Department of Human Services Health Care Quality, Financing and Purchasing

		FY 2007		FY 2008		
Subtotal	<u>Grade</u>	<u>FTE</u> 175.0	<u>Cost</u> 9,623,105	<u>FTE</u> 176.0	<u>Cost</u> 10,072,950	
Overtime			190,000		190,005	
Turnover			(170,285)		(168,977)	
Cost Allocation to Other Programs		(7.2)	(365,907)	(7.2)	(380,045)	
Cost Allocation from Other Programs		101.9	4,577,091	101.9	4,781,653	
<b>Total Salaries</b>		269.7	13,854,004	270.7	14,495,586	
Benefits						
Retirement			2,514,174		2,971,268	
Medical			2,640,840		3,143,626	
FICA			1,054,853		1,103,773	
Retiree Health			441,189		537,563	
Payroll Accrual			69,667		77,413	
Total Salaries and Benefits		269.7	\$20,574,727	270.7	\$22,329,229	
Cost Per FTE Position			76,287		82,487	
Statewide Benefit Assessment			519,235		557,915	
Payroll Costs		269.7	\$21,093,962	270.7	\$22,887,144	
Purchased Services						
Medical Services			-		360,000	
Training and Educational Services			1,876,470		1,919,856	
Buildings and Grounds Maintenance			8,000		8,000	
Information Technology			19,925,404		20,307,939	
Management and Consultant Services			11,954,552		11,543,823	
Other Contract Services			41,226		43,288	
Total			\$33,805,652		\$34,182,906	
<b>Total Personnel</b>		269.7	\$54,899,614	270.7	\$57,070,050	

### Department of Human Services Health Care Quality, Financing and Purchasing

		FY 2007		FY 2008	
<u>G</u>	rade	FTE	Cost	FTE	Cost
Distribution by Source of Funds					
General Revenue		132.8	20,151,991	133.3	21,660,943
Federal Funds		136.9	34,491,113	137.4	35,282,393
Restricted Receipts		-	256,510	-	126,714
Total: All Funds		269.7	\$54,899,614	270.7	\$57,070,050

# Department of Mental Health, Retardation and Hospitals Agency Summary

		FY 2007	FY 2008		
	FTE	Cost	FTE	Cost	
Distribution by Category					
Classified	1,810.3	84,890,928	1,810.3	89,262,170	
Unclassfied	14.0	988,959	14.0	1,012,878	
Overtime		14,894,219		13,569,680	
Program Reduction	-	-	(221.3)	(8,531,700)	
Turnover		(6,027,998)		(1,864,429)	
Total Salaries	1,824.3	\$94,746,108	1,603.0	\$93,448,599	
Benefits					
Retirement		14,986,042		16,738,196	
Medical		17,935,678		20,134,567	
FICA		7,408,290		7,304,402	
Retiree Health		2,663,956		2,927,154	
Holiday Pay		2,153,899		2,006,069	
Payroll Accrual		481,473		480,399	
<b>Total Salaries and Benefits</b>	1,824.3	\$140,375,446	1,603.0	\$143,039,386	
Cost Per FTE Position		76,948		89,232	
Statewide Benefit Assessment		3,038,241		3,105,797	
Unemployment Compensation		-		2,467,673	
Workers Compensation		33,678		-	
Retroactive Payment		1,997,996		-	
Payroll Costs	1,824.3	\$145,445,361	1,603.0	\$148,612,856	
Purchased Services					
Medical Services		5,798,089		5,551,841	
Training and Educational Services		2,538,446		428,478	
Buildings and Grounds Maintenance		108,185		2,236,389	
Management and Consultant Services		182,228		182,228	
Clerical and Temporary Services		4,623		4,623	

# Department of Mental Health, Retardation and Hospitals Agency Summary

		FY 2007	FY 2008		
	FTE Cost		FTE	Cost	
Other Contract Services		7,127		2,155,265	
		,			
Miscellaneous Services		220,000		20,000	
Total		\$8,858,698		\$10,578,824	
<b>Total Personnel</b>	1,824.3	\$154,304,059	1,603.0	\$159,191,680	
Distribution by Source of Funds					
General Revenue	847.7	72,366,276	754.8	75,196,808	
Federal Funds	956.6	80,632,315	801.2	79,641,964	
Restricted Receipts	-	-	27.0	2,950,000	
Internal Service Funds	20.0	1,305,468	20.0	1,402,908	
Total: All Funds	1,824.3	\$154,304,059	1,603.0	\$159,191,680	

# Department of Mental Health, Retardation and Hospitals Central Management

			FY 2007	F	Y 2008
	<u>Grade</u>	FTE	Cost	FTE	Cost
Classified					
Executive/Associate Director (MHRH)	0146A	2.0	243,158	2.0	251,493
Chief of Strategic Plan, Monit	0143A	1.0	84,539	1.0	91,195
Associate Director I (MHRH)	0142A	1.0	80,538	1.0	87,074
Assistant Director Legal Services (MHRH)	0141A	1.0	93,362	1.0	98,048
Administrator II (MHRH)	0138A	2.0	181,876	2.0	187,299
Deputy Chief of Legal Services	0137A	1.0	88,075	1.0	90,717
Deputy Administrator (MHRH)	0136A	1.0	63,672	1.0	67,978
Legal Counsel (MHRH)	0136A	1.0	79,865	1.0	83,938
Administrator of Program Mgmt. (MHRH)	0135A	1.0	71,737	1.0	73,889
Programmer/Analyst II (SQL)	0332A	1.0	72,630	1.0	74,795
Principal Info & Public Relations Specialist	0326A	1.0	58,543	1.0	60,271
Senior Health Facility Surveyor	0326A	3.0	161,991	3.0	170,436
Administrative Officer	0124A	1.0	53,882	1.0	55,486
Implementation Aide	0122A	2.0	73,696	2.0	78,084
Executive Assistant (MHRH)	0118A	3.0	117,528	3.0	122,157
Chief Clerk	0B16A	1.0	43,964	1.0	45,271
Subtotal		23.0	\$1,569,056	23.0	\$1,638,131
Unclassified					
Director, Department of MHRH	0950 K	1.0	126,582	1.0	126,582
Senior Audio Visual Specialist	0826 A	1.0	64,358	1.0	66,248
Subtotal		2.0	\$190,940	2.0	\$192,830
Turnover			(170,788)		(58,662)
<b>Total Salaries</b>		25.0	\$1,589,208	25.0	\$1,772,299
Benefits					
Retirement			292,414		307,891
Medical			262,773		287,786
FICA			116,371		109,560
Retiree Health			49,247		53,814
Payroll Accrual			8,653		7,948
<b>Total Salaries and Benefits</b>		25.0	\$2,318,666	25.0	\$2,539,298

## Department of Mental Health, Retardation and Hospitals Central Management

		FY 2007		FY 2008	
Cost Per FTE Position	<u>Grade</u>	<u>FTE</u>	<u>Cost</u> 92,747	<u>FTE</u>	<u>Cost</u> 101,572
Statewide Benefit Assessment			60,393		57,815
Payroll Costs		25.0	\$2,379,059	25.0	\$2,597,113
Purchased Services Management and Consultant Services Total			21,893 <b>\$21,893</b>		21,893 <b>\$21,893</b>
<b>Total Personnel</b>		25.0	\$2,400,952	25.0	\$2,619,006
<b>Distribution by Source of Funds</b> General Revenue		25.0	2,400,952	25.0	2,619,006
<b>Total: All Funds</b>		25.0	\$2,400,952	25.0	\$2,619,006

#### **Department of Mental Health, Retardation and Hospitals Hospitals and Community System Support**

		FY 2007		FY 2008		
	<u>Grade</u>	FTE	Cost	FTE	Cost	
Classified						
Executive Director (Div Mgmt Sup Svcs)	0146A	1.0	128,708	1.0	132,548	
Associate Director (Div Fin Man)	0144A	1.0	88,539	1.0	93,409	
Administrator III (MHRH)	0140A	3.0	246,700	3.0	257,727	
Administrator of Financial Management	0137A	2.0	176,408	2.0	183,065	
Associate Administrator II (MHRH)	0134A	2.0	130,442	2.0	135,712	
Associate Administrator I (MHRH)	0132 A	1.0	74,209	1.0	76,409	
Supervisor of Patients' Res & Ben	0132A	1.0	72,908	1.0	75,677	
Principal Program Analyst	0328A	2.0	104,907	2.0	109,193	
Principal Rate Analyst (CBS)	0B28A	3.0	175,633	3.0	182,131	
Coding Specialist/Abstractor	0326A	3.0	147,655	3.0	153,401	
Fiscal Management Officer	0B26A	2.0	123,587	2.0	130,614	
Medical Care Specialist	0B25A	5.0	286,969	5.0	308,069	
Senior Human Services Business Officer	0325A	1.0	54,018	1.0	57,486	
Sr. Rate Analyst (Comm Based Services)	0B25A	2.0	118,799	2.0	124,514	
Administrator Officer	0124A	1.0	54,744	1.0	56,352	
Accountant	0320A	1.0	36,281	1.0	38,332	
Coordinator of Trans. Services. (RIMC)	0318A	1.0	43,897	1.0	45,204	
Fiscal Clerk	0314A	1.0	39,383	1.0	40,557	
Sr. Reconciliation Clerk	0314 A	1.0	38,264	1.0	39,450	
Senior Telephone Operator	0B13A	1.0	40,472	1.0	41,676	
Senior Word Processing Typist	0312A	2.0	74,369	2.0	76,664	
Motor Equipment Operator	0311G	4.0	133,979	4.0	138,637	
Telephone Operator	0310A	1.0	36,076	1.0	37,151	
Senior Clerk-Typist	0309A	1.0	33,737	1.0	34,835	
Laborer	0308G	2.0	66,674	2.0	68,674	
Subtotal		45.0	\$2,527,358	45.0	\$2,637,487	
Overtime			59,385		61,166	
Turnover			(54,825)		(52,593)	
<b>Total Salaries</b>		45.0	\$2,531,918	45.0	\$2,646,060	
Benefits						
Retirement			454,946		536,885	
Medical			406,650		504,182	
FICA			180,354		195,697	
Retiree Health			85,413		101,852	

#### **Department of Mental Health, Retardation and Hospitals Hospitals and Community System Support**

		FY 2007		F	Y 2008
	<u>Grade</u>	FTE	Cost	FTE	Cost
Holiday Pay			7,874		7,394
Payroll Accrual			13,121		14,654
<b>Total Salaries and Benefits</b>		45.0	\$3,680,276	45.0	\$4,006,724
Cost Per FTE Position			81,784		89,038
Statewide Benefit Assessment			93,957		100,812
Payroll Costs		45.0	\$3,774,233	45.0	\$4,107,536
Purchased Services					
Buildings and Grounds Maintenance			14,000		14,000
Management and Consultant Services			25,000		25,000
Total			\$39,000		\$39,000
<b>Total Personnel</b>		45.0	\$3,813,233	45.0	\$4,146,536
Distribution by Source of Funds					
General Revenue		45.0	3,813,233	45.0	4,146,536
Total: All Funds		45.0	\$3,813,233	45.0	\$4,146,536

#### **Department of Mental Health, Retardation and Hospitals Services for the Developmentally Disabled**

		FY 2007		FY 2008	
	<u>Grade</u>	FTE	Cost	FTE	Cost
Classified					
Medical Program Director	0154A	1.0	181,048	1.0	189,737
Associate Director II (MHRH)	0144A	2.0	202,961	2.0	214,024
Implementation Dir. for Policy	0140A	1.0	99,515	1.0	102,489
Administrator II (MHRH)	0138A	1.0	92,052	1.0	94,789
Admin. Financial Management	0137A	2.0	167,093	2.0	173,917
Deputy Administrator (MHRH)	0136A	1.0	84,010	1.0	86,511
Administator of Program Management	0135A	2.0	143,193	2.0	150,281
Chief Reg Occupational Therapist	0135A	0.6	43,042	0.6	44,333
Coordinator, Comm. Plan & Dev.	0134A	1.0	80,098	1.0	82,474
Professional Services Coordinator	0134A	3.0	221,988	3.0	234,814
Associate Administrator I (MHRH)	0132A	1.0	66,313	1.0	71,153
Habilitative Services Manager	0332A	1.0	73,119	1.0	75,286
Associate Admin of Comm Services for DD	0129A	1.0	67,097	1.0	69,098
Chief Speech Pathologist	0329A	1.0	65,654	1.0	67,594
Supervisor Clinical Psychologist	0A29A	2.0	149,029	2.0	153,470
Casework Supervisor II	0A28A	4.0	270,700	4.0	282,775
Audiologist	0327A	1.0	61,497	1.0	63,297
Clinical Psychologist	0A27A	3.0	189,672	3.0	195,361
Clinical Social Worker	0A27A	2.0	137,743	2.0	141,854
Human Services Program Planner	0327A	4.0	220,718	4.0	230,100
Speech Pathologist	0327A	1.0	60,843	1.0	62,640
Consultant Public Health Nurse	0926A	1.0	82,303	1.0	85,706
Sr. Rate Analyst (Comm. Based Serv)	0B25A	3.0	170,272	3.0	175,303
Administrative Officer	0324A	1.0	52,681	1.0	54,249
Comm Facilities Compliance Officer	0324A	2.0	99,990	2.0	102,989
Coordinator of Maintenance Programs	0324A	1.0	54,321 (1)	1.0	55,901
Coordinator of Comm Res Services	0324A	4.0	220,034	5.0	227,150
Social Caseworker II	0A24A	28.0	1,597,164	28.0	1,663,528
Supv. Registered Nurse A	0924A	1.0	71,526	1.0	73,672
Workshop Manager	0324A	2.0	106,442	2.0	109,612
Senior Accountant	0323A	1.0	50,893	1.0	52,835
Implementation Aide	0122A	1.0	43,237	1.0	44,614
Management and Methods Analyst	0322A	1.0	48,987	1.0	51,363
Senior Group Worker	0322A	1.0	50,691	1.0	52,182
Social Caseworker	0A22A	6.0	322,511	6.0	332,168
Maintenance Superintendent	0322A	1.0	49,552 <sup>(1)</sup>	1.0	51,018

#### **Department of Mental Health, Retardation and Hospitals Services for the Developmentally Disabled**

		FY 2007		FY 2008	
	<b>Grade</b>	FTE	Cost	FTE	Cost
Senior Dietitian	0322A	1.7	104,174	1.7	107,202
Asst. Administrative Officer	0321A	1.0	48,025	1.0	49,457
Registered Nurse B	0921A	7.0	451,115	7.0	554,646
Supervisor of C & D Services	0321A	24.0	1,157,132	24.0	1,208,523
Accountant	0320A	1.0	34,406	1.0	35,438
Chief Heating Plant Operator	0320A	1.0	46,747 <sup>(1)</sup>	1.0	48,764
Physical Therapy Assistant	0320A	1.0	47,476	1.0	48,867
Registered Nurse A	0920A	9.0	555,627	9.0	670,155
Senior Behavior Specialist	0320A	1.0	42,996	1.0	44,249
Assistant Business Management Officer	0319A	1.0	43,833	1.0	45,148
Licensed Practical Nurse	0517A	10.0	582,352	10.0	601,982
Clerk Secretary	0B16A	4.0	166,665	4.0	172,221
Data Control Clerk	0315A	1.0	40,058	1.0	41,260
Information Aide	0315A	1.0	34,859	1.0	36,103
Program Aide	0315A	17.0	687,817	17.0	708,278
Carpenter	0314G	2.0	84,953 <sup>(1)</sup>	2.0	90,720
Community Maintenance Tech Env	0314G	2.0	75,388 <sup>(1)</sup>	2.0	77,650
Community Dietary Aide	0314A	11.0	427,464	10.0	442,910
Community Housekeeping Aide	0314A	9.0	352,417	9.0	364,549
Community Living Aide	0314A	357.0	13,132,289	357.0	13,852,044
Sr. Reconciliation Clerk	0314A	2.0	63,138	2.0	34,909
Instructor (Manual Arts)	0314A	2.0	80,260	2.0	82,655
Sr. Reconciliation Clerk	0314A	2.0	78,451	2.0	80,798
Principal Clerk-Stenographer	0313A	1.0	37,153	1.0	38,925
Dental Assistant	0312A	1.0	37,056	1.0	38,938
Principal Clerk-Typist	0312A	1.0	37,064	1.0	38,539
Sr. Word Processing Typist	0312A	4.0	127,436	4.0	131,795
Data Entry Operator	0310A	1.0	28,354	1.0	29,630
Clerk	0307A	1.0	27,943	1.0	29,254
Clerk-Typist	0307A	1.0	31,243	1.0	32,912
Subtotal		567.3	\$24,361,880	567.3	\$25,656,808
Unclassified					
Senior Instructor (MR)	0318U	3.0	125,773	3.0	130,061
Act Treat Employment (Teacher)	0001 A	5.0	411,200	5.0	423,565
Subtotal		8.0	\$536,973	8.0	\$553,626

#### **Department of Mental Health, Retardation and Hospitals Services for the Developmentally Disabled**

			FY 2007		FY 2008		
	<b>Grade</b>	FTE	Cost	FTE	Cost		
Overtime			5,982,536		5,141,946		
Turnover			(2,005,151)		-		
Program Reduction			-	(21.0)	(1,411,248)		
<b>Total Salaries</b>		575.3	\$28,876,238	554.3	\$29,941,132		
Benefits							
Retirement			4,212,813		5,150,792		
Medical			5,396,567		6,468,599		
FICA			2,226,164		2,328,845		
Retiree Health			713,356		904,107		
Holiday Pay			552,412		502,192		
Payroll Accrual			145,902		154,906		
<b>Total Salaries and Benefits</b>		575.3	\$42,123,452	554.3	\$45,450,573		
Cost Per FTE Position			73,220		81,996		
Statewide Benefit Assessment			870,037		967,171		
Retroactive Payment			787,916		-		
Payroll Costs		575.3	\$43,781,405	554.3	\$46,417,744		
Purchased Services							
Medical Services			654,284		654,284		
Training and Educational Services			629		629		
Buildings and Grounds Maintenance			54,266		54,266		
Management and Consultant Services			45,161		45,161		
Clerical and Temporary Services			629		629		
Total			\$754,969		\$754,969		
<b>Total Personnel</b>		575.3	\$44,536,374	554.3	\$47,172,713		
Distribution by Source of Funds							
General Revenue		250.0	19,356,183	239.3	20,367,612		
Federal Funds		325.3	25,180,191	315.0	26,805,101		
<b>Total: All Funds</b>		575.3	\$44,536,374	554.3	\$47,172,713		

### Department of Mental Health, Retardation and Hospitals Integrated Mental Health Services

			FY 2007	F	TY 2008
	<u>Grade</u>	FTE	Cost	FTE	Cost
Classified					
Executive Director (MHRH)	0148A	1.0	124,069	1.0	127,682
Associate Director	0144A	1.0	86,539	1.0	89,135
Administrator III (MHRH)	0140A	1.0	100,596	1.0	103,575
Administrator II (MHRH)	0138A	1.0	71,044	1.0	80,181
Administrator I (MHRH)	0136A	1.0	72,227	1.0	76,639
Chief, Behavior Therap. Prog.	0136A	1.0	87,499	1.0	90,062
Habilitative Services Manager	0332A	2.0	119,401	2.0	128,408
Supervising Accountant	0131A	2.0	123,023	2.0	126,693
Administrator	0329A	1.0	47,764	1.0	49,197
Consultant Public Health Nurse	0926A	1.0	84,458	1.0	86,968
Rehabilitation Counselor	0324A	1.0	46,662	1.0	48,061
Implementation Aide	0122A	1.0	44,569	1.0	47,629
Rate Analyst (Comm Based Services)	0B22A	1.0	54,040	1.0	55,642
Case Aide	0316A	1.0	40,576	1.0	41,826
Data Control Clerk	0315A	1.0	33,132	1.0	34,741
Principal Clerk-Stenographer	0313A	2.0	72,301	2.0	74,454
Sr. Word Processing Typist	0312A	1.0	37,918	1.0	39,043
Subtotal		20.0	\$1,245,818	20.0	\$1,299,936
Turnover			(151,120)		(92,284)
<b>Total Salaries</b>		20.0	\$1,094,698	20.0	\$1,207,652
Benefits					
Retirement			201,425		239,944
Medical			165,499		190,773
FICA			81,696		89,666
Retiree Health			35,395		43,595
Payroll Accrual			6,019		6,177
<b>Total Salaries and Benefits</b>		20.0	\$1,584,732	20.0	\$1,777,807
Cost Per FTE Position			79,237		88,890

### Department of Mental Health, Retardation and Hospitals Integrated Mental Health Services

		FY 2007		FY 2008	
	<u>Grade</u>	FTE	Cost	FTE	Cost
Statewide Benefit Assessment			41,600		48,281
Retroactive Payment			4,626		-
Payroll Costs		20.0	\$1,630,958	20.0	\$1,826,088
<b>Total Personnel</b>		20.0	\$1,630,958	20.0	\$1,826,088
Distribution by Source of Funds					
General Revenue		14.4	1,126,851	14.4	1,349,030
Federal Funds		5.6	504,107	5.6	477,058
<b>Total: All Funds</b>		20.0	\$1,630,958	20.0	\$1,826,088

		FY 2007		FY 2008	
	<b>Grade</b>	FTE	Cost	FTE	Cost
Chief of Medical Staff & Clinical Services	0154A	1.0	175,621	1.0	180,832
Assistant Medical Program Director	0747A	1.0	175,370	1.0	185,632
Psychiatrist IV	0447A	4.0	507,922	4.0	541,382
Chief Executive Officer Eleanor Slater	0146A	1.0	130,033	1.0	133,880
Chief Operating Officer (ESH)	0145A	1.0	125,829	1.0	128,936
Exec. Nurse/Eleanor Slater Hospital	0142A	1.0	110,241	1.0	113,531
Radiologist	0742A	1.0	121,909	1.0	129,281
Physician Administrator (Geriatric)	0741A	2.0	280,460	2.0	292,179
Physician Administrator (Gen)	0741A	3.0	411,085	3.0	433,165
Administrator III (MHRH)	0140A	1.0	87,539	1.0	90,166
Clinical Administrator/MHRH	0140A	1.0	100,412	1.0	103,412
Manager of Nursing Services	0140A	2.0	197,214	2.0	202,471
Physician II (General)	0740A	20.5	2,288,660	20.5	2,416,949
Chief Clinical Lab Scientist (Gen)	0139A	1.0	95,872	1.0	98,728
Hospital Administrator	0139A	1.0	96,038	1.0	98,273
Administrator II (MHRH)	0138A	3.0	276,573	3.0	286,094
Assistant Manager of Nursing Services	0137A	2.0	175,527	2.0	180,761
Adm Jcaho Accrd Std Hosp Cnt Q	0135A	1.0	80,798	1.0	84,288
Associate Admin II	0134A	1.0	66,622	1.0	68,756
Asst Dir of Nursing Services	0334A	5.0	393,578	5.0	404,665
Chief Business Management Officer	0134A	1.0	78,741	1.0	82,208
Chief Case Work Supervisor	0134A	1.0	80,367	1.0	82,767
Professional Services Coordinator	0134A	1.0	82,917	1.0	84,768
Supervisor Clinical Lab Scientist Gen.	0334A	3.0	228,234	3.0	241,748
Associate Administrator I (MHRH)	0132A	2.0	146,061	2.0	152,036
Clinical Psychologist (PH.D. Qual)	0332A	1.0	70,683	1.0	73,069
Supervisor of Pharmacy Services	0B32A	2.0	153,386	2.0	190,116
Admin Food Proc & Distribution	0331A	1.0	71,389	1.0	63,242
Psychopharmacologist	0330A	1.0	69,983	1.0	72,028
Sr. Casework Supervisor	0B30A	2.0	130,674	2.0	136,640
Sr Clin Lab Scientist (Gen)	0330A	4.0	257,020	4.0	269,434
Hospital Administrator Compliance Off.	0329A	2.0	120,436	2.0	125,757
Physician Extender	0929A	1.0	92,282	1.0	97,612
Supervising Respiratory Therapy	0328A	2.0	106,536	2.0	109,291
Clinical Lab Scientist (Gen)	0327A	3.0	168,755	3.0	174,148
Clinical Psychologist	0B27A	10.0	729,049	10.0	774,891
Clinical Social Worker	0A27A	13.0	880,278	13.0	929,064

		FY 2007		FY 2008	
	<b>Grade</b>	FTE	Cost	FTE	Cost
Pharmacist	0B27A	3.0	189,404	3.0	196,856
Supervising Therapeutic Activities	0327A	2.0	115,305	2.0	121,048
Chief of Mtr. Pool & Maintenance	0326A	1.0	58,749	1.0	60,501
Clinical Nurse Specialist	0926A	1.0	95,978	1.0	101,606
Nursing Instructor Supervisor	0926A	1.0	93,301	1.0	98,117
Senior Respiratory Therapist	3126A	3.0	168,264	3.0	173,773
Training Supervisor	0326A	1.0	58,281	1.0	60,003
Supervisor Registered Nurse B	0925A	14.0	1,114,240	14.0	1,273,679
Infection Control Nurse	0924A	2.0	171,510	2.0	180,824
Nursing Instructor	0924A	2.0	168,488	2.0	178,540
Principal Dietitian	0324A	3.0	151,851	3.0	157,000
Registered Occupational Therapist	0324A	2.0	99,514	2.0	102,499
Supervising Registered Nurse A	0924A	11.0	921,687	11.0	975,501
Laundry Manager	0323A	1.0	52,422	1.0	53,371
Supt. of Property Control & Supply	0323A	2.0	104,570	2.0	107,656
Food Service Administrator	0322A	2.0	96,007	2.0	96,923
Respiratory Therapist	0322A	1.0	52,153	1.0	53,718
Senior Group Worker	3122A	23.0	1,037,658	23.0	1,063,837
Supervisor of Housekeeping Services	3122A	2.0	95,471	2.0	94,902
Senior Dietitian	0322A	2.0	77,423	2.0	81,213
Assistant Administrative Officer	0121A	1.0	48,476	1.0	49,309
Chief Transportation & Grounds (RIMC)	0321A	1.0	48,278	1.0	49,111
Data Entry Unit Supervisor	0B21A	1.0	52,788	1.0	54,333
Registered Nurse B	0921A	73.6	5,366,809	73.6	5,719,677
Clinical Laboratory Technician	0320A	4.0	176,164	4.0	182,188
Medical Records Technician	0320A	2.0	95,076	2.0	97,881
Mental Health Worker	0320A	26.0	1,161,887	26.0	1,251,312
Physical Therapy Assistant	0320A	1.0	42,640	1.0	43,881
Registered Nurse A	0920A	69.4	5,096,019	69.4	5,555,116
Senior Behavior Specialist	0320A	1.0	45,134	1.0	47,251
Technical Staff Assistant	3120A	1.0	46,840	1.0	47,631
Adaptive Equip Design & Fabricatr	3118A	3.0	126,194	3.0	129,573
Building Superintendent	0318A	5.0	198,101	5.0	203,504
Case Aide Technician	0318A	2.0	81,075	2.0	83,034
Diesel Truck & Heavy Equipment Mech.	3118A	1.0	37,733	1.0	39,862
Executive Assistant (MHRH)	0118A	3.0	129,765	3.0	133,631
Pharmacy Aide II	3118A	8.0	340,793	8.0	352,844

		FY 2007		FY 2008
Grad	le FTE	Cost	FTE	Cost
Principal Cook 0318	A 1.0	43,845	1.0	44,526
Senior Teller 0318	A 1.0	45,581	1.0	46,040
Sr. X-ray Technologist 0318	A 2.0	83,720	2.0	86,463
Licensed Practical Nurse 0517	A 13.0	752,865	13.0	776,397
Property Control & Supply Officer 0317	A 1.0	42,983	1.0	44,273
Payroll Office Supervisor 0317	A 1.0	40,349	1.0	40,935
Behavior Specialist 3116	A 9.0	306,195	9.0	313,566
Chief Clerk 0B16	A 3.0	131,497	3.0	132,177
Clerk Secretary 4116	A 4.0	152,158	4.0	158,430
Data Control Clerk 0315	A 4.0	142,855	4.0	148,649
Institution Housekeeper 0315	A 4.0	159,634	4.0	166,386
Laboratory & Morgue Aide 0315	A 1.0	40,931	1.0	42,160
Med Records Clerk Supervisor3115	A 9.0	352,671	9.0	363,300
Principal Laundry Worker 3115	A 1.0	40,042	1.0	40,618
Program Aide 0315	A 2.0	79,578	2.0	81,479
Sr. Cook 0315	A 4.0	165,189	4.0	168,900
Storekeeper 0315	A 1.0	36,830	1.0	42,160
Community Living Aide 3114	A 35.0	1,341,237	35.0	1,369,021
Fiscal Clerk 0314	A 1.0	39,989	1.0	41,189
Food Service Supervisor 3114	A 17.0	651,103	17.0	649,039
Institution Attendant (Psychiatric) 0314	A 96.0	3,856,432	96.0	3,948,280
Laboratory Assistant 0314	A 2.0	79,807	2.0	82,185
Therapy Aide 0314	A 1.0	38,664	1.0	39,209
Certified Nursing Assistant 3113	A 274.0	9,345,775	274.0	9,917,318
Principal Clerk-Stenographer 0313	A 3.0	107,617	3.0	109,352
Sr. Telephone Operator 4113	A 1.0	37,972	1.0	39,927
Cook 0312	A 11.0	386,754	11.0	397,205
Dental Assistant 0312	A 1.0	33,632	1.0	34,641
Hairdresser 0312	A 1.0	29,573	1.0	30,781
Principal Clerk-Typist 0312	A 1.0	30,583	1.0	32,011
Public Properties Officer 3112	G 1.0	37,989	1.0	38,515
Recreation Leader 3112	A 1.0	37,682	1.0	38,181
Sr. Janitor 3112	A 3.0	97,662	3.0	99,255
Sr. Word Processing Typist 0312	A 10.0	360,103	10.0	372,999
Certified Nursing Assistant 0311	A 1.0	29,532	1.0	29,549
Garment Worker 3111	A 1.0	36,882	1.0	37,356
Groundskeeper 3111	G 2.0	71,524	2.0	73,036

			FY 2007		Y 2008
	<u>Grade</u>	FTE	Cost	FTE	Cost
Institution Attendant	0311A	1.0	37,508	1.0	38,633
Medical Records Clerk	3111A	13.0	455,109	13.0	467,507
Motor Equipment Operator	3111G	4.0	126,698	4.0	129,486
Sr. Stores Clerk	0311A	4.0	139,346	4.0	144,012
Semi-Skilled Laborer	0310G	1.0	31,019	1.0	32,311
Telephone Operator	0310A	5.0	157,447	5.0	162,732
Word Processing Typist	03110A	2.0	60,466	2.0	61,482
Cook's Helper	3109A	66.5	1,999,782	66.5	2,098,834
Janitor	0309A	72.0	2,238,416	72.0	2,304,854
Laundry Worker	3109A	9.0	299,230	9.0	305,487
Senior Clerk Typist	0309A	1.0	31,676	1.0	32,626
Senior Clerk Typist	3109A	1.0	32,453	1.0	34,041
Stores Clerk	3109A	1.0	27,219	1.0	28,168
Laborer	3108G	2.0	67,413	2.0	68,207
Cleaner	0307A	13.0	407,415	13.0	420,430
Clerk	0307A	1.0	34,246	1.0	31,618
Clerk-Typist	0307A	2.0	62,775	2.0	65,046
Subtotal		1,108.0	\$52,855,795	1,108.0	\$55,604,887
Unclassified					
Teacher (MR Spec Ed)	0001A	4.0	261,046	4.0	266,422
Subtotal		4.0	\$261,046	4.0	\$266,422
Overtime			8,787,298		8,301,568
Program Reduction			-	(200.3)	(7,120,452) <sup>(3)</sup>
Turnover			(3,479,223)		(1,491,377)
<b>Total Salaries</b>					
		1,112.0	\$58,424,916	<b>911.7</b>	\$55,561,048
Benefits					
Retirement			9,366,609		10,034,237
Medical			11,212,170		12,188,594
FICA			4,631,418		4,415,666
Retiree Health			1,705,804		1,739,756
Holiday Pay			1,593,613		1,496,483
Payroll Accrual			296,144		286,342

		]	FY 2007	FY 2008		
	Grade	FTE	Cost	FTE	Cost	
<b>Total Salaries and Benefits</b>		1,112.0	\$87,230,674	911.7	\$85,722,126	
Cost Per FTE Position			78,445		94,024	
Statewide Benefit Assessment			1,886,229		1,845,022	
Unemployment Compensation			-		2,467,673	
Workers Compensation			33,678		-	
Retroactive Payment			1,205,454		-	
Payroll Costs		1,112.0	\$90,356,035	911.7	\$90,034,821	
Purchased Services						
Medical Services			5,143,805		4,897,557	
Training and Educational Services			2,537,817		427,849	
Buildings and Grounds Maintenance			39,919		2,168,123	
Management and Consultant Services			15,174		15,174	
Clerical and Temporary Services			3,994		3,994	
Contract Services			7,127		2,155,265	
Total			\$ 7,747,836		\$ 9,667,962	
<b>Total Personnel</b>		1,112.0	\$98,103,871	911.7	\$99,702,783	
Distribution by Source of Funds						
General Revenue		491.2	43,772,755	409.1	44,739,011	
Federal Funds		620.8	54,331,116	475.6	52,013,772	
Restricted Receipts		-	-	27.0	2,950,000	
<b>Total: All Funds</b>		1,112.0	\$98,103,871	911.7	\$99,702,783	

#### Department of Mental Health, Retardation and Hospitals Substance Abuse

		F	Y 2007	F	Y 2008
	<u>Grade</u>	FTE	Cost	FTE	Cost
Classified					
Asst Dir, Financial & Contract Mgmt.	0141A	1.0	104,763	1.0	107,883
Administrator II (MHRH)	0138A	2.0	144,922	2.0	156,392
Programming Services Officer	0131A	2.0	114,236	2.0	120,025
Senior Public Health Promo Specialist	0331A	9.0	567,969	9.0	590,056
Public Health Promotion Specialist	0329A	2.0	129,802	2.0	133,673
Fiscal Management Officer	0B26A	1.0	63,593	1.0	65,743
Central Intake Unit Supervisor	0325A	1.0	55,949	1.0	57,610
TASC Case Manager / Interviewer	0321A	5.0	223,355	5.0	232,457
Case Aide	0316A	1.0	38,852	1.0	40,837
Chief Clerk	0B16A	1.0	36,726	1.0	39,095
Data Control Clerk	0315A	2.0	72,033	2.0	75,309
Subtotal		27.0	\$1,552,200	27.0	\$1,619,080
Turneyor			(166, 901)		(160.512)
Turnover			(166,891)		(169,513)
<b>Total Salaries</b>		27.0	\$1,385,309	27.0	\$1,449,567
Benefits					
Retirement			314,530		301,075
Medical			294,113		259,811
FICA			112,715		103,320
Retiree Health			47,604		51,775
Payroll Accrual			7,505		5,831
<b>Total Salaries and Benefits</b>		27.0	\$2,161,776	27.0	\$2,171,379
Cost Per FTE Position			80,066		80,421
Statewide Benefit Assessment			56,427		55,267
Payroll Costs		27.0	\$2,218,203	27.0	\$2,226,646

#### Department of Mental Health, Retardation and Hospitals Substance Abuse

		FY 2007		FY 2008	
	<b>Grade</b>	FTE	Cost	FTE	Cost
Purchased Services					
Management and Consultant Services			75,000		75,000
Miscellaneous Services			220,000		20,000
Total			\$295,000		\$95,000
<b>Total Personnel</b>		27.0	\$2,513,203	27.0	\$2,321,646
Distribution by Source of Funds					
General Revenue		22.1	1,896,302	22.0	1,975,613
Federal Funds		4.9	616,901	5.0	346,033
<b>Total: All Funds</b>		27.0	\$2,513,203	27.0	\$2,321,646

#### **Department of Mental Health, Retardation and Hospitals Internal Service Programs**

		FY 2007		FY 2008		
	<u>Grade</u>	FTE	Cost	FTE	Cost	
Classified						
Supervisor of Pharmacy Services	0B32A	1.0	78,654	1.0	80,989	
Laundry Manager	0323A	1.0	52,259	1.0	53,956	
Accountant	0320A	1.0	46,862	1.0	48,258	
Pharmacy Aide	0316A	3.0	120,747	3.0	124,355	
Principal Laundry Worker	0315A	1.0	38,892	1.0	40,059	
Principal Clerk Typist	0312A	1.0	37,939	1.0	39,065	
Motor Equipment Operator	0311G	1.0	35,282	1.0	36,705	
Laundry Worker	0309A	11.0	368,186	11.0	382,454	
Subtotal		20.0	\$778,821	20.0	\$805,841	
Overtime			65,000		65,000	
<b>Total Salaries</b>		20.0	\$843,821	20.0	\$870,841	
Benefits						
Retirement			143,305		167,372	
Medical			197,906		234,822	
FICA			59,572		61,648	
Retiree Health			27,137		32,255	
Payroll Accrual			4,129		4,541	
<b>Total Salaries and Benefits</b>		20.0	\$1,275,870	20.0	\$1,371,479	
Cost Per FTE Position			63,794		68,574	
Statewide Benefit Assessment			29,598		31,429	
Payroll Costs		20.0	\$1,305,468	20.0	\$1,402,908	
<b>Total Personnel</b>		20.0	\$1,305,468	20.0	\$1,402,908	
<b>Distribution by Source of Funds</b> Internal Service Funds		20.0	1,305,468	20.0	1,402,908	
Total: All Funds		20.0	\$1,305,468	20.0	\$1,402,908	

### **Office of the Child Advocate**

		FY 2007		FY 2008		
	Grade	FTE	Cost	FTE	Cost	
Classified						
Child Advocate	0862 A	1.0	86,375	1.0	88,879	
Assistant Child Advocate	0834 A	1.0	71,036	1.0	73,166	
Staff Attorney III	0832 A	0.8	52,831	0.8	54,416	
Senior Monitoring and Evaluation Specialist	0825 A	1.0	46,820	1.0	48,224	
Chief Field Investigator	0820 A	1.0	41,277	1.0	42,515	
Administrative Secretary	0816 A	1.0	38,378	1.0	39,643	
Subtotal		5.8	\$336,717	5.8	\$346,843	
Overtime			-		-	
Turnover			(5,708)		(11,022)	
<b>Total Salaries</b>		5.8	\$331,009	5.8	\$335,821	
Benefits						
Retirement			60,958		69,667	
Medical			67,346		76,754	
FICA			24,875		25,735	
Retiree Health			10,259		12,177	
Payroll Accrual			1,761		1,867	
<b>Total Salaries and Benefits</b>		5.8	\$496,208	5.8	\$522,021	
Cost Per FTE Position			85,553		90,004	
Statewide Benefit Assessment			12,579		13,081	
Payroll Costs		5.8	\$508,787	5.8	\$535,102	
Purchased Services						
Clerical and Temporary Services			5,185		5,000	
Total			\$5,185		\$5,000	
<b>Total Personnel</b>		5.8	\$513,972	5.8	\$540,102	
Distribution by Source of Funds						
General Revenue		5.4	475,993	5.4	500,127	
Federal Funds		0.4	37,979	0.4	39,975	
Total: All Funds		5.8	\$513,972	5.8	\$540,102	

## **Commission on the Deaf and Hard of Hearing**

		FY 2007		FY 2008		
	<u>Grade</u>	FTE	Cost	FTE	Cost	
Unclassified						
Executive Director	832	1.0	67,759	1.0	74,247	
Coordinator	828	1.0	53,874	1.0	57,497	
Interpreter Referral Specialist/Adm. Officer	822	1.0	39,608	1.0	42,091	
Subtotal		3.0	\$161,241	3.0	\$173,835	
<b>Total Salaries</b>		3.0	\$161,241	3.0	\$173,835	
Benefits						
Retirement			29,669		36,106	
Medical			37,118		42,616	
FICA			12,202		13,298	
Retiree Health			4,997		6,311	
Payroll Accrual			855		893	
<b>Total Salaries and Benefits</b>		3.0	\$246,082	3.0	\$273,059	
Cost Per FTE Position			82,027		91,020	
Statewide Benefit Assessment			6,127		6,780	
Payroll Costs		3.0	\$252,209	3.0	\$279,839	
Purchased Services						
Training and Educational Services			10,000		10,000	
Other Contract Services			78,000		78,000	
Total			\$88,000		\$88,000	
<b>Total Personnel</b>		3.0	\$340,209	3.0	\$367,839	
Distribution by Source of Funds						
General Revenue			322,709		350,339	
Federal Funds			17,500		17,500	
<b>Total: All Funds</b>		3.0	\$340,209	3.0	\$367,839	

## **Rhode Island Developmental Disabilities Council**

		FY 2007		FY 2008		
	<b>Grade</b>	FTE	Cost	FTE	Cost	
Classified						
Executive Director	0137A	1.0	89,174	1.0	91,966	
Assistant Director	0133A	1.0	72,937	1.0	75,124	
Subtotal		2.0	\$162,111	2.0	\$167,090	
<b>Total Salaries</b>		2.0	\$162,111	2.0	\$167,090	
Benefits						
Retirement			29,828		34,704	
Medical			24,339		27,443	
FICA			12,400		12,782	
Retiree Health			5,024		6,066	
Payroll Accrual			842		884	
<b>Total Salaries and Benefits</b>		2.0	\$234,544	2.0	\$248,969	
Cost Per FTE Position			117,272		124,485	
Statewide Benefit Assessment			6,160		6,517	
Payroll Costs		2.0	\$240,704	2.0	\$255,486	
Purchased Services						
Building and Grounds Maintenance			812		-	
Management and Consultant Services			459		-	
Clerical and Temporary Services			482		-	
Total			\$1,753		-	
<b>Total Personnel</b>		2.0	\$242,457	2.0	\$255,486	
Distribution by Source of Funds						
Federal Funds		2.0	242,457	2.0	255,486	
Total: All Funds		2.0	\$242,457	2.0	\$255,486	

### **Governor's Commission on Disabilities**

		FY 2007		FY 2008		
	<b>Grade</b>	FTE	Cost	FTE	Cost	
Classified						
Executive Secretary	0132A	1.0	73,169	1.0	75,363	
Principal State Building Code Official (Access)	0331A	1.0	70,463	1.0	72,552	
Senior State Building Code Official (Access)	0328A	1.0	63,458	1.0	65,327	
Subtotal		3.0	\$207,090	3.0	\$213,242	
Unclassified						
Special Projects Coordinator	0829A	1.0	64,706	1.0	69,093	
Communications & Training Coordinator	0826A	1.0	11,003	-	-	
Assistant ADA Coordinator	0824A	1.0	44,869	1.0	48,047	
Administrative Aide	0805A	0.6	17,807	0.6	18,430	
Subtotal		3.6	\$138,385	2.6	\$135,570	
<b>Total Salaries</b>		6.6	\$345,475	5.6	\$348,812	
Benefits						
Retirement			63,569		74,278	
Medical			65,603		74,393	
FICA			26,430		27,358	
Retiree Health			10,705		12,983	
Payroll Accrual			1,367		1,984	
<b>Total Salaries and Benefits</b>		6.6	\$513,149	5.6	\$539,808	
Cost Per FTE Position			77,750		96,394	
Statewide Benefit Assessment			13,128		13,763	
Payroll Costs		6.6	\$526,277	5.6	\$553,571	
Purchased Services						
Training and Education Services			4,213		4,620	
Buildings and Grounds Maintenance			4,680		5,052	
Management and Consultant Services			58,413		19,584	
Other Contract Services			20,327		41,381	
Total			\$87,633		\$70,637	
<b>Total Personnel</b>		6.6	\$613,910	5.6	\$624,208	

### **Governor's Commission on Disabilities**

	FY 2007		FY 2008		
	<u>Grade</u>	FTE	Cost	FTE	Cost
Distribution by Source of Funds					
General Revenue		5.7	528,254	4.5	511,237
Federal Funds		0.9	70,728	1.1	101,824
Restricted Receipts		-	14,928	-	11,147
Total: All Funds		6.6	\$613,910	5.6	\$624,208

# **Commission for Human Rights**

		FY 2007		FY 2008		
	<b>Grade</b>	FTE	Cost	FTE	Cost	
Unclassified						
Executive Secretary	0832	1.0	69,341	1.0	71,420	
Legal Counsel	0826	2.0	126,086	2.0	129,821	
EEOC Project Director	0320	1.0	45,405	1.0	47,338	
HUD Project Director	0320	1.0	47,059	1.0	49,697	
Senior Compliance Officer	0319	3.5	147,869	3.5	155,226	
Investigator	0314	3.0	105,480	3.0	108,883	
Chief Clerk	0E13	1.0	43,081	1.0	44,349	
Administrative Aide	0310	2.0	62,577	2.0	65,469	
Subtotal		14.5	\$646,898	14.5	\$672,203	
<b>Total Salaries</b>		14.5	\$646,898	14.5	\$672,203	
Benefits						
Retirement			119,032		139,617	
Medical			147,981		183,358	
FICA			49,488		51,423	
Retiree Health			20,045		24,403	
Payroll Accrual			3,440		3,802	
<b>Total Salaries and Benefits</b>		14.5	\$986,884	14.5	\$1,074,806	
Cost Per FTE Position			68,061		74,125	
Statewide Benefit Assessment			24,580		26,216	
Payroll Costs		14.5	\$1,011,464	14.5	\$1,101,022	
Purchased Services						
Training and Educational Services			17,163		17,163	
Clerical and Temporary Services			26,389		26,389	
Total			\$43,552		\$43,552	
<b>Total Personnel</b>		14.5	\$1,055,016	14.5	\$1,144,574	

## **Commission for Human Rights**

		FY 2007		FY 2008	
	<b>Grade</b>	FTE	Cost	FTE	Cost
Distribution by Source of Funds					
General Revenue		11.5	809,522	11.5	882,150
Federal Funds		3.0	245,494	3.0	262,424
<b>Total: All Funds</b>		14.5	\$1,055,016	14.5	\$1,144,574

#### **Office of the Mental Health Advocate**

		FY 2007		FY 2008		
	<u>Grade</u>	FTE	Cost	FTE	Cost	
Unclassified						
Mental Health Advocate	0862 F	1.0	89,854	1.0	93,556	
Staff Attorney III	0832 A	1.7	130,113	1.7	133,883	
Administrative Assistant	0823A	1.0	47,392	1.0	50,081	
Subtotal		3.7	267,359	3.7	277,520	
<b>Total Salaries</b>		3.7	\$267,359	3.7	\$277,520	
Benefits						
Retirement			49,194		57,642	
Medical			32,610		38,407	
FICA			20,452		21,230	
Retiree Health			8,286		10,074	
Payroll Accrual			1,389		1,469	
<b>Total Salaries and Benefits</b>		3.7	\$379,290	3.7	\$406,342	
Cost Per FTE Position			102,511		109,822	
Statewide Benefit Assessment			10,159		10,823	
Payroll Costs		3.7	\$389,449	3.7	\$417,165	
Purchased Services						
Medical Services			2,200		2,200	
Clerical and Temporary Services			200		200	
Other Contract Services			100		100	
Total			\$2,500		\$2,500	
<b>Total Personnel</b>		3.7	\$391,949	3.7	\$419,665	
Distribution by Source of Funds						
General Revenue		3.7	391,949	3.7	419,665	
<b>Total: All Funds</b>		3.7	\$391,949	3.7	\$419,665	

This page was intentionally left blank.

# Education

## Department of Elementary and Secondary Education Agency Summary

	FY 2007		FY 2008		
	FTE	Cost	FTE	Cost	
Distribution by Category					
Classified	67.0	2,519,905	67.0	2,599,804	
Nonclassified	265.2	19,233,243	268.2	20,237,915	
Overtime		46,269		41,000	
Turnover		(834,983)		(830,503)	
Total Salaries	332.2	\$20,964,434	335.2	\$22,048,216	
Benefits					
Retirement		3,821,806		4,523,765	
Medical		3,318,439		3,951,678	
FICA		1,601,035		1,700,235	
Retiree Health		807,669		955,799	
Holiday Pay		500		500	
Payroll Accrual		108,252		117,741	
<b>Total Salaries and Benefits</b>	332.2	\$30,622,135	335.2	\$33,297,934	
Cost Per FTE Position		92,180		99,338	
Temporary and Seasonal		594,787		585,884	
Statewide Benefit Assessment		795,913		855,333	
Payroll Costs	332.2	\$32,012,835	335.2	\$34,739,151	
Purchased Services					
Medical Services		8,600		8,600	
Design and Engineering Services		45,886		-	
Training and Educational Services		12,256,116		11,401,518	
Buildings and Grounds Maintenance		75,828		75,828	
Information Technology		637,745		584,685	
Legal Services		119,000		119,000	
Management and Consultant Services		118,500		103,500	
Clerical and Temporary Services		375,637		340,462	

## Department of Elementary and Secondary Education Agency Summary

	FY 2007		FY 2008	
	FTE	Cost	FTE	Cost
Other Contract Services		112,950		106,650
University and College Services		4,143,513		4,082,336
Total		\$17,893,775		\$16,822,579
<b>Total Personnel</b>	332.2	\$49,906,610	335.2	\$51,561,730
Distribution by Source of Funds				
General Revenue	269.9	32,910,537	272.9	34,918,812
Federal Funds	53.0	15,967,186	53.0	15,620,150
Restricted Receipts	9.4	983,001	9.4	1,022,768
Other Funds	-	45,886	-	-
<b>Total: All Funds</b>	332.2	\$49,906,610	335.2	\$51,561,730

#### **Department of Elementary and Secondary Education Adminstration of the Comprehensive Education Strategy**

		FY 2007		F	Y 2008	
	Grade	FTE	Cost	FTE	Cost	-
Classified						•
Technical Support Specialist I	0328 A	2.0	120,245	2.0	123,852	
Office Manager	0323 A	2.0	101,624	2.0	104,624	
System Support Tech	0321 A	1.0	45,695	1.0	47,066	
Clerk Secretary	0321 A	5.0	199,214	5.0	205,173	
Assistant Administrative Officer	0321 A	2.0	84,386	2.0	86,898	
Research Technician	0319 A	1.0	39,567	1.0	40,754	
Information Aide	0316 A	8.0	305,761	8.0	314,889	
Information Services Tech.	0316 A	6.0	216,612	6.0	223,108	
Fiscal Clerk	0314 A	3.0	109,544	3.0	112,821	
Principal PreAudit Clerk	0314 A	1.0	34,227	1.0	35,254	
Principal Clerk Steno	0313 A	1.0	44,132	1.0	45,440	
Document Imaging Tech	0312 A	1.0	36,655	1.0	37,755	
Sr. Telephone Operator	B13	1.0	31,926	1.0	32,884	
Subtotal		34.0	\$1,369,588	34.0	\$1,410,518	
Non-Classified		1.0		1.0		
Commissioner	149.0	1.0	149,068	1.0	153,540	
Deputy Assistant Commissioner	95.8-143.0	2.0	267,940	2.0	275,979	
Chief Legal Counsel	95.8-143.0	1.0	130,622	1.0	134,541	
Executive Assistant to the Commissioner	7.5-108.5	1.0	91,052	1.0	93,784	
Director	84.9-124.3	9.0	971,102	9.0	1,000,235	
Legal Counsel	75.5-108.5	3.0	296,655	3.0	305,555	
Media Relations Officer	71.3-101.5	1.0	92,622	1.0	95,401	
Public Information Officer	71.3-101.5	1.0	86,974	1.0	89,582	
Human Resources Associate	60.4-82.8	1.0	70,000	1.0	72,100	
Grade I	72.1-88.2	46.1	3,858,057	46.1	3,973,790	
Grade II	65.4-81.5	16.6	1,317,269	16.6	1,356,785	
Grade III	50.7-66.8	1.0	58,545	1.0	60,301	
Executive Staff Assistant	54.4-73.5	1.0	59,014	1.0	60,784	
Special Assistant	71.3-101.5	3.0	227,460	3.0	234,284	
Senior Staff Assistant	42.8-54.7	2.0	96,990	2.0	99,900	
Personnel Specialist	38.5-49.1	1.0	39,000	1.0	40,170	
Staff Assistant	27.1-40.0	3.0	130,087	3.0	133,990	
Architect		-	-	1.0	80,169	(1)
Engineer		-	-	1.0	72,169	(1)
Facilities Coordinator		-	-	1.0	65,490	(1)
Subtotal		93.7	\$7,942,457	96.7	\$8,398,549	
Turnover			(336,742)		(298,031)	

#### **Department of Elementary and Secondary Education Adminstration of the Comprehensive Education Strategy**

		FY 2007		FY 2008		
	<u>Grade</u>	FTE	Cost	FTE	Cost	
<b>Total Salaries</b>		127.7	\$8,975,303	130.7	\$9,511,036	
Benefits						
Retirement			1,624,299		1,944,035	
Medical			1,241,966		1,515,498	
FICA			664,895		705,768	
Retiree Health			431,404		498,534	
Payroll Accrual			46,057		51,711	
<b>Total Salaries and Benefits</b>		127.7	\$12,983,924	130.7	\$14,226,582	
Cost Per FTE Position			101,675		108,849	
Statewide Benefit Assessment			341,068		370,933	
Payroll Costs		127.7	\$13,324,992	130.7	\$14,597,515	
Purchased Services						
Design and Engineering Services			45,886		-	
Training and Educational Services			10,949,955		10,109,825	
Information Technology			637,745		584,685	
Legal Services			14,000		14,000	
Management and Consultant Services			103,500		103,500	
Clerical and Temporary Services			121,137		85,962	
Other Contract Services			86,600		80,300	
University and College Services			4,143,513		4,082,336	
Total			\$16,102,336		\$15,060,608	
<b>Total Personnel</b>		127.7	\$29,427,328	130.7	\$29,658,123	
Distribution by Source of Funds						
General Revenue		78.7	13,509,737	81.7	14,087,301	
Federal Funds		40.2	14,951,764	40.2	14,615,250	
Restricted Receipts		8.9	919,941	8.9	955,572	
Other Funds		-	45,886	-	-	
<b>Total: All Funds</b>		127.7	\$29,427,328	130.7	\$29,658,123	

#### **Department of Elementary and Secondary Education Davies Career and Technical School**

		FY 2007		FY 2008		
	<b>Grade</b>	FTE	Cost	FTE	Cost	
Classified						
Sr. Maintenance Technician		1.0	37,681	1.0	38,811	
Janitors		8.0	267,575	8.0	276,909	
Laborer		1.0	36,957	1.0	38,066	
Fiscal Clerks		2.0	74,159	2.0	76,361	
Sr. Word Processing Typists		5.0	154,256	5.0	162,066	
Telephone Operator		1.0	36,131	1.0	37,207	
Subtotal		18.0	\$606,759	18.0	\$629,420	
Non-Classified						
Director		1.0	119,051	1.0	122,623	
Supervisors of Instruction		2.0	174,715	2.0	179,957	
Coordinator		8.0	531,164	8.0	558,138	
School to Work Personnel		2.0	89,402	2.0	94,451	
Administrative Secretary		1.5	62,044	1.5	63,905	
Academic Teachers		50.0	3,284,882	50.4	3,526,838	
Vocational Teachers		29.5	2,097,980	29.5	2,199,241	
Guidance Counselors		6.0	410,633	6.0	427,628	
Teacher Assistant		5.0	172,332	5.0	179,525	
School Based Coordinators		6.0	193,432	6.0	199,235	
Social Worker		1.0	74,702	1.0	76,944	
Teacher Quality		0.6	38,076	0.5	35,271	
Home Community Liaison		0.5	18,180	0.5	18,725	
Reading Teacher		2.0	136,553	1.7	125,258	
Subtotal		115.0	\$7,403,146	115.0	\$7,807,739	
Overtime			40,269		35,000	
Turnover			(113,893)		(152,002)	
<b>Total Salaries</b>		133.0	\$7,936,281	133.0	\$8,320,157	
Benefits						
Retirement			1,452,884		1,720,828	
Medical			1,377,400		1,626,152	
FICA			606,903		662,108	
Retiree Health			249,884		306,173	

#### **Department of Elementary and Secondary Education Davies Career and Technical School**

		FY 2007		FY 2008		
	<u>Grade</u>	FTE	Cost	FTE	Cost	
Payroll Accrual			41,189		44,105	
<b>Total Salaries and Benefits</b>		133.0	\$11,664,541	133.0	\$12,679,523	
Cost Per FTE Position			87,703		95,335	
Temporary and Seasonal			330,900		369,797	
Statewide Benefit Assessment			301,063		323,123	
Payroll Costs		133.0	\$12,296,504	133.0	\$13,372,443	
Purchased Services						
Medical Services			1,000		1,000	
Training and Educational Services			58,486		49,342	
Buildings and Grounds Maintenance			20,000	20,000		
Legal Services			45,000	45,000		
Management and Consultant Services			15,000		-	
Clerical and Temporary Services			254,500		254,500	
Other Contract Services			25,000		25,000	
Total			\$418,986		\$394,842	
<b>Total Personnel</b>		133.0	\$12,715,490	133.0	\$13,767,285	
Distribution by Source of Funds						
General Revenue		122.2	11,903,071	122.2	12,950,752	
Federal Funds		10.8	812,419	10.8	816,533	
<b>Total: All Funds</b>		133.0	\$12,715,490	133.0	\$13,767,285	

#### Department of Elementary and Secondary Education Rhode Island School for the Deaf

		FY 2007		FY 2008		
	Grade	FTE	Cost	FTE	Cost	
Classified						
Certified Occupational Therapy Assistant	0320 A	1.0	35,438	1.0	36,501	
Clerk Secretary	0319 A	1.0	41,063	1.0	42,295	
Assistant Business Manager	0316 A	1.0	44,990	1.0	46,340	
Information Aide	0315 A	2.0	73,400	2.0	75,602	
Audio Test Technician	0314 A	4.0	133,022	4.0	137,013	
Fiscal Clerk	0314 A	1.0	38,935	1.0	40,103	
School Bus Driver	0311 A	1.0	33,017	1.0	34,008	
Maintenance Technician	0310 A	1.0	36,232	1.0	37,319	
Senior Janitor	0312 A	1.0	33,742	1.0	34,754	
Janitor	0309 A	1.0	32,040	1.0	33,001	
Subtotal		14.0	\$501,879	14.0	\$516,936	
Non-Classified						
Director	68.3-107.7	1.0	118,450	1.0	122,003	
Assistant Director	58.9-91.8	2.0	216,050	2.0	222,531	
Personnel Specialist	43.8-66.0	1.0	70,582	1.0	72,700	
Media Specialist	33.8-60.18	1.0	49,815	1.0	51,309	
Staff Assistant	30.3-44.7	1.0	57,781	1.0	59,514	
Transitional Coordinator	43.8-66.0	1.0	70,064	1.0	72,166	
Audiologist	55.0-71.0	2.0	135,081	2.0	139,134	
Guidance	33.8-60.18	1.0	76,017	1.0	79,058	
Linguist	33.8-60.18	1.0	68,147	1.0	70,872	
School Nurse	33.8-60.18	1.0	41,645	1.0	43,311	
Social Worker	55.0-71.0	1.0	76,340	1.0	78,631	
Occupational Therapist	33.8-60.18	1.0	74,160	1.0	76,385	
Psychologist	33.8-60.18	1.0	50,991	1.0	53,031	
Speech Pathologist	33.8-60.18	3.0	185,110	3.0	192,515	
Teacher	33.8-60.18	32.0	2,190,707	32.0	2,278,334	
Librarian	33.8-60.18	1.0	76,017	1.0	79,058	
Teacher Assistant	14.8-20.5	2.0	47,177	2.0	49,064	
Interpreter		1.0	47,525	1.0	48,951	
Subtotal		54.0	\$3,651,659	54.0	\$3,788,567	
Overtime			6,000		6,000	
Turnover			(379,769)		(374,555)	
<b>Total Salaries</b>		68.0	\$3,779,769	68.0	\$3,936,948	

#### Department of Elementary and Secondary Education Rhode Island School for the Deaf

		FY 2007		FY 2008		
	<b>Grade</b>	FTE	Cost	FTE	Cost	
D 64-						
Benefits Retirement			694,377		800 720	
Medical			665,165		800,729 770,500	
FICA			309,380		311,953	
Retiree Health			117,917		140,924	
Retrice Health			117,917		110,921	
Holiday			500		500	
Payroll Accrual			19,604		20,395	
<b>Total Salaries and Benefits</b>		68.0	\$5,586,712	68.0	\$5,981,949	
Cost Per FTE Position			82,158		87,970	
			,		,	
Temporary and Seasonal			263,887		216,087	
Statewide Benefit Assessment			143,405		150,354	
Payroll Costs		68.0	\$5,994,004	68.0	\$6,348,390	
Purchased Services						
Medical Services			7,600		7,600	
Training and Educational Services			196,164		190,840	
Buildings and Grounds Maintenance			55,828		55,828	
Legal Services			60,000		60,000	
Other Contract Services			1,350		1,350	
Total			\$320,942		\$315,618	
<b>Total Personnel</b>		68.0	\$6,314,946	68.0	\$6,664,008	
Distribution by Source of Funds						
General Revenue		66.0	6,111,943	66.0	6,475,641	
Federal Funds		2.0	203,003	2.0	188,367	
			,		,	
<b>Total: All Funds</b>		68.0	\$6,314,946	68.0	\$6,664,008	

#### **Department of Elementary and Secondary Education Education Aid**

		FY 2007		FY 2008	
	Grade	FTE	Cost	FTE	Cost
Classified					
Clerk Secretary	0321A	1.0	41,679	1.0	42,930
Subtotal	032111	1.0	<b>\$41,679</b>	1.0 1.0	\$42,930 \$42,930
Nonclassified					
Director	84.9-124.3	1.0	111,448	1.0	114,791
Grade I	72.1-88.2	1.5	124,533	1.5	128,269
Subtotal	72.1-00.2	1.5 2.5	\$235,981	1.5 2.5	\$243,060
Turnover			(4,579)		(5,915)
<b>Total Salaries</b>		3.5	\$273,081	3.5	\$280,075
Benefits					
Retirement			50,246		58,173
Medical			33,908		39,528
FICA			19,857		20,406
Retiree Health			8,464		10,168
Payroll Accrual			1,402		1,530
<b>Total Salaries and Benefits</b>		3.5	\$386,958	3.5	\$409,880
Cost Per FTE Position			110,559		117,109
Statewide Benefit Assessment			10,377		10,923
Payroll Costs		3.5	\$397,335	3.5	\$420,803
Purchased Services					
Training and Educational Services <b>Total</b>			1,051,511 <b>\$1,051,511</b>		1,051,511 <b>\$1,051,511</b>
<b>Total Personnel</b>		3.5	\$1,448,846	3.5	\$1,472,314

#### **Department of Elementary and Secondary Education Education Aid**

		FY 2007		FY 2008	
	<b>Grade</b>	FTE	Cost	FTE	Cost
Distribution by Source of Funds					
General Revenue		3.0	1,385,786	3.0	1,405,118
Restricted Receipts		0.5	63,060	0.5	67,196
<b>Total: All Funds</b>		3.5	\$1,448,846	3.5	\$1,472,314

## Public Higher Education Agency Summary

	F	FY 2007		Y 2008
-	FTE	Cost	FTE	Cost
Distribution by Category				
Classified	1,515.8	53,316,389	1,519.8	55,753,033
Unclassified	1.0	142,386	1.0	147,370
Nonclassified	2,467.4	175,218,506	2,483.3	184,132,458
Overtime		7,130,740		7,371,044
Turnover		(8,093,701)		(7,067,624)
<b>Total Salaries</b>	3,984.2	\$227,714,320	4,004.2	\$240,336,281
Benefits				
Retirement		27,456,834		35,924,988
Medical		40,302,132		50,336,763
FICA		19,636,128		21,491,544
Retiree Health		5,089,196		6,176,838
Other		2,109,201		3,343,535
Holiday Pay		484,343		450,336
Payroll Accrual		1,170,552		1,417,537
<b>Total Salaries and Benefits</b>	3,984.2	\$323,962,706	4,004.2	\$359,477,822
Cost Per FTE Position		81,311		89,776
Temporary and Seasonal		66,649,688		75,688,520
Statewide Benefit Assessment		8,744,173		9,767,629
Payroll Costs	3,984.2	\$399,356,567	4,004.2	\$444,933,971
Purchased Services				
Medical Services		163,109		178,322
Design and Engineering Services		2,961,556		3,183,473
Training and Educational Services		2,580,951		2,638,073
Buildings and Grounds Maintenance		3,420,735		3,947,869
Legal Services		469,555		495,286

## Public Higher Education Agency Summary

	F	<b>TY 2007</b>	FY 2008		
-	FTE	Cost	FTE	Cost	
Management and Consultant Services		1,049,418		806,156	
Other Contract Services		1,331,938		1,736,380	
Total		\$11,977,262		\$12,985,559	
<b>Total Personnel</b>	3,984.2	\$411,333,829	4,004.2	\$457,919,530	
Distribution by Source of Funds					
General Revenue	1,262.5	132,213,511	1,010.3	131,338,132	
Other Funds	2,288.3	229,304,494	2,553.5	275,179,105	
Restricted Receipts	4.0	1,220,568	4.0	801,962	
Federal Funds	1.0	157,832	1.0	149,331	
Other Funds Third Party	428.6	48,437,424	435.5	50,451,000	
Reconcile to FTE Authorization	355.4	-	348.5	-	
Total: All Funds	4,339.8	\$411,333,829	4,352.8	\$457,919,530	

# Public Higher Education Board of Governors/Office of Higher Education

		FY 2007		FY 2008		
	<u>Grade</u>	FTE	Cost	FTE	Cost	
Unclassified						
Commissioner	900 F	1.0	142,386	1.0	147,370	
Subtotal		1.0	\$142,386	1.0	\$147,370	
Nonclassified						
Deputy/Associate Commissioners	20	3.0	424,845	3.0	425,911	
Legal Counsel/Labor Relations	19	1.0	117,518	1.0	120,908	
Director, Internal Audit	16	1.0	93,984	1.0	95,428	
Director, Academic Assessment	16	1.0	67,600	1.0	72,450	
Policy Analyst	15	1.0	62,400	1.0	72,450	
Budget Administrator	13	1.0	67,019	1.0	70,414	
Internal Auditor	13	1.0	66,108	1.0	68,087	
Facilities Coordinator	12	1.0	31,200	1.0	32,292	
Senior Asst to Assoc Commissioner	12	1.0	52,443	1.0	54,279	
Education Specialist II	В	2.0	153,222	2.0	159,471	
Administrative Assistant to Commissioner	10	1.0	58,429	1.0	48,205	
Information Technologist	10	1.0	43,685	1.0	45,015	
Business Analyst	10	0.8	45,000	1.0	49,716	
Staff Assistant	9	1.0	46,149	1.0	51,719	
Executive Assistant	7	3.0	148,865	3.0	165,880	
Personnel Assistant	7	0.2	14,457	-	-	
Receptionist	4	1.0	22,271	1.0	23,050	
Subtotal		21.0	\$1,515,195	21.0	\$1,555,275	
Turnover			(290,810)		(295,164)	
<b>Total Salaries</b>		22.0	\$1,366,771	22.0	\$1,407,481	
Benefits						
Retirement			160,641		180,752	
Medical			187,618		251,560	
FICA			95,167		110,343	
Retiree Health			6,170		13,482	
Other			5,083		24,934	
Payroll Accrual			18,985		19,224	

# Public Higher Education Board of Governors/Office of Higher Education

		FY 2007		FY 2008	
	<b>Grade</b>	FTE	Cost	FTE	Cost
<b>Total Salaries and Benefits</b>		22.0	\$1,840,435	22.0	\$2,007,776
Cost Per FTE Position			83,656		91,263
Temporary and Seasonal			19,764		3,676
Statewide Benefit Assessment			51,377		55,274
Payroll Costs		22.0	\$1,911,576	22.0	\$2,066,726
Purchased Services					
Design and Engineering Services			400		400
Training and Educational Services			72,969		26,781
Legal Services			30,000		40,000
Management and Consultant Services			429,361		154,500
Other Contract Services			403,500		256,000
Total			\$936,230		\$477,681
<b>Total Personnel</b>		22.0	\$2,847,806	22.0	\$2,544,407
Distribution by Source of Funds					
General Revenue		21.0	2,085,613	21.0	2,220,076
Federal Funds		1.0	157,832	1.0	149,331
Restricted Receipts		-	604,361	-	175,000
Total: All Funds		22.0	\$2,847,806	22.0	\$2,544,407

## University of Rhode Island Agency Summary

		FY 2007		FY 2008	
	Grade	FTE	Cost	FTE	Cost
Distribution by Category					
Classified		960.1	32,249,194	957.6	33,695,315
Nonclassified		1,277.8	99,878,828	1,287.9	105,408,616
Overtime			4,879,159		4,860,623
Turnover			(3,170,128)		(5,882,774)
<b>Total Salaries</b>		2,237.9	\$133,837,053	2,245.6	\$138,081,780
Benefits					
Retirement			16,277,303		20,594,924
Medical			23,662,010		28,898,443
FICA			11,280,708		12,019,673
Retiree Health			4,028,260		4,913,260
Other			1,749,117		2,878,579
Holiday Pay			343,944		296,793
Payroll Accrual			761,211		832,698
<b>Total Salaries and Benefits</b>		2,237.9	\$191,939,606	2,245.6	\$208,516,150
Cost Per FTE Position			85,767		92,857
Temporary and Seasonal			39,895,274		44,357,965
Statewide Benefit Assessment			5,237,269		5,691,034
Payroll Costs		2,237.9	\$237,072,149	2,245.6	\$258,565,149
Purchased Services					
Medical Services			126,474		133,463
Design and Engineering Services			2,684,276		2,865,753
Training and Educational Services			1,939,147		1,885,399
Buildings and Grounds Maintenance			2,077,730		2,420,201
Legal Services			311,646		316,848
Management and Consultant Services			440,356		427,544
Other Contract Services			267,500		257,000
Total			\$7,847,129		\$8,306,208
<b>Total Personnel</b>		2,237.9	\$244,919,278	2,245.6	\$266,871,357

## University of Rhode Island Agency Summary

		FY 2007			FY 2008	
	Grade	FTE	Cost	FTE	Cost	
Distribution by Source of Funds						
General Revenue		452.6	54,807,451	348.9	51,645,786	
Other Funds		1,487.5	153,052,141	1,594.2	177,411,400	
Other Funds Third Party		297.9	37,059,686	302.5	37,814,171	
Reconcile to FTE Authorization		304.1	-	299.5	-	
Total: All Funds	,	2,542.1	\$244,919,278	2,545.1	\$266,871,357	

<b>Education and General</b>	

Education and General			FY 2007	FY 2008		
	<u>Grade</u>	FTE	Cost	FTE	Cost	
Classified						
Technical Support Specialist II	332	1.8	122,793	1.8	126,477	
Technical Support Specialist I	328	1.0	63,513	1.0	65,418	
Supvr. Employee Relations Officer	328	3.8	241,517	3.8	248,763	
Chief of Construction/Maintenance	328	2.0	116,024	2.0	119,505	
Senior Recruitment Specialist	327	1.0	60,901	1.0	62,728	
Fiscal Management Officer	326	1.0	56,053	1.0	57,735	
Human Resource Analyst	326	2.0	100,781	2.0	103,804	
Coordinator of Library Services	325	1.0	55,942	1.0	57,620	
Campus Police Captain, Enforcement	325	2.0	112,347	2.0	115,717	
Systems Support Technician III	324	1.0	48,433	1.0	49,886	
Principal Computer Operator	324	5.0	247,664	5.0	255,094	
Employee Benefits	322	1.0	43,978	1.0	45,297	
Plumber Supervisor	322	1.0	47,477	1.0	48,901	
Assistant Admin.	321	3.0	84,972	3.0	87,521	
Systems Support Technician	321	1.0	41,844	1.0	43,099	
Supervising Preaudit Clerk	321	2.0	97,327	2.0	100,247	
Technical Staff Assistant	320	5.0	224,989	5.0	231,739	
Information Services Tech. II	320	1.0	43,368	1.0	44,669	
HVAC Shop Supervisor	320	1.0	45,794	1.0	47,168	
Electronic Digital Technician	320	1.0	44,972	1.0	46,321	
Electrician Sup.	320	1.0	45,256	1.0	46,614	
Personnel Aide	319	2.0	90,018	2.0	92,719	
Assistant Business Management Officer	319	2.0	89,284	2.0	91,963	
Systems Support Tech I	318	5.7	239,199	5.7	246,375	
Senior Teller	318	1.0	44,224	1.0	45,551	
Plumber/Water Tech	318	1.0	37,883	1.0	39,019	
Librarian	318	8.0	331,235	8.0	341,172	
Building Maintenance Supervisor	318	2.0	86,241	2.0	88,828	
Building Superintendent	318	4.0	147,779	4.0	152,212	
Fire/Burglar Alarm Technician	318	3.0	111,186	3.0	114,522	
Automotive Service Supervisor	318	1.0	43,009	1.0	44,299	
Supervising Campus Patrol	317	1.0	42,884	1.0	44,171	
Property Control and Supply Officer	317	4.0	159,687	4.0	164,478	
Higher Ed. Payroll Office Preaudit Clk.	317	14.0	532,888	14.0	548,875	
Higher Ed. Financial Preaudit Clerk	317	4.0	158,968	4.0	163,737	
Heating Plant Operator	317	2.0	86,092	2.0	88,675	

Education and General		FY 2007		FY	2008
	Grade	FTE	Cost	FTE	Cost
Grounds Superintendent	317	4.0	164,682	4.0	169,622
Fire Safety Inspector	317	3.0	117,026	3.0	120,537
Campus Police Officer	317	18.0	658,977	18.0	678,746
Senior Fireperson	316	2.0	103,167	2.0	106,262
Senior Enrollment Services Repre.	316	6.6	208,678	6.6	214,938
Scientific Research Grant	316	5.3	199,939	5.3	205,937
Refrigeration Mechanic	316	1.0	24,611	1.0	25,349
Plumber	316	4.0	135,632	4.0	139,701
Electrician	316	3.0	117,390	3.0	120,912
Clerk Secretary	316	1.0	40,065	1.0	41,267
Chief Clerk	316	1.6	66,078	1.6	68,060
Warehouse Supervisor	315	1.0	40,892	1.0	42,119
Storekeeper	315	7.0	270,898	7.0	279,025
Principal Janitor	315	1.0	41,778	1.0	43,031
Locksmith	315	1.0	40,082	1.0	41,284
Information Aide	315	3.0	105,749	3.0	108,921
Enrollment Services Rep.	315	15.0	509,442	15.0	524,725
Data Control Clerk	315	4.0	149,423	4.0	153,906
Campus Patrol Person	315	6.0	217,463	6.0	223,987
Licensed Steamfitter	315	1.0	21,429	1.0	22,072
Steamfitter	314	1.0	40,393	1.0	41,605
Sr. Reconcilation Clerk	314	1.0	37,010	1.0	38,120
Sheet Metal Worker	314	1.0	39,598	1.0	40,786
Senior Maintenance Technician	314	15.0	553,199	15.0	569,795
Painter	314	4.0	182,458	4.0	187,932
Heavy Motor Equipment Operator	314	2.0	56,483	2.0	58,177
Fiscal Clerk	314	21.0	676,240	21.0	696,527
Carpenter	314	2.0	80,136	2.0	82,540
Automotive Mechanic	314	4.0	135,364	4.0	139,425
Supervising Word Processing Typist	313	3.0	108,918	3.0	112,186
Senior Gardener	313	2.0	77,302	2.0	79,621
Principal Clerk Stenographer	313	12.0	497,236	12.0	512,153
Mechanical Parts Storekeeper	313	1.0	37,588	1.0	38,716
Senior Word Processing Typist	312	116.0	3,614,525	116.0	3,722,961
Senior Janitor	312	8.0	261,564	8.0	269,411
Principal Clerk Typist	312	6.0	209,416	6.0	215,698
Library Technician	312	15.0	489,200	15.0	503,876

Education and General		FY 2007		FY 2008		
	Grade	FTE	Cost	FTE	Cost	
Compositor	312	1.0	36,834	1.0	37,939	
Senior Stores Clerk	311	2.0	73,395	2.0	75,597	
Motor Equipment Operator	311	1.0	37,743	1.0	38,875	
Groundskeeper	311	16.0	554,825	16.0	571,470	
Central Mail Room Clerk	311	7.5	267,959	7.5	275,998	
Word Processing Typist	310	2.0	90,216	2.0	92,922	
Senior Clerk Stenographer	310	7.3	218,560	7.3	225,117	
Housekeeper	310	85.0	2,676,385	85.0	2,756,677	
Farmer	310	0.2	7,775	0.2	8,008	
Senior Clerk Typist	309	2.0	74,356	2.0	76,587	
Laborer	308	0.9	26,738	0.9	27,540	
Clerk Dispatcher	308	5.0	151,833	5.0	156,388	
Subtotal		525.7	\$18,693,172	525.7	\$19,253,967	
Nonclassified - Faculty						
Professor		324.7	31,605,480	324.7	33,004,976	
Assistant Professor		169.2	10,946,675	180.2	12,299,178	
Associate Professor		105.5	7,414,742	105.5	7,785,112	
Distinguished Scholar in Residence		1.0	105,298	1.0	108,457	
Subtotal		600.4	\$50,072,195	611.4	\$53,197,723	
Nonclassified - Administration						
President		1.0	200,314	1.0	206,323	
Provost & Vice Pres. Academic Affairs	S	1.0	176,510	1.0	181,805	
Vice President		3.0	485,607	3.0	500,175	
Dean	22	8.8	1,360,710	8.8	1,401,531	
Director	22	1.0	167,314	1.0	172,333	
Vice Provost, Information Tech	22	2.0	307,385	2.0	316,607	
Vice Provost, Academic Programs	20	2.0	265,764	2.0	273,737	
Associate Dean	19	4.0	395,663	4.0	407,533	
Dean, Admin & Students	19	1.0	114,000	1.0	117,420	
Director	19	2.8	307,064	2.8	316,276	
Assistant Provost	18	1.0	115,305	1.0	118,764	
Assistant Vice Pres, Student Affairs	18	1.2	122,019	1.2	125,680	
Associate Dean	18	7.7	763,068	7.7	785,960	
Assistant Vice President	18	2.0	216,580	2.0	223,077	
Associate Vice President	18	1.0	130,583	1.0	134,500	

Education and General		FY 2007		FY 2008		
	Grade	FTE	Cost	FTE	Cost	
Controller	18	1.0	125,330	1.0	129,090	
Director	18	10.6	1,232,970	10.6	1,269,959	
General Counsel	18	1.0	97,414	1.0	100,336	
Assistant Controller	17	1.0	114,063	1.0	117,485	
Associate Dean	17	4.0	276,246	4.0	284,533	
Deputy Director	17	1.0	82,178	1.0	84,643	
Director	17	4.0	413,383	4.0	425,784	
Exec Bus Analys	17	3.0	222,718	3.0	229,400	
Sr. Coastal Resource Manager	17	0.2	11,052	0.2	11,384	
Assoc Coastal Resources Manager	16	0.2	11,977	0.2	12,336	
Assistant Controller	16	2.0	176,884	2.0	182,191	
Assistant Dean	16	1.0	88,000	1.0	90,640	
Asst to Vice Pres, Business/Finance	16	0.8	64,566	0.8	66,503	
Assoc Coastal Resources Manager	16	1.2	100,608	1.2	103,626	
Senior Associate Director	16	8.3	699,824	8.3	720,819	
Director	16	5.0	449,299	5.0	462,778	
Education IV	16	2.3	176,784	2.3	182,088	
Interim Asst Dir Coun	16	1.0	68,729	1.0	70,791	
Information Security ARC	15	1.0	63,980	1.0	65,899	
Director	15	10.6	905,133	10.6	932,287	
Executive Director, Alumni Rel/Sec	15	1.0	106,030	1.0	109,211	
Manager	15	12.4	1,000,118	12.4	1,030,122	
Utilities Engineer	15	2.0	154,963	2.0	159,612	
Director Indiv Giving	15	-	-	1.0	103,000	
Assistant Director	14	4.0	223,006	4.0	229,696	
Assistant Dean	14	3.0	188,470	3.0	194,124	
Budget Specialist III Fin.	14	2.0	175,057	2.0	180,309	
Coordinator	14	5.0	353,045	5.0	363,636	
Director	14	2.7	207,279	2.7	213,497	
Education III	14	0.9	69,448	0.9	71,531	
Lead Database Support Technician	14	2.0	123,931	2.0	127,649	
Lead Information Technologist	14	6.0	376,171	6.0	387,456	
Lead Programmer Analyst	14	13.0	724,368	14.0	810,599	
Manager	14	5.0	387,615	5.0	399,243	
Senior Development Officer	14	4.0	290,320	4.0	299,030	
Senior Tech Programmer	14	8.5	591,054	8.5	608,786	
University Major Gift Officer	14	4.0	251,696	4.0	325,068	

Education and General		FY 2007		FY 2008		
	Grade	FTE	Cost	FTE	Cost	
University Psychologist	14	9.3	657,464	9.3	677,188	
Network Technician	14	0.5	28,384	0.5	29,236	
Assistant Director	13	5.8	401,243	5.8	413,280	
Assistant to the President	13	1.0	73,320	1.0	75,520	
Associate Director	13	2.0	151,490	2.0	156,035	
Chief Accountant	13	2.0	130,229	2.0	134,136	
Clinical Counselor	13	1.0	65,466	1.0	67,430	
Computer Engineer	13	1.0	60,474	1.0	62,288	
Coordinator	13	5.0	331,747	5.0	341,699	
Director	13	4.0	308,972	4.0	318,241	
Electrical Materials Engineer	13	1.0	74,670	1.0	76,910	
Manager	13	2.0	122,311	2.0	125,980	
Resident Associate IV	13	4.5	269,197	4.5	277,273	
Spec Substance	13	0.9	49,142	0.9	50,616	
University Architect	13	1.0	68,536	1.0	70,592	
University Pol	13	1.0	75,000	1.0	77,250	
Financial Reporting Analyst	13	-	-	1.0	90,000	
Admissions Advisor	12	5.6	300,450	5.6	309,464	
Assistant Director	12	19.8	1,168,682	19.8	1,203,742	
Assoc Mar Dev E	12	1.0	57,269	1.0	58,987	
Athletic Therapist	12	1.0	67,658	1.0	69,688	
Cash Management Officer	12	1.0	70,737	1.0	72,859	
Coordinator	12	9.4	563,506	9.4	580,411	
Director, Donor Relations	12	1.0	57,000	1.0	58,710	
Technical Programmer	12	3.4	175,432	3.4	180,695	
Internal Auditor	12	1.8	232,226	1.8	239,193	
Manager	12	7.0	428,050	7.0	440,892	
Network Technician	12	2.0	101,411	2.0	104,453	
Personnel Manager	12	1.0	73,427	1.0	75,630	
Senior Information Technologist	12	14.8	730,644	14.8	752,563	
Senior Program Consultant	12	1.0	56,095	1.0	57,778	
Specialist	12	5.0	287,145	5.0	295,759	
Bud Spec II Fin	12	7.0	401,651	7.0	413,701	
Campaign Comm Manager	12	-	-	1.0	53,045	
Assistant Director	11	1.9	104,952	1.9	108,101	
Chemical Hygene Officer	11	2.0	103,618	2.0	106,727	
Coordinator	11	9.5	532,990	9.5	548,980	

Education and General			FY 2007	FY 2008		
	Grade	FTE	Cost	FTE	Cost	
Lab Technician II	11	1.0	55,100	1.0	56,753	
Manager	11	8.0	441,005	8.0	454,235	
Research Associate III	11	2.0	112,252	2.0	115,620	
Technician III	11	4.0	215,060	4.0	221,512	
Univ Photographer	11	1.0	52,877	1.0	54,463	
Admissions Officer	10	3.9	162,957	6.9	312,845	
Advisor (Student Athletics)	10	1.0	48,578	1.0	50,035	
Artist	10	2.0	92,502	2.0	95,277	
Academic Advisor	10	5.0	245,122	5.0	252,476	
Assistant Manager Acct	10	1.0	52,595	1.0	54,173	
Assistant University Purchasing Agent	10	2.0	90,154	2.0	92,859	
Budget Specialist I Fin	10	2.0	84,200	2.0	86,726	
Business Analyst	10	1.0	47,625	1.0	49,054	
Career Advisor	10	3.2	162,086	3.2	166,949	
Compliance Officer	10	1.0	50,720	1.0	52,242	
Coordinator	10	6.9	307,292	6.9	316,511	
Curator	10	2.0	105,850	2.0	109,026	
Editor	10	3.0	144,868	3.0	149,214	
Enrollment Services Officer	10	4.0	182,328	4.0	187,798	
Marine Res Assoc.	10	1.0	42,186	1.0	43,452	
Manager, Peckham Farm	10	2.0	107,086	2.0	110,299	
Information Technologist	10	5.0	223,693	5.0	230,404	
Programmer Analyst	10	2.0	93,845	2.0	96,660	
University Poli LT	10	3.0	151,500	3.0	156,045	
Supervisor	10	0.1	6,749	0.1	6,951	
Senior Clerk Steno	10	1.0	53,000	1.0	54,590	
Teacher Child	10	4.0	189,849	4.0	195,544	
Coordinator	10	-	-	1.8	78,757	
Account (Cash R)	9	2.0	89,334	2.0	92,014	
Assoc Athletic Therapist	9	3.0	134,213	3.0	138,239	
Captain, Res Vessel	9	1.0	61,247	1.0	63,084	
Coordinator	9	0.3	14,739	0.3	15,181	
Media Supervisor (CCE)	9	1.0	47,527	1.0	48,953	
Res Assoc II	9	1.0	36,726	1.0	37,828	
Specialist	9	1.0	42,156	1.0	43,421	
Technician II	9	4.0	175,819	4.0	181,094	
Coordinator	8	1.0	39,551	1.0	40,738	

Education and General		]	FY 2007	FY 2008		
	Grade	FTE	Cost	FTE	Cost	
Devel Fundraising	8	0.6	28,570	0.6	29,427	
Executive Assistant II	8	10.0	442,326	10.0	455,596	
Manager	8	1.0	31,724	1.0	32,676	
Specialist	8	13.0	576,607	13.0	593,905	
Coordinator	7	6.0	244,064	6.0	251,386	
Executive Assistant I	7	18.8	730,376	18.8	752,287	
Personnel Assistant	7	0.4	17,241	0.4	17,758	
Specialist	7	1.8	77,861	1.8	80,197	
Res. Assoc I	7	2.0	73,881	2.0	76,097	
Res. Assistant IV	7	1.0	33,405	1.0	34,407	
Manager Heating PL	7	1.0	48,659	1.0	50,119	
Administrative Assistant III	6	1.0	44,884	1.0	46,231	
Administrative Secretary II	4	1.0	38,490	1.0	39,645	
Executive Housekeeper	4	1.0	44,144	1.0	45,468	
Coach		2.7	139,239	2.7	143,416	
Assistant Coach		11.0	525,836	11.0	541,611	
Head Coach		11.5	997,248	11.5	1,027,165	
Undesignated FTE Reduction		(193.5)	-	(209.2)	-	
Subtotal		288.1	\$32,369,129	281.2	\$33,940,327	
<b>Total Salaries</b>		1,414.2	\$101,134,496	1,418.3	\$106,392,017	
Overtime			1,013,046		1,068,750	
Turnover			(2,059,194)		(4,450,629)	
<b>Total Salaries</b>		1,414.2	\$100,088,348	1,418.3	\$103,010,138	
Benefits						
Retirement			12,002,710		14,861,246	
Medical			16,921,859		19,971,262	
FICA			8,103,465		8,706,688	
Retiree Health			3,072,600		3,731,200	
Other			1,195,679		2,210,224	
Holiday Pay			122,675		118,133	
Payroll Accrual			582,839		646,097	
<b>Total Salaries and Benefits</b>		1,414.2	\$142,090,175	1,418.3	\$153,254,988	

Education and General			FY 2007	FY 2008			
	Grade	FTE	Cost	FTE	Cost		
Cost Per FTE Position			100,477		108,055		
Temporary and Seasonal			24,386,542		30,353,570		
Statewide Benefit Assessment			4,030,683		4,461,432		
Payroll Costs		1,414.2	\$170,507,400	1,418.3	\$188,069,990		
Purchased Services							
Medical Services			5,000		5,085		
Design and Engineering Services			1,377,058		1,460,905		
Training and Educational Services			1,368,535		1,391,884		
Buildings and Grounds Maintenance			807,270		1,042,909		
Legal Services			304,876		310,078		
Management and Consultant Services			212,072		215,690		
Total			\$4,074,811		\$4,426,551		
<b>Total Personnel</b>		1,414.2	\$174,582,211	1,418.3	\$192,496,541		
Distribution by Source of Funds							
General Revenue		452.6	54,807,451	348.9	51,645,786		
Other Funds		961.6	119,774,760	1,069.4	140,850,755		
<b>Total: All Funds</b>		1,414.2	\$174,582,211	1,418.3	\$192,496,541		

#### Housing and Residential Life

Housing and Residential Life	sing and Residential Life FY 2007		Y 2007	07 FY 20	
	<b>Grade</b>	FTE	Cost	FTE	Cost
Classified					
Senior Building Construction Inspector	322	1.0	50,454	1.0	51,968
Maintenance Superintendent	322	1.0	50,515	1.0	52,030
Locksmith II	320	1.0	46,243	1.0	47,630
Locksmith I	320	2.0	73,870	2.0	76,086
Building Superintendent	318	3.0	127,420	3.0	131,241
Fire/Burglar Alarm Tech	318	-	-	1.0	35,323
Painter Supervisor	318	1.0	43,065	1.0	44,357
Heating Plant Operator	317	2.0	82,179	2.0	84,644
Prop Cntrl & Supply Officer	317	2.0	85,450	2.0	88,013
Chief Clerk	316	1.0	40,449	1.0	41,662
Supr CPP	316	1.0	43,858	1.0	45,174
Res Hall Sec Off	316	1.0	39,163	1.0	40,338
Electrician	316	2.0	72,733	2.0	78,005
Plumber	316	2.0	36,572	2.0	37,669
Camp Police Patrolperson	315	6.0	249,678	6.0	253,104
Licensed Steamfitter	315	2.0	79,410	2.0	81,793
Carpenter	314	2.0	74,289	2.0	76,518
Fiscal Clerk	314	3.0	108,111	3.0	111,353
Glazier	314	1.0	37,696	1.0	38,827
Mason	314	1.0	37,150	1.0	38,265
Painter	314	3.0	118,737	3.0	123,451
Senior Maintenance Techn	314	3.0	78,265	2.9	80,612
Principal Clerk Stenographer	313	1.0	37,812	1.0	38,946
Principal Clerk Typist	312	1.0	36,707	1.0	37,805
Senior Janitor	312	11.0	312,368	11.0	351,185
Senior Laundry Worker	312	1.0	37,711	1.0	38,842
Principal Clerk	312	1.0	31,426	1.0	32,369
Senior Word Processing Typist	312	-	-	1.0	30,805
Housekeeper	310	49.0	1,366,410	46.0	1,437,019
Word Processing Typist	310	1.0	32,206	1.0	33,172
Semi Skilled Laborer	310	1.0	35,474	1.0	36,538
Subtotal		107.0	\$3,465,421	105.9	\$3,694,744
Nonclassified					
Director, Office of Residential Life	17	1.0	83,621	1.0	86,130
Assnt Director	13	1.5	105,802	1.5	108,976

#### Housing and Residential Life

Housing and Residential Life		FY 2007		FY 2008	
	<b>Grade</b>	FTE	Cost	FTE	Cost
Ast VPGBLT	13	1.0	65,534	1.0	67,500
Mgr, Orl/Fin	12	1.0	58,970	1.0	60,739
Assistant Director	12	4.0	243,127	4.0	250,422
Coordinator	10	1.0	43,540	1.0	44,846
Assnt Director	10	1.0	70,109	1.0	72,212
Hall Director II	7	1.0	35,190	1.0	36,246
Tech Asst, ORL/ Student Coord	5	1.0	39,983	1.0	41,182
Hall Director	5	11.2	334,099	11.2	344,122
Subtotal		23.7	\$1,079,975	23.7	\$1,112,375
Overtime			705,923		723,506
Turnover			(470,134)		(644,224)
<b>Total Salaries</b>		130.7	\$4,781,185	129.6	\$4,886,401
Benefits					
Retirement			770,998		1,116,441
Medical			1,114,650		1,602,822
FICA			543,333		569,678
Retiree Health			140,721		174,741
Other			51,571		70,510
Holiday Pay			91,665		85,859
Payroll Accrual			27,534		30,815
<b>Total Salaries and Benefits</b>		130.7	\$7,521,657	129.6	\$8,537,267
Cost Per FTE Position			57,567		65,879
Temporary and Seasonal			2,280,956		2,196,063
Statewide Benefit Assessment			163,593		178,632
Payroll Costs		130.7	\$9,966,206	129.6	\$10,911,962
Purchased Services					
Design and Engineering Services			40,000		40,000
Training and Educational Services			219,001		156,300

Housing and Residential Life		FY 2007		FY 2008	
	<b>Grade</b>	FTE	Cost	FTE	Cost
Buildings and Grounds Maintenance			627,970		753,843
Legal Services			6,770		6,770
Management and Consultant Services			5,348		5,348
Total			\$899,089		\$962,261
<b>Total Personnel</b>		130.7	\$10,865,295	129.6	\$11,874,223
Distribution by Source of Funds					
Other Funds		130.7	10,865,295	129.6	11,874,223
<b>Total: All Funds</b>		130.7	\$10,865,295	129.6	\$11,874,223

#### **Dining Services**

Dining Services		FY 2007		FY 2008		
	<b>Grade</b>	FTE	Cost	FTE	Cost	
Classified						
Food Service Administrator	322	4.0	181,814	4.0	200,496	
Bakery Supervisor	318	1.0	41,679	1.0	43,242	
Building Maintenance Supervisor	318	1.0	42,239	1.0	43,816	
Principal Cook	318	6.8	282,192	6.8	307,742	
Senior Baker	315	2.0	76,780	2.0	79,657	
Senior Cook	315	2.0	51,572	2.0	63,432	
Storekeeper	315	2.0	79,088	2.0	80,133	
Teller	315	1.0	40,882	1.0	42,390	
Fiscal Clerk	314	4.0	107,677	4.0	111,702	
Senior Food Service Aide	313	5.8	125,868	5.8	189,325	
Cook	312	15.5	458,164	14.5	486,379	
Motor Equipment Operator	311	1.0	32,213	1.0	33,422	
Senior Stores Clerk	311	2.0	62,691	2.0	73,295	
Maintenance Technician	310	2.0	61,444	2.0	62,194	
Housekeeper	310	11.8	378,159	11.8	392,234	
Cook's Helper	309	65.2	1,716,054	65.2	1,976,785	
Laborer	308	1.0	14,720	1.0	30,544	
Data Entry Operator		0.8	21,810	0.8	22,629	
Warehouse Supervisor		0.8	21,811	0.8	45,258	
Subtotal		129.7	\$3,796,857	128.7	\$4,284,675	
Nonclassified						
Administrator, Food Services	17	1.0	103,504	1.0	108,155	
Assoc. Administrator, Food Services	14	1.0	71,024	1.0	73,154	
Assnt Administrator, Proc, Prod	13	1.0	69,547	1.0	71,633	
Manager, Restaurant & Concession	12	1.0	52,390	1.0	53,962	
Spec., Health Educator	12	0.2	12,938	0.2	13,326	
Mgr. Retail & Convenience Store	12	1.0	25,162	1.0	51,834	
Mgr. Dining	10	4.0	173,640	4.0	202,025	
Coordinator/Food/Prod/Cater Syst	10	2.0	104,555	2.0	104,965	
Coordinator	8	1.8	45,583	1.8	46,950	
Coordinator	7	2.0	72,159	2.0	74,324	
Subtotal		15.0	\$730,502	15.0	\$800,328	
Overtime			275,278		282,463	
Turnover			(292,343)		(326,003)	

Dining Services		F	Y 2007	FY 2008		
	<u>Grade</u>	FTE	Cost	FTE	Cost	
<b>Total Salaries</b>		144.7	\$4,510,294	143.7	\$5,041,463	
Benefits						
Retirement			857,997		1,331,105	
Medical			1,412,175		1,883,331	
FICA			373,998		412,682	
Retiree Health			139,112		181,539	
Other			32,846		52,209	
Holiday Pay			71,018		42,984	
Payroll Accrual			33,060		34,366	
<b>Total Salaries and Benefits</b>		144.7	\$7,430,500	143.7	\$8,979,679	
Cost Per FTE Position			51,337		62,489	
Temporary and Seasonal			1,230,482		1,114,592	
Statewide Benefit Assessment			168,156		193,017	
Payroll Costs		144.7	\$8,829,138	143.7	\$10,287,288	
Purchased Services						
Training and Educational Services			10		-	
Buildings and Grounds Maintenance			208,034		221,709	
Total			\$208,044		\$221,709	
<b>Total Personnel</b>		144.7	\$9,037,182	143.7	\$10,508,997	
<b>Distribution by Source of Funds</b> Other Funds		144.7	9,037,182	143.7	10,508,997	
Total: All Funds		144.7	\$9,037,182	143.7	\$10,508,997	

#### **Health Services**

Health Services		FY 2007		FY 2008		
	<b>Grade</b>	FTE	Cost	FTE	Cost	
Classified						
Principal Clinical Lab Scientist	332	0.8	53,616	0.8	55,212	
Clinical Psychiatric Nurse	329	0.8	59,576	0.7	59,275	
Clinical Laboratory Scientist	327	0.5	37,416	1.3	40,220	
Registered Nurse	320	11.6	459,590	11.8	457,163	
Medical Records Technician	318	1.0	41,826	1.0	44,107	
Medical Records Coordinator/Abstr	318	0.8	29,780	0.8	32,026	
Licensed Practical Nurse	317	2.3	122,593	2.3	126,243	
Health Benefits Aid	315	1.0	40,073	1.0	41,249	
Fiscal Clerk	314	2.0	77,025	2.0	79,272	
Sr. Reconciliations Clerk	314	1.0	30,914	1.0	32,369	
Principal Clerk Stenographer	313	3.0	73,842	3.0	75,991	
Senior Word Processing Typist	312	2.8	98,385	2.8	101,296	
Senior Janitor	312	1.0	33,005	1.0	33,987	
Medcial Records Clerk	311	5.5	175,622	5.3	181,042	
Housekeeper	310	0.4	11,893	0.4	12,229	
Subtotal		34.5	\$1,345,156	35.2	\$1,371,681	
Nonclassified						
Director, Health Services	17	1.0	86,379	1.0	89,400	
Assoc. Dir, Health Services	16	1.0	77,114	1.0	80,578	
Supvr., Nursing Facilities	16	0.8	60,803	0.8	62,627	
Nurse Practitioner	14	2.3	196,709	2.3	202,609	
Coordinator, Health Services/Pharmacy Ed	14	0.8	57,298	0.8	59,017	
Coordinator	13	-	57,740	0.8	59,759	
Specialist, Nutrition	11	0.5	30,805	0.5	31,729	
Pharmacist	10	0.8	51,308	0.8	52,847	
Information Technologist	10	0.5	46,098	1.0	41,651	
Technologist, Imaging	9	0.8	31,444	0.8	32,387	
Director		1.0	151,088	1.0	155,621	
Physician		3.0	247,841	2.5	240,096	
Subtotal		12.5	\$1,094,627	13.3	\$1,108,321	
Overtime			355,000		360,000	
Turnover			(348,457)		(352,660)	
<b>Total Salaries</b>		47.0	\$2,446,326	48.5	\$2,487,342	

Health Services		FY 2007		FY 2008		
	<u>Grade</u>	FTE	Cost	FTE	Cost	
Benefits						
Retirement			385,982		502,935	
Medical			505,208		740,502	
FICA			219,497		223,077	
Retiree Health			74,554		88,662	
Other			15,394		24,825	
Holiday Pay			7,742		4,525	
Payroll Accrual			14,394		15,222	
<b>Total Salaries and Benefits</b>		47.0	\$3,669,097	48.5	\$4,087,090	
Cost Per FTE Position			78,066		84,270	
Temporary and Seasonal			421,774		226,049	
Statewide Benefit Assessment			92,853		96,818	
Payroll Costs		47.0	\$4,183,724	48.5	\$4,409,957	
Purchased Services						
Medical Services			120,000		127,000	
Design and Engineering Services			12,000		12,000	
Training and Educational Services			2,000		2,500	
Buildings and Grounds Maintenance			14,000		10,000	
Management and Consultant Services			5,000		5,000	
Total			\$153,000		\$156,500	
<b>Total Personnel</b>		47.0	\$4,336,724	48.5	\$4,566,457	
Distribution by Source of Funds						
Other Funds		47.0	4,336,724	48.5	4,566,457	
<b>Total: All Funds</b>		47.0	\$4,336,724	48.5	\$4,566,457	

#### **Book Store**

Book Store		FY 2007		FY 2008		
	Grade	FTE	Cost	FTE	Cost	
Classified						
Asst Bus Mgmt Officer	319	1.0	45,257	1.0	48,954	
PCSO	315	1.0	38,370	1.0	40,650	
Fiscal Clerk	314	3.0	104,147	3.0	106,053	
Data Entry Operator	310	1.0	34,333	1.0	35,620	
Copy Machine Operator	310	1.0	29,855	1.0	30,975	
Stores Clerk	309	1.0	29,336	1.0	30,436	
Bookstore Clerk	309	7.3	178,378	7.3	165,243	
Subtotal		15.3	\$459,676	15.3	\$457,931	
Nonclassified						
Administrator, Bookstore	15	1.0	80,000	1.0	83,000	
Asst. Administrator, Bookstore	13	1.0	60,521	1.0	62,790	
Manager, Bookstore	7	2.0	73,191	2.0	75,936	
Subtotal		4.0	\$213,712	4.0	\$221,726	
Overtime			115,987		141,077	
<b>Total Salaries</b>		19.3	\$789,375	19.3	\$820,734	
Benefits						
Retirement			114,895		154,311	
Medical			179,915		252,072	
FICA			82,216		85,000	
Retiree Health			20,848		22,881	
Other			4,242		6,797	
Holiday Pay			6,800		6,525	
Payroll Accrual			4,396		4,636	
<b>Total Salaries and Benefits</b>		19.3	\$1,202,687	19.3	\$1,352,956	
Cost Per FTE Position			62,315		70,101	

Book Store	FY 2007		Z <b>2007</b>	FY 2008	
	Grade	FTE	Cost	FTE	Cost
Temporary and Seasonal			323,549		288,035
Statewide Benefit Assessment			25,589		26,507
Payroll Costs		19.3	\$1,551,825	19.3	\$1,667,498
Purchased Services					
Design and Engineering Services			40,000		40,000
Total			\$40,000		\$40,000
<b>Total Personnel</b>		19.3	\$1,591,825	19.3	\$1,707,498
Distribution by Source of Funds					
Other Funds		19.3	1,591,825	19.3	1,707,498
<b>Total: All Funds</b>		19.3	\$1,591,825	19.3	\$1,707,498

#### Memorial Union

Memorial Union		FY 2007		FY 2008		
	<u>Grade</u>	FTE	Cost	FTE	Cost	
Classified						
Asst. Business Management Officer	319	1.0	45,248	1.0	46,591	
Building Superintendent	318	2.0	94,966	2.0	97,815	
Information Aide	315	2.0	40,082	2.0	41,284	
Data Control Clerk	315	1.0	38,390	1.0	39,542	
Fiscal Clerk	314	3.0	99,767	3.0	102,760	
Senior Maintenance Technician	314	3.0	106,529	3.0	109,726	
Compositor	312	1.0	28,997	1.0	29,861	
Senior Janitor	312	1.0	39,238	1.0	40,415	
Asst. Administrative Officer	312	1.0	46,689	1.0	48,090	
Senior Word Processing Typist	312	1.6	60,022	1.6	60,834	
Housekeeper	310	8.8	290,285	8.8	299,139	
Clerk	307	1.8	32,861	1.8	33,037	
Subtotal		27.2	\$923,074	27.2	\$949,094	
Nonclassified						
Director Memorial Union & Student	16	1.0	84,461	1.0	87,414	
Assistant Director	13	3.0	170,497	3.0	188,545	
Assistant Director	12	1.0	66,921	1.0	68,929	
Coordinator	11	3.0	140,763	3.0	144,987	
Coordinator	8	1.0	41,439	1.0	42,682	
Manager, Memorial Union/Night	8	1.0	44,007	1.0	45,327	
Subtotal		10.0	\$548,088	10.0	\$577,884	
Overtime			73,335		72,735	
<b>Total Salaries</b>		37.2	\$1,544,497	37.2	\$1,599,713	
Benefits						
Retirement			241,421		330,473	
Medical			344,994		461,470	
FICA			119,469		123,545	
Retiree Health			45,673		55,372	
Other			13,460		19,347	
Holiday Pay			5,100		4,300	
Payroll Accrual			8,852		9,582	

Memorial Union	FY 2007		Y 2007	FY 2008	
	<u>Grade</u>	FTE	Cost	FTE	Cost
<b>Total Salaries and Benefits</b>		37.2	\$2,323,466	37.2	\$2,603,802
Cost Per FTE Position			62,459		69,995
Temporary and Seasonal			192,204		86,010
Statewide Benefit Assessment			55,904		59,553
Payroll Costs		37.2	\$2,571,574	37.2	\$2,749,365
Purchased Services					
Buildings and Grounds Maintenance			33,036		34,303
Total			\$33,036		\$34,303
<b>Total Personnel</b>		37.2	\$2,604,610	37.2	\$2,783,668
Distribution by Source of Funds					
Other Funds		37.2	2,604,610	37.2	2,783,668
<b>Total: All Funds</b>		37.2	\$2,604,610	37.2	\$2,783,668

#### W Alton Iones

W. Alton Jones		FY 2007		FY 2008		
	<b>Grade</b>	FTE	Cost	FTE	Cost	
Classified						
Registered Nurse	320	1.0	65,065	1.0	67,017	
Principal Janitor	315	1.0	38,390	1.0	39,542	
Senior Cook	315	1.0	41,858	1.0	43,114	
Fiscal Clerk	314	3.0	104,543	3.0	107,679	
Carpenter	314	0.8	34,417	0.8	21,270	
Senior Maintenance Technician	314	1.0	37,696	1.0	38,827	
Cook	312	3.6	94,139	3.6	98,640	
Semi Skilled Laborer	310	1.7	35,967	1.7	37,046	
Housekeeper	310	3.2	74,439	3.2	83,368	
Cook's Helper	309	4.6	103,473	4.1	120,714	
Subtotal		20.9	\$629,987	20.4	\$657,217	
Nonclassified						
Manager	12	2.0	119,948	2.0	123,546	
Supervisor, Env Educ Ctr	9	1.0	48,390	1.0	49,842	
Coordinator, Conf (Wpcc)	8	4.7	155,820	4.7	160,495	
Manager /Nights & Weekends	8	1.0	42,159	1.0	43,424	
Subtotal		8.7	\$366,317	8.7	\$377,307	
Overtime			224,788		253,260	
Turnover			-		(88,659)	
<b>Total Salaries</b>		29.6	\$1,221,092	29.1	\$1,199,125	
Benefits						
Retirement			167,513		225,727	
Medical			228,099		352,752	
FICA			129,192		133,497	
Retiree Health			30,848		37,591	
Other			7,117		11,678	
Holiday Pay			18,387		16,441	
Payroll Accrual			6,888		7,263	
<b>Total Salaries and Benefits</b>		29.6	\$1,809,136	29.1	\$1,984,074	

W. Alton Jones		F	Y 2007	FY 2008		
	Grade	FTE	Cost	FTE	Cost	
Cost Per FTE Position			61,119		68,181	
Temporary and Seasonal			224,569		204,366	
Statewide Benefit Assessment			42,925		45,545	
Payroll Costs		29.6	\$2,076,630	29.1	\$2,233,985	
Purchased Services						
Design and Engineering Services			2,500		2,000	
Training and Educational Services			11,000		11,000	
Buildings and Grounds Maintenance			36,300		36,791	
Other Contract Services			267,500		257,000	
Total			\$317,300		\$306,791	
<b>Total Personnel</b>		29.6	\$2,393,930	29.1	\$2,540,776	
Distribution by Source of Funds						
Other Funds		29.6	2,393,930	29.1	2,540,776	
<b>Total: All Funds</b>		29.6	\$2,393,930	29.1	\$2,540,776	

Ryan Center and Boss Arena		FY	¥ 2007	FY 2008		
·	<b>Grade</b>	FTE	Cost	FTE	Cost	
Classified						
Housekeeper	310	2.0	59,862	2.0	61,612	
Subtotal		2.0	\$59,862	2.0	\$61,612	
Nonclassified						
Technician (Ice Rink)	6	2.0	64,042	2.0	66,923	
Subtotal		2.0	\$64,042	2.0	\$66,923	
Overtime			24,103		24,349	
<b>Total Salaries</b>		4.0	\$148,007	4.0	\$152,884	
Benefits						
Retirement			18,214		24,005	
Medical			49,723		67,035	
FICA			15,489		15,877	
Retiree Health			3,840		4,670	
Other			1,146		1,484	
Holiday Pay			2,627		1,930	
Payroll Accrual			1,085		1,142	
<b>Total Salaries and Benefits</b>		4.0	\$240,131	4.0	\$269,027	
Cost Per FTE Position			60,486		67,936	
Temporary and Seasonal			63,246		52,578	
Statewide Benefit Assessment			6,916		8,095	
Payroll Costs		4.0	\$310,293	4.0	\$329,700	
Purchased Services						
Design and Engineering Services			961,935		999,095	
Training and Education Services			-		5,000	
Buildings and Grounds Maintenance			165,220		171,183	
Management and Consultant Services			217,936		201,506	
Total			\$1,345,091		\$1,376,784	

Ryan Center and Boss Arena		FY 2007		FY 2008	
	<u>Grade</u>	FTE	Cost	FTE	Cost
<b>Total Personnel</b>		4.0	\$1,655,384	4.0	\$1,706,484
<b>Distribution by Source of Funds</b> Other Funds		4.0	1,655,384	4.0	1,706,484
Total: All Funds		4.0	\$1,655,384	4.0	\$1,706,484

#### **Parking Services**

Parking Services		FY 2007		FY 2008		
	<b>Grade</b>	FTE	Cost	FTE	Cost	
Classified						
Campus Patrol Person Supervisor	317	1.0	41,504	1.0	42,714	
Campus Patrol Person	315	4.0	155,559	4.0	156,114	
Senior Word Processing Typist	312	0.7	3,961	1.7	34,884	
Senior Clerk Typist	309	2.0	60,102	1.0	36,259	
Subtotal		7.7	\$261,126	7.7	\$269,971	
Nonclassified						
Interim Director	14	1.0	34,433	1.0	34,712	
Information tech	10	0.0	9,000	0.0	9,270	
Coordinator	7	1.0	47,489	1.0	48,394	
Subtotal		2.0	\$90,922	2.0	\$92,376	
<b>Total Salaries</b>		2.0	\$352,048	2.0	\$362,347	
Overtime			43,190		24,670	
Turnover			-		(20,599)	
<b>Total Salaries</b>		9.7	\$395,238	9.7	\$366,418	
Benefits						
Retirement			68,131		97,365	
Medical			83,556		118,296	
FICA			26,933		28,447	
Retiree Health			10,889		13,167	
Other			2,218		3,623	
Holiday			4,025		3,308	
Payroll Accrual			2,163		2,375	
<b>Total Salaries and Benefits</b>		9.7	\$593,153	9.7	\$632,999	
Cost Per FTE Position			61,150		65,258	
Statewide Benefit Assessment			13,378		14,502	
Payroll Costs		9.7	\$606,531	9.7	\$647,501	

Parking Services	J		FY 2007		Z <b>2008</b>
-	<u>Grade</u>	FTE	Cost	FTE	Cost
Purchased Services					
Design and Engineering Services			-		75,576
Buildings and Grounds Maintenance			185,900		149,463
Total			\$185,900		\$225,039
<b>Total Personnel</b>		9.7	\$792,431	9.7	\$872,540
Distribution by Source of Funds					
Other Funds		9.7	792,431	9.7	872,540
Total: All Funds		9.7	\$792,431	9.7	\$872,540

Sponsored Contract Research		FY	2007	FY 2008		
-	Grade	FTE	Cost	FTE	Cost	
Classified						
Fiscal Clerk	326	6.4	231,894	6.4	241,317	
Business Management Officer	326	1.0	59,755	1.0	61,709	
Fiscal Management Officer	326	1.0	38,482	1.0	44,516	
Community Nutrition Assist	325	3.0	69,849	3.0	72,485	
Screening Officer	323	1.0	51,894	1.0	53,852	
Supervising Pre Audit Clerk	321	1.0	45,696	1.0	47,420	
Assistant Administrative Officer	321	1.0	46,368	1.0	44,647	
Accountant	320	7.0	320,375	7.0	332,485	
Technical Staff Assistant	320	1.0	34,787	1.0	35,048	
Systems Support Technician	318	1.0	33,585	1.0	34,852	
Higher Ed Finance Office Preaudit	317	9.0	342,156	8.0	315,006	
Higher Ed Payroll Office Preaudit	317	4.0	158,823	4.0	164,831	
Property Control & Supply Officer	317	3.0	121,508	3.0	126,856	
Chief Clerk	316	1.0	42,069	1.0	43,656	
Scientific Research Grant Asst	316	11.2	409,949	12.6	486,409	
Principal Clerk Stenographer	313	2.0	75,702	1.0	39,692	
Principal Clerk Typist	312	2.0	64,858	2.0	67,305	
Senior Word Processing Typist	312	13.1	447,543	13.1	462,028	
Word Processing Typist	310	0.6	19,570	0.6	20,308	
Subtotal		69.3	2,614,863	68.7	2,694,422	
Nonclassified - Faculty						
Professor		3.9	392,065	3.9	404,129	
Assistant Professor		19.7	1,426,545	20.2	1,489,712	
Associate Professor		2.6	192,428	2.6	220,974	
Associate Professor Research		2.0	126,542	2.0	151,192	
Subtotal		28.2	\$2,137,580	28.7	\$2,266,007	
Nonclassified - Administration						
Vice Provost, Grad Student, Research	22	1.0	124,200	1.0	123,600	
Master	20	1.0	90,318	1.0	94,826	
Third Assistant Engineer	19	1.0	47,664	1.0	49,094	
Chief Engineer, RV Endeavor	19	1.0	83,955	1.0	87,727	
Senior Marine Research Scientist	18	2.4	255,114	2.0	232,713	
Principal Marine Res Eng	17	1.0	90,228	1.0	94,282	
Associate Controller	17	1.0	119,749	1.0	124,532	
Assoc Coastal Resources Manager	16	2.6	198,179	3.0	245,132	

Sponsored Contract Research		FY 2007		FY 2008		
•	Grade	FTE	Cost	FTE	Cost	
Associate Marine Scientist	16	0.6	47,294	0.6	51,678	
Associate Marine Research Scientist	16	2.5	212,621	4.6	407,395	
Educ IV	16	2.0	139,782	2.0	143,978	
Director	16	2.8	280,346	3.0	228,890	
Assistant Marine Research Scientist	16	2.0	131,690	0.0	-	
Assistant Director	15	0.6	53,008	1.0	90,995	
Director	15	2.0	136,930	2.0	142,563	
Marine Superintendant	15	1.0	80,730	1.0	83,955	
Assnt Director	14	1.0	89,531	1.0	93,999	
Port Engineer	14	1.0	69,919	1.0	72,017	
Coordinator	14	1.0	69,390	1.0	71,471	
Associate Director	14	0.6	42,449	0.0	-	
Director	14	2.0	171,042	2.0	177,029	
Associate Marine Research Scientist	14	0.6	44,929	-	-	
Asst Marine Res. Scientist	14	5.3	334,674	6.6	447,688	
Manager	14	2.0	157,747	2.0	162,479	
Marine Res Assoc IV	14	11.1	722,962	10.8	742,058	
Senior Information Technologist	14	1.0	51,001	-	-	
Lead Information Technologist	14	-	-	1.0	57,784	
Assistant Director	13	0.6	48,684	-	-	
Chief Accountant	13	2.0	124,103	2.0	129,461	
Marine Research Specialist V	13	4.9	354,298	4.9	357,925	
Res Associate IV	13	14.6	927,986	14.8	976,494	
Res Assoc/Data Analyst IV	13	1.0	75,542	1.0	77,807	
Assistant Director	12	1.8	127,389	1.8	128,640	
Assistant Executive Secretary	12	1.0	58,032	1.0	60,929	
Manager	12	1.0	56,168	1.0	59,804	
Marine Research Associate III	12	3.8	233,122	3.8	226,957	
Senior Information Technologist	12	0.8	43,973	0.8	45,293	
Senior Programmer Analyst	12	1.0	46,516	1.0	59,890	
Specialist	12	4.0	230,120	4.0	237,024	
Coordinator	12	1.0	61,785	1.0	63,639	
Technical Programmer	12	1.0	53,219	1.0	54,816	
Criminalist III	12	1.0	52,390	1.0	53,962	
Marine Specialist IV	11	2.0	110,936	2.0	112,549	
Assistant Director	11	1.0	59,898	1.0	61,694	
Res Assoc/Data Analyst II	11	1.0	50,295	1.0	51,804	
Coordinator	11	1.0	50,295	1.0	51,804	

Sponsored Contract Research		FY 2007		FY 2008		
	Grade	FTE	Cost	FTE	Cost	
Technician III	11	0.6	25,990	0.6	26,770	
Specialist	11	1.0	43,308	1.0	44,607	
Manager	11	1.0	54,585	1.0	56,223	
Res Associate III	11	19.1	972,841	18.7	1,032,755	
Criminalist II	11	3.0	158,885	3.0	163,652	
Asstn Mgr, GSO Accounting	10	1.0	45,717	1.0	49,331	
Assistant University Purchasing Agent	10	1.0	50,638	2.0	97,003	
Coordinator	10	3.6	181,972	3.6	190,810	
Marine Res Assocaite II	10	5.3	243,662	5.3	251,231	
Supervisor	10	2.0	98,304	2.0	101,254	
Teacher Child Development	10	5.0	231,759	5.0	238,712	
Specialist II	10	1.6	77,375	1.6	79,696	
Criminalist I	10	1.0	43,540	1.0	44,846	
Accountant	9	2.0	85,743	2.0	89,904	
Coordinator	9	1.0	45,473	1.0	46,837	
Fiscal Coordinator	9	1.0	43,308	1.0	44,607	
Marine Research Specialist III	9	4.8	210,970	3.8	178,949	
Research Associate II	9	7.0	310,134	8.0	319,440	
Specialist II	9	1.0	46,085	1.0	47,468	
Assistant Marine Dev Eng	9	1.0	47,479	1.0	48,903	
Executive Assistant II	8	1.0	44,177	1.0	46,600	
Marine Research Associate I	8	1.0	40,151	1.0	41,356	
Master	8	-	-	1.0	41,266	
Specialist	8	2.0	80,717	1.0	36,251	
Third Assistant Engineer	8	1.0	29,563	1.0	30,541	
Coordinator	8	1.0	38,865	1.0	40,031	
Marine Research Specialist II	7	4.4	169,983	5.4	215,787	
Research Assistant IV	7	7.0	244,701	7.0	252,044	
Research Associate I	7	9.4	351,383	9.4	363,179	
Steward Cook	7	1.0	34,426	2.0	66,374	
Technician I	7	2.0	68,375	2.0	70,148	
Coordinator	7	1.0	34,934	1.0	35,982	
Bosun/Rv Endeavor	6	1.0	35,001	1.0	36,051	
A/B Seaman, RV Endeavor	5	1.0	30,845	2.0	61,644	
Res Assnt III	5	3.0	86,736	3.0	90,231	
Bosun/Rv Endeavor	5	-	-	1.0	30,731	
Marine Research Assistant II	3	1.0	32,663	1.0	33,642	
Research Assistant II	3	3.0	86,465	3.0	89,059	

	FY 2007		FY 2008		
Grade				Cost	
1	3.0	74,783	3.0	77,026	
	200.4	11,111,739	205.1	11,647,318	
		2,048,509		1,909,813	
	297.9	17,912,691	302.5	18,517,560	
		1,649,442		1,951,316	
				3,448,901	
				1,721,182	
		,		603,437	
		425,444		477,882	
		13,905		12,788	
		80,000		81,200	
	297.9	\$25,059,604	302.5	\$26,814,266	
		84,121		88,642	
		10 771 952		9,836,702	
		, ,		606,933	
		,			
	297.9	\$36,468,828	302.5	\$37,257,901	
		1,474		1,378	
		250,783		236,177	
		338,601		318,715	
		\$590,858		\$556,270	
	297.9	\$37,059,686	302.5	\$37,814,171	
	297.9	37.059.686	302.5	37,814,171	
	304.1		299.5	- , ,- , - , - , - , - , - , - , - ,	
	602.0	\$37,059,686	602.0	\$37,814,171	
	<u>Grade</u> 1	Grade       FTE         3.0       200.4         297.9       297.9         297.9       297.9         297.9       297.9         297.9       304.1	1       3.0       74,783         200.4       11,111,739         2,048,509       297.9       17,912,691         2,048,509       297.9       1,649,442         2,821,831       1,667,116         489,175       425,444         13,905       80,000         297.9       \$25,059,604         84,121       10,771,952         637,272       297.9       \$36,468,828         297.9       \$36,468,828         1,474       250,783         338,601       \$590,858         297.9       \$37,059,686         304.1       -	$\begin{array}{c c c c c c c c c c c c c c c c c c c $	

#### Third Party Funded Operations

Third Party Funded Operations		FY 2007		FY 2008		
	Grade	FTE	Cost	FTE	Cost	
Classified						
Technical Support Specialist I	328	1.0	63,055	1.0	64,947	
Scientific Research Grant Asst	316	2.0	65,254	2.0	67,212	
Supervising Offset Pressperson	316	2.0	82,020	2.0	84,481	
Information Aide	315	1.0	40,058	1.0	41,260	
Fiscal Clerk	314	2.6	94,029	2.6	96,850	
Compositor	312	1.0	30,423	1.0	31,336	
Offset Pressperson	312	2.0	62,198	2.0	64,064	
Senior Word Processing Typist	312	5.7	191,371	5.7	197,112	
Central Mail Room Clerk	311	1.0	36,816	1.0	37,920	
Farmer	310	0.5	14,986	0.5	15,436	
Senior Clerk Stenographer	310	1.0	35,826	1.0	36,900	
Copying Machine Operator	310	1.0	28,985	1.0	29,854	
Subtotal		20.8	\$745,021	20.8	\$767,372	
<b>Nonclassified - Faculty</b>						
Professor		11.0	1,116,043	11.0	1,149,524	
Associate Professor		3.0	191,590	3.0	197,338	
Assistant Professor		4.0	328,775	4.0	338,638	
Subtotal		18.0	\$1,636,408	18.0	\$1,685,500	
Nonclassified - Administration						
Dean	22	1.0	168,844	1.0	173,909	
Director	18	1.0	120,272	1.0	123,880	
Senior Coastal Resource Manager	17	1.0	90,427	1.0	93,140	
Associate Coastal Resources Manager	16	1.0	80,819	1.0	83,244	
Director	16	1.0	72,408	1.0	74,580	
Educ IV	16	2.0	149,803	2.0	154,297	
Director	15	1.0	84,664	1.0	87,204	
Manager	15	2.0	148,962	2.0	153,431	
Executive Director	15	1.0	105,828	1.0	109,003	
University Psychologist	14	1.0	63,798	1.0	65,712	
University Major Gifts Officer	14	1.0	75,811	1.0	78,085	
Senior Tech Programmer	14	2.0	120,509	2.0	124,124	
Network Technician IV	14	2.0	109,230	2.0	112,507	
Educ. III	14	1.0	77,408	1.0	79,730	
Director	14	1.0	88,363	1.0	91,014	

Third Party Funded Operations		FY 2007 FY 2008			Y 2008
	Grade	FTE	Cost	FTE	Cost
Ships Technician IV	13	4.0	243,054	4.0	250,346
Res Assoc IV	13	4.6	298,822	4.6	307,787
Marine Resource Assoc IV	13	1.0	61,402	1.0	63,244
Director	13	2.0	115,400	2.0	118,862
Assistant Director	13	1.0	60,521	1.0	62,337
Senior Program Analyst	12	1.0	60,393	1.0	62,205
Senior Information Tech	12	1.0	47,035	1.0	48,446
Network Tech III	12	5.0	252,787	5.0	260,371
Assistant Director	11	1.0	53,669	1.0	55,279
Coordinator	11	1.0	53,466	1.0	55,070
Tech III	11	1.0	49,553	1.0	51,040
Specialist	11	1.0	48,605	1.0	50,063
Res Associate III	11	1.0	55,355	1.0	57,016
Program Analyst	10	1.0	49,920	1.0	51,418
Information Tech	10	1.0	40,438	1.0	41,651
Coordinator	10	3.0	137,640	3.0	141,769
Artist	10	1.0	48,784	1.0	50,248
Academic Advisor	10	4.0	184,304	4.0	189,833
Res Associate II	9	0.7	34,698	0.7	35,739
Marine Resource Specialist III	9	1.0	54,087	1.0	55,710
Cordinator	9	1.6	67,393	1.6	69,415
OIS Customer Service Rep.	8	1.0	35,077	1.0	36,129
Coordinator	8	1.0	36,225	1.0	37,312
Rs Associate I	7	1.0	37,225	1.0	38,342
Res Assistant IV	7	1.0	36,077	1.0	37,159
Captain Small Boats	7	1.0	38,822	1.0	39,987
Specialist	6	1.0	33,517	1.0	34,523
Mar Res Spec I	5	1.0	34,009	1.0	35,029
Coach		1.0	40,424	1.0	41,633
Subtotal		64.9	\$3,865,848	64.9	\$3,981,823
Overtime			104,663		107,803
Cost Allocation to Federal/Private			(6,247,277)		(6,434,695)
Cost Allocation to Interfund Transfer			(4,270,660)		(4,386,553)
<b>Total Salaries</b>		103.7	(\$4,165,997)	103.7	(\$4,278,750)

Third Party Funded Operations		F	Y 2007	FY 2008		
	Grade	FTE	Cost	FTE	Cost	
Benefits						
Retirement			326,301		336,090	
Medical			609,911		628,208	
FICA			266,531		274,527	
Other			18,201		18,747	
Holiday Pay			3,615		3,723	
Payroll Accrual			9,331		9,611	
<b>Total Salaries and Benefits</b>		103.7	(\$2,932,107)	103.7	(\$3,007,844)	
Cost Per FTE Position			(28,275)		(29,005)	
Temporary and Seasonal			2,070,727		2,120,622	
Statewide Benefit Assessment			107,629		110,858	
Payroll Costs		103.7	(\$753,751)	103.7	(\$776,364)	
Purchased Services						
Training and Educational Services			58,461		60,215	
Building and Grounds Maintenance			12,525		12,901	
Management and Consultant Services			500,837		515,862	
Other Contract Services			181,928		187,386	
Total			\$753,751		\$776,364	
<b>Total Personnel</b>		103.7	-	103.7	-	
Distribution by Source of Funds						
Other Funds		103.7	-	103.7	-	
<b>Total: All Funds</b>		103.7	-	103.7	-	

## Rhode Island College Agency Summary

	FY 2007		FY 2007			
	FTE	Cost	FTE	Cost		
Distribution by Category						
Classified	323.3	12,359,011	329.3	13,081,003		
Nonclassified	597.9	38,355,811	604.2	40,418,185		
Overtime		1,314,718		1,465,641		
Turnover		(386,290)		(129,614)		
<b>Total Salaries</b>	921.2	\$51,643,250	933.5	\$54,835,215		
Benefits						
Retirement		6,297,583		8,975,767		
Medical		9,024,212		11,675,397		
FICA		4,553,401		5,263,498		
Retiree Health		578,192		711,227		
Other		219,278		292,116		
Holiday Pay		100,058		108,564		
Payroll Accrual		204,738		349,717		
<b>Total Salaries and Benefits</b>	921.2	\$72,620,712	933.5	\$82,211,501		
Cost Per FTE Position		78,833		88,068		
Temporary and Seasonal		11,377,826		15,647,552		
Statewide Benefit Assessment		1,872,069		2,190,901		
Payroll Costs	921.2	\$85,870,607	933.5	\$100,049,954		
Purchased Services						
Medical Services		19,635		26,457		
Design and Engineering Services		54,188		72,496		
Training and Educational Services		515,705		637,223		
Buildings and Grounds Maintenance		453,887		550,763		
Legal Services		4,909		5,291		
Management and Consultant Services		106,926		143,017		
Other Contract Services		542,343		1,110,633		
Total		\$1,697,593		\$2,545,880		

## Rhode Island College Agency Summary

		FY 2007	FY 2007		
	FTE	Cost	FTE	Cost	
<b>Total Personnel</b>	921.2	\$87,568,200	933.5	\$102,595,834	
Distribution by Source of Funds					
General Revenue	374.0	35,703,998	293.9	36,135,891	
Other Funds	469.5	44,079,272	559.6	57,509,719	
Other Funds Third Party	77.7	7,784,930	80.0	8,950,224	
Reconcile to FTE Authorization	4.3	-	2.0	-	
<b>Total: All Funds</b>	925.5	\$87,568,200	935.5	\$102,595,834	

#### **Education and General**

Education and General		FY 2007		FY 2008		
	<u>Grade</u>	FTE	Cost	FTE	Cost	
Classified						
Technical Support Specialist II	0332A	1.0	71,234	1.0	73,353	
Technical Support Specialist I	0328A	-	-	1.0	57,507	
Supervising Registered Nurse	0924A	1.0	67,082	1.0	75,638	
Registered Nurse	0921A	0.5	69,536	0.5	71,237	
Registered Nurse	0920A	1.5	134,167	1.5	137,505	
Chief Power Plant Operator	0325A	1.0	56,623	1.0	58,282	
Eligibility Technician	0321A	2.0	97,185	2.0	100,047	
Supervising Pre-Audit Clerk	0321A	1.0	43,145	1.0	45,489	
Systems Support Technician II	0321A	2.0	90,503	2.0	95,265	
Electrician Supervisor	0320G	1.0	41,070	1.0	44,204	
Plumber Supervisor	0320G	1.0	43,705	1.0	45,028	
Accountant	0320A	2.0	87,986	2.0	91,583	
HVAC Shop Supervisor	0320A	1.0	42,337	1.0	45,589	
Information Services Technician II	0320A	3.0	130,027	3.0	136,864	
Asst Business Management Officer	0319A	1.0	45,529	1.0	46,872	
Campus Police Lieutenant	0319A	4.0	171,264	4.0	180,231	
Personnel Aide	0319A	3.5	151,537	3.5	157,002	
Building Maintenance Supervisor	0318G	2.0	86,736	2.0	89,281	
Carpenter Supervisor	0318G	2.0	78,518	2.0	80,863	
Painter Supervisor	0318G	1.0	42,232	1.0	43,505	
Power Plant Operator	0318A	4.0	175,524	4.0	181,529	
Systems Support Technician I	0318A	1.0	41,822	-	-	
Campus Police Officer	0317A	15.0	566,315	15.0	590,918	
Grounds Superintendent	0317A	3.0	119,015	3.0	125,174	
Higher Ed Finance Office - Pre-Audit Clerk	0317A	4.0	156,665	4.0	162,689	
Property Control & Supply Officer	0317A	1.0	42,110	1.0	43,374	
Electrician	0316G	2.0	67,584	2.0	72,267	
Fire Safety Technician	0316G	1.0	39,715	1.0	41,783	
Plumber	0316G	1.0	38,870	1.0	40,042	
Information Services Technician I	0316A	7.0	282,900	7.0	293,855	
Senior Enrollment Services Representative	0316A	5.0	187,299	5.0	195,513	
Senior Fireperson	0316A	1.0	40,156	1.0	41,360	
Supervising Offset Pressperson	0316A	1.0	41,010	1.0	42,240	
Enrollment Services Representative	0315A	1.0	40,058	1.0	41,260	
Information Aide	0315A	4.0	145,158	4.0	151,334	
Principal Janitor	0315A	5.0	165,475	5.0	170,280	

#### **Education and General**

Education and General		FY 2007		FY 2008		
	<b>Grade</b>	FTE	Cost	FTE	Cost	
Warehouse Supervisor	0315A	1.0	40,657	1.0	41,859	
Carpenter	0314G	1.0	32,935	1.0	33,918	
Heavy Motor Equipment Operator	0314G	1.0	39,337	1.0	40,510	
Painter	0314G	2.0	76,977	2.0	81,020	
Senior Maintenance Technician	0314G	4.0	144,236	4.0	151,913	
Fiscal Clerk	0314A	3.0	110,087	3.0	121,213	
Senior Reconciliation Clerk	0314A	1.0	35,857	1.0	38,611	
Mechanical Parts Storekeeper	0313A	1.0	35,607	1.0	38,207	
Supervising Word Processing Typist	0313A	8.0	282,163	8.0	288,324	
Library Technician	0312A	2.0	74,878	2.0	77,124	
Offset Pressperson	0312A	1.0	36,659	1.0	37,759	
Principal Clerk Typist	0312A	0.5	18,597	0.5	19,281	
Senior Word Processing Typist	0312A	48.6	1,724,324	48.6	1,780,326	
Central Mail Room Clerk	0311G	5.0	176,410	5.0	185,622	
Motor Equipment Operator	0311G	1.0	36,816	1.0	37,914	
Gardener	0310G	5.0	167,848	5.0	172,856	
Semi-skilled Laborer	0310G	5.0	178,338	5.0	183,660	
Housekeeper - RIC	0310A	50.5	1,892,835	50.5	1,940,123	
Senior Clerk-Stenographer	0310A	1.0	36,138	1.0	37,213	
Word Processing Typist	0310A	4.0	128,774	4.0	132,638	
Senior Clerk-Typist	0309A	1.0	35,546	1.0	36,602	
Domestic Housekeeper	0307A	0.6	22,391	0.6	23,063	
Personnel Aide	0119A	1.0	45,326	1.0	46,452	
Clerk Secretary	B16A	6.0	238,463	6.0	246,393	
Senior Telephone Operator	B13A	1.0	40,528	1.0	41,698	
Subtotal		242.7	\$9,351,819	242.7	\$9,703,262	
Nonclassified - Faculty						
Professor		105.5	8,720,054	105.5	9,206,479	
Associate Professor		108.5	6,904,670	108.5	7,242,529	
Assistant Professor		102.0	5,854,959	105.0	6,324,161	
Instructor		11.0	410,421	11.0	505,464	
Subtotal		327.0	\$21,890,104	330.0	\$23,278,633	
Nonclassified - Administration						
President		1.0	176,424	1.0	190,550	
Vice President for Academic Affairs		1.0	139,725	1.0	145,745	

Education and General		FY 2007		FY 2008	
	<b>Grade</b>	FTE	Cost	FTE	Cost
Vice Pres. for Administration & Finance		1.0	139,725	1.0	141,368
Vice Pres. Student Affairs/Dean of Students		1.0	129,375	1.0	133,385
Vice Pres. for Development/College Rel.		1.0	129,375	1.0	134,930
Dean of Faculty of Arts & Sciences	020A	1.0	116,748	1.0	119,686
Dean/Feinstein School of Education	020A	1.0	120,578	1.0	126,175
Dean of School of Social Work	020A	1.0	108,675	1.0	113,300
Asst Vice President for Info Services	018A	1.0	113,850	1.0	124,630
Associate Dean	018A	3.0	264,698	3.0	273,877
Assistant VP for Academic Affairs	018A	1.0	90,000	1.0	92,700
Assistant VP for Finance & Controller	018A	1.0	120,578	1.0	124,939
Assistant VP of Administration	018A	1.0	117,700	1.0	121,231
Dean of Nursing	018A	1.0	95,000	1.0	97,850
Dean of School of Mgmt & Technology	018A	1.0	119,025	1.0	123,343
Assistant Controller	017A	2.0	201,830	2.0	207,886
Dir of Facilities & Operations	017A	1.0	92,378	1.0	95,022
Dir/User Support Services	017A	1.0	84,249	1.0	87,808
Director Network/Telecommunications	017A	1.0	82,800	1.0	85,696
Director of Management Information Svs.	017A	1.0	97,290	1.0	100,734
Director of Adams Library	017A	1.0	92,410	1.0	95,275
Director of Health Services/Nurse Practition	017A	1.0	79,954	1.0	83,173
Director of Human Resources	017A	1.0	105,523	1.0	108,420
Director of Intercollegiate Athletics	017A	1.0	102,465	1.0	107,635
Principal Henry Barnard School	017A	1.0	102,481	1.0	105,554
Director Financial Aid	016A	1.0	99,860	1.0	102,855
Director/Institutional Res. & Planning	016A	1.0	91,080	1.0	94,606
Director/OASIS	016A	1.0	87,844	1.0	90,480
Director of Adminissions	016A	1.0	105,064	1.0	108,216
Director of Budget	016A	1.0	83,028	1.0	86,005
Director, Capital Projects	016A	1.0	110,617	1.0	110,617
Director of Counseling Center	016A	1.0	93,908	1.0	96,725
Director of Records	016A	1.0	95,297	1.0	98,155
Exec Dir, Nazarian Ctr	016A	1.0	62,500	1.0	64,375
Dean of Student Life	015A	1.0	78,143	1.0	92,700
Dir of AA/Multicultural Prog	015A	1.0	82,086	1.0	85,088
Director/Officer of Continuing Education	015A	1.0	92,105	1.0	94,868
Director of News & Public Relations	015A	1.0	72,450	1.0	76,220
Director of School Partnerships & Field Pla	015A	1.0	89,646	1.0	92,335

#### **Education and General**

Education and General		FY 2007		FY 2008	
	<u>Grade</u>	FTE	Cost	FTE	Cost
Director of Publishing Services	015A	1.0	86,169	1.0	88,754
Manager, Sys Development Computer Ctr	015A	1.0	80,342	1.0	82,752
Manager, Data Base Services	015A	1.0	97,929	1.0	97,929
Mgr/Instructional Technology & Training	015A	1.0	72,000	1.0	74,610
Special Assistant to the President	015A	1.0	80,128	1.0	82,936
Assistant to the President	014A	1.0	92,788	1.0	96,872
Associate Director of Human Resources	014A	1.0	68,424	1.0	71,328
Associate Director of Records	014A	1.0	90,738	1.0	93,461
Asst Athletic Dir/Intramurals & Recreation	014A	1.0	60,269	1.0	65,181
College Engineer	014A	1.0	97,968	1.0	97,968
Director of Audiovisual	014A	1.0	64,215	1.0	66,141
Director of Field Education	014A	1.0	53,500	1.0	57,034
Lead Database Support Technologist	014A	1.0	72,488	1.0	74,662
Lead Information Technologist	014A	2.0	120,583	2.0	124,200
Lead Program. Analyst Computer Center	014A	1.0	75,598	1.0	77,865
Manager Oper (Admin/Acad) Cmptr Ctr	014A	1.0	78,530	1.0	80,886
Network & Systems Engineer	014A	1.0	65,477	1.0	67,441
Psychologist	014A	2.0	103,404	2.0	106,505
Senior Technical Programmer	014A	3.0	200,743	3.0	206,743
Accountant II	013A	1.0	74,114	1.0	79,973
Associate Director of Financial Aid	013A	2.0	131,315	2.0	135,253
Assoc. Director of Admissions	013A	1.0	66,450	1.0	68,443
Assistant Principal Henry Barnard School	013A	1.0	83,139	1.0	85,633
Bursar	013A	1.0	65,591	1.0	67,559
Dir of Security and Safety	013A	1.0	65,966	1.0	67,810
Director of Alumni Affairs	013A	1.0	68,306	1.0	70,356
Internal Auditor	013A	0.5	57,815	0.5	60,223
Accountant	012A	2.0	116,491	2.0	122,920
Accountant II	012A	1.0	55,000	1.0	58,374
Admissions Officer	012A	1.0	44,354	1.0	46,941
Asst Athletic Dir/Internal Affairs	012A	1.0	44,816	1.0	46,160
Asst. Athletic Dir./Phys. Fitness	012A	1.0	75,730	1.0	78,003
Asst. Athletic Dir./External Affairs	012A	1.0	45,457	1.0	46,941
Asst. Director of Facilities & Operations	012A	1.0	73,485	1.0	75,689
Asst. Director of Maintenance & Repairs	012A	2.0	121,605	2.0	125,254
Asst. Director of Publishing Services	012A	1.0	63,463	1.0	65,367
Asst Director of Admissions	012A	2.0	103,358	2.0	103,540

Education and General		FY 2007		FY 2008	
	<u>Grade</u>	FTE	Cost	FTE	Cost
Asst Director of Facilities/Operations Grnd	012A	1.0	66,475	1.0	68,469
Asst Director of Financial Aid	012A	2.0	88,461	2.0	93,882
Coordinator, Project Exploration	012A	1.0	35,362	1.0	43,719
Dir/Conf. & Special Events	012A	1.0	65,048	1.0	66,998
Dir/Res. & Grants Admin.	012A	1.0	63,161	1.0	65,056
Dir. of Services for Students with Disabilitie	012A	1.0	52,000	1.0	53,560
Director of Purchasing	012A	1.0	53,561	1.0	55,168
Director of Unity Center	012A	1.0	53,218	1.0	54,815
Head Men's Basketball Coach & Intramural	012A	1.0	44,505	1.0	46,350
Head Women's Basketball Coach	012A	1.0	40,469	1.0	41,200
Mgr./Class. Employ. Training	012A	1.0	63,198	1.0	65,159
Mgr./Recruitment, Workers Comp. and HRI	012A	1.0	49,680	1.0	56,650
Network Systems Tech II	012A	1.0	49,473	1.0	50,957
Senior Programmer Analyst	012A	5.0	330,459	5.0	340,375
Sr. Database Support Technologist	012A	1.0	61,065	1.0	62,897
Sr. Information Technologist	012A	3.0	142,992	3.0	147,849
Sr. Programmer Consultant	012A	1.0	63,946	1.0	46,941
Senior Recorder/Advisor	012A	1.0	51,693	1.0	63,243
Costume Designer	011A	1.0	47,272	1.0	51,125
Director, Career Development Center	011A	1.0	61,975	1.0	63,835
Operating Dir, Nazarian Center	011A	1.0	57,609	1.0	59,336
Asst. Director - Housekeeping	010A	2.0	130,331	2.0	134,240
Asst. Director/Development - Gift Manager	010A	1.0	39,314	1.0	40,662
Admissions Officer	010A	2.0	71,980	2.0	81,347
Coordinator - OASIS	010A	1.0	43,057	1.0	44,349
Coordinator of Athletic & Recreation Fac	010A	1.0	38,421	1.0	40,662
Director - Art Gallery	010A	1.0	43,470	1.0	44,290
Director-Office Services	010A	1.0	54,658	1.0	56,298
Director of Aquatics	010A	1.0	51,014	1.0	52,545
Financial Aid Officer	010A	1.0	38,421	1.0	40,662
Graphic Communications Specialist	010A	2.0	90,090	2.0	93,882
Head Athletic Trainer	010A	1.0	44,909	1.0	48,569
Laboratory Coordinator	010A	1.0	49,925	1.0	51,423
Recorder/Advisor	010A	1.0	38,445	1.0	42,695
Research Analyst	010A	1.0	44,349	1.0	45,679
Special Assistant to the President	010A	1.0	48,179	1.0	49,698
Technical Super Audiovisual	010A	1.0	60,554	1.0	62,370

Education and General		FY 2007		FY 2008		
	<u>Grade</u>	FTE	Cost	FTE	Cost	
Technical Super Publishing Services	010A	1.0	54,848	1.0	56,493	
Telecommunications Technician II	010A	3.0	150,307	3.0	154,817	
Writer/Editor	010A	2.0	93,264	2.0	96,062	
Accountant	009A	1.0	45,335	1.0	48,918	
Accounts Payable Manager	009A	1.0	38,344	1.0	39,494	
Assistant Bursar	009A	1.0	41,659	1.0	42,909	
Asst. to Dir/Development - Annual Fund	009A	1.0	49,956	1.0	51,455	
Asst Dir of Alumni Affairs	009A	1.0	43,240	1.0	44,537	
Asst Dir of Security & Safety	009A	1.0	50,000	1.0	51,500	
Assistant to the Dean	009A	1.0	39,330	1.0	40,685	
Coord of Academic Development Center	009A	2.0	92,169	2.0	94,934	
Coord-Career Dev. Program	009A	1.0	56,340	1.0	58,031	
Coordinator "Once Upon A Time"	009A	1.0	36,691	1.0	39,140	
Data Management Coordinator	009A	1.0	41,400	1.0	42,642	
Director of Writing Center	009A	0.8	41,811	0.8	43,065	
Library Purchasing Manager	009A	1.0	47,647	1.0	49,077	
Multicultural Media Specialist	009A	1.0	50,520	1.0	52,035	
Payroll Manager	009A	1.0	46,560	1.0	47,956	
Photographer	009A	1.0	55,052	1.0	56,650	
Purchasing Coordinator	009A	1.0	51,147	1.0	52,960	
Supervisor I - Audiovisual	009A	1.0	48,952	1.0	50,420	
Technical Director	009A	1.0	35,894	1.0	37,986	
Assistant Athletic Dir/Media Relations	008A	1.0	45,463	1.0	49,169	
Asst Athletic Trainer	008A	1.0	34,370	1.0	35,401	
Assistant Director of Aquatics	008A	1.0	41,688	1.0	42,938	
Coordinator, Nazarian Center	008A	1.0	29,621	1.0	30,510	
Grant Specialist	008A	1.0	35,350	1.0	36,411	
Library Supervisor	008A	1.0	55,340	1.0	56,999	
Secretary to the President	008A	1.0	55,968	1.0	58,077	
Technician III - Audiovisual	008A	1.0	36,857	1.0	37,963	
Assistant Director - Office Services	007A	1.0	68,494	1.0	70,550	
Costume Assistant	007A	1.0	28,618	1.0	29,477	
Greenhouse Manager	007A	1.0	51,101	1.0	52,635	
Human Resources Info. Systems Coordinate	007A	1.0	40,572	1.0	41,789	
Library Assistant	007A	6.0	244,692	6.0	252,029	
Sign Coordinator	007A	1.0	43,911	1.0	45,229	
Technician II - Biology	007A	1.0	44,429	1.0	45,762	

Education and General		FY 2007		FY 2008		
	<b>Grade</b>	FTE	Cost	FTE	Cost	
Technician II - Phys. Sciences	007A	1.0	41,017	1.0	42,248	
Administrative Secretary	006A	6.0	264,372	6.0	273,354	
Asst. Teacher - HBS	006A	5.0	115,224	5.0	121,948	
Box Office Manager	006A	1.0	31,050	1.0	31,982	
Staff Assistant II	006A	2.0	62,100	2.0	63,948	
Asst. Coordinator, Project Exploration	005A	0.5	14,767	0.5	15,444	
Legal Counsel	000H	0.5	62,857	0.5	65,331	
Subtotal		195.3	\$12,371,298	195.3	\$12,829,779	
Overtime			969,298		1,129,633	
Turnover			(310,388)		-	
Cost Allocation to Other Programs		(2.5)	(152,745)	(2.5)	(164,085)	
<b>Total Salaries</b>		762.5	\$44,119,386	765.5	\$46,777,222	
Benefits						
Retirement			5,259,585		7,453,662	
Medical			7,611,614		9,765,436	
FICA			3,888,151		4,538,836	
Retiree Health			361,875		430,229	
Other			214,284		286,111	
Holiday Pay			68,870		76,463	
Payroll Accrual			174,713		300,913	
<b>Total Salaries and Benefits</b>		762.5	\$61,698,478	765.5	\$69,628,872	
Cost Per FTE Position			80,916		90,959	
Temporary and Seasonal			9,439,987		13,505,374	
Statewide Benefit Assessment			1,604,831		1,892,482	
Payroll Costs		762.5	\$72,743,296	765.5	\$85,026,728	
Purchased Services						
Medical Services			19,635		26,457	
Design and Engineering Services			49,088		63,496	

Education and General		FY 2007		FY 2008	
	<u>Grade</u>	FTE	Cost	FTE	Cost
Training and Educational Services			392,705		476,223
Buildings and Grounds Maintenance			382,887		476,223
Legal Services			4,909		5,291
Management and Consultant Services			98,176		136,517
Other Contract Services			358,343		545,011
Total			\$1,305,743		\$1,729,218
<b>Total Personnel</b>		762.5	\$74,049,039	765.5	\$86,755,946
Distribution by Source of Funds					
General Revenue		374.0	35,703,998	293.9	36,135,891
Other Funds		388.5	38,345,041	471.6	50,620,055
<b>Total: All Funds</b>		762.5	\$74,049,039	765.5	\$86,755,946

Book Store		FY	Z <b>2007</b>	FY 2008	
	<u>Grade</u>	FTE	Cost	FTE	Cost
Classified					
Senior Teller	0318 A	1.0	41,049	1.0	43,154
Storekeeper	0315 A	1.0	39,262	1.0	40,413
Word Processing Typist	0310 A	0.5	25,379	0.5	26,131
Bookstore Clerk	0309 A	2.5	85,435	2.5	87,947
Subtotal		5.0	\$191,125	5.0	\$197,645
Nonclassified					
Bookstore Manager	013 A	1.0	67,007	1.0	72,367
Assistant Bookstore Manager	009 A	1.0	49,496	1.0	53,456
Subtotal		2.0	\$116,503	2.0	\$125,823
Overtime			48,750		48,750
<b>Total Salaries</b>		7.0	\$356,378	7.0	\$372,218
Benefits					
Retirement			51,128		71,578
Medical			62,459		76,342
FICA			31,045		32,318
Retiree Health			10,535		11,737
Other			941		1,073
Holiday Pay			1,000		1,000
Payroll Accrual			1,430		2,239
<b>Total Salaries and Benefits</b>		7.0	\$514,916	7.0	\$568,505
Cost Per FTE Position			73,559		81,215
Temporary and Seasonal			83,703		86,398
Statewide Benefit Assessment			11,690		12,616
Payroll Costs		7.0	\$610,309	7.0	\$667,519

Book Store		FY 2007		FY 2008	
	<b>Grade</b>	FTE	Cost	FTE	Cost
Purchased Services					
Design and Engineering Services			2,100		3,000
Training and Educational Services			5,000		7,000
Management and Consultant Services			500		-
Total			\$7,600		\$10,000
<b>Total Personnel</b>		7.0	\$617,909	7.0	\$677,519
Distribution by Source of Funds					
Other Funds		7.0	617,909	7.0	677,519
Total: All Funds		7.0	\$617,909	7.0	\$677,519

Residence Halls		FY 2007		FY 2008		
	<u>Grade</u>	FTE	Cost	FTE	Cost	
Classified						
Senior Maintenance Technician	0314G	-	-	1.0	40,510	
Senior Word Processing Typist	0312 A	1.0	37,782	1.0	38,905	
Housekeeper - RIC	0310 A	13.0	406,028	17.0	607,333	
Subtotal		14.0	443,810	19.0	686,748	
Nonclassified						
Director of Housing	014 A	1.0	57,960	1.0	59,699	
Asst Director of Housing	010 A	1.0	46,000	1.0	45,320	
Residence Hall Director	004 A	5.0	122,997	6.0	159,920	
Subtotal		7.0	\$226,957	8.0	\$264,939	
Overtime			93,447		77,605	
Cost Allocation from Other Programs		2.5	152,745	2.5	164,085	
<b>Total Salaries</b>		23.5	\$916,959	29.5	\$1,193,377	
Benefits						
Retirement			115,833		230,104	
Medical			150,481		301,778	
FICA			64,415	77,89		
Retiree Health			20,766	34,581		
Other			824		1,250	
Holiday Pay			3,003		3,100	
Payroll Accrual			3,455		6,853	
<b>Total Salaries and Benefits</b>		23.5	\$1,275,736	29.5	\$1,848,933	
Cost Per FTE Position			54,287		62,676	
Temporary and Seasonal			252,793		308,258	
Statewide Benefit Assessment			25,489		37,116	
Payroll Costs		23.5	\$1,554,018	29.5	\$2,194,307	

Residence Halls		FY 2007		FY 2008	
	<b>Grade</b>	FTE	Cost	FTE	Cost
Purchased Services					
Building and Grounds Maintenance			45,000		45,000
Management and Consultant Services			6,000		6,000
Other Contract Services			49,000		105,392
Total			\$100,000		\$156,392
<b>Total Personnel</b>		23.5	\$1,654,018	29.5	\$2,350,699
Distribution by Source of Funds					
Other Funds		23.5	1,654,018	29.5	2,350,699
Total: All Funds		23.5	\$1,654,018	29.5	\$2,350,699

Donovan	Dining	Center
---------	--------	--------

Donovan Dining Center		FY 2007		FY 2008	
-	<b>Grade</b>	FTE	Cost	FTE	Cost
Classified					
Principal Cook	0318A	2.0	43,354	2.0	44,604
Storekeeper	0315A	1.0	38,389	1.0	39,540
Teller	0315A	1.0	37,513	1.0	38,639
Senior Cook	0315A	4.0	148,514	4.0	151,084
Fiscal Clerk	0314A	1.0	38,340	1.0	39,465
Sr. Word Processing Typist	0312A	1.0	36,659	1.0	37,759
Sr. Janitor	0312A	1.0	37,439	1.0	38,562
Cook	0312A	6.0	235,548	7.0	279,985
Housekeeper (DDC)	0310A	3.0	84,807	3.0	86,968
Cook's Helper	0309A	20.5	572,280	20.5	600,199
Subtotal		40.5	\$1,272,843	41.5	\$1,356,805
Nonclassified					
Director of Dining Center	014A	1.0	77,944	1.0	80,282
Associate Director, Dining Services	012A	1.0	64,157	1.0	66,082
Assistant Director, Dining Services	011A	2.0	98,671	2.0	98,776
Subtotal	01111	4.0	\$240,772	4.0	\$245,140
Overtime			190,153		190,153
Turnover			(75,902)		(129,614)
<b>Total Salaries</b>		44.5	\$1,627,866	45.5	\$1,662,484
Benefits					
Retirement			273,925		426,714
Medical			338,545		449,835
FICA			129,665		139,301
Retiree Health			44,511		56,805
Other			1,842		2,100
Holiday Pay			27,185		28,001
Payroll Accrual			6,620		10,689
<b>Total Salaries and Benefits</b>		44.5	\$2,450,159	45.5	\$2,775,929
Cost Per FTE Position			55,060		61,009

Donovan Dining Center		FY 2007		FY 2008	
	<u>Grade</u>	FTE	Cost	FTE	Cost
Temporary and Seasonal			296,331		340,191
Statewide Benefit Assessment			54,895		61,080
Payroll Costs		44.5	\$2,801,385	45.5	\$3,177,200
Purchased Services					
Design and Engineering Services			3,000		6,000
Buildings and Grounds Maintenance			20,000		23,040
Management and Consultant Services			500		500
Other Contract Services			3,000		2,600
Total			26,500		32,140
<b>Total Personnel</b>		44.5	\$2,827,885	45.5	\$3,209,340
Distribution by Source of Funds					
Other Funds		44.5	2,827,885	45.5	3,209,340
Total: All Funds		44.5	\$2,827,885	45.5	\$3,209,340

Student Union		FY 2007		FY 2008	
	<u>Grade</u>	FTE	Cost	FTE	Cost
Classified					
Sr. Clerk Stenographer	0310A	1.0	36,300	1.0	37,375
Housekeeper - RIC	0310A	1.0	35,080	1.0	36,132
Subtotal		2.0	\$71,380	2.0	\$73,507
Nonclassified					
Director-Campus Center	015A	1.0	77,870	-	-
Director - Student Union		-	-	1.0	67,594
Asst. DirCampus CtrOperations & Svcs	011A	1.0	61,126	1.0	62,960
Director of Student Activities	011A	1.0	57,886	1.0	58,344
Computer Manager	010A	1.0	54,577	1.0	56,214
Subtotal		4.0	\$251,459	4.0	\$245,112
Overtime			2,070		8,500
<b>Total Salaries</b>		6.0	\$324,909	6.0	\$327,119
Benefits					
Retirement			39,224		48,039
Medical			48,939		65,387
FICA			25,009		24,375
Retiree Health			7,783		9,327
Other			1,387		1,582
Payroll Accrual			1,329		2,006
<b>Total Salaries and Benefits</b>		6.0	\$448,580	6.0	\$477,835
Cost Per FTE Position			74,763		79,639
Temporary and Seasonal			155,821		141,714
Statewide Benefit Assessment			12,268		12,427
Payroll Costs		6.0	\$616,669	6.0	\$631,976

Student Union		FY 2007		FY 2008	
	<b>Grade</b>	FTE	Cost	FTE	Cost
Purchased Services					
Training and Educational Services			3,000		6,000
Buildings and Grounds Maintenance			6,000		6,500
Management and Consultant Services			1,750		-
Other Contract Services			7,000		7,630
Total			\$17,750		\$20,130
<b>Total Personnel</b>		6.0	\$634,419	6.0	\$652,106
Distribution by Source of Funds					
Other Funds		6.0	634,419	6.0	652,106
<b>Total: All Funds</b>		6.0	\$634,419	6.0	\$652,106

#### **Sponsored Research - Federal**

Sponsored Research - Federal		FY 2007		FY 2008	
-	<b>Grade</b>	FTE	Cost	FTE	Cost
Classified					
Business Management Officer	0326A	1.0	62,405	1.0	64,267
Sr. Accountant	0323A	1.0	50,404	1.0	53,021
Eligibility Technician	0321A	1.0	48,488	1.0	49,919
Perrsonnel Aide	0319A	1.5	67,361	1.5	69,347
Information Aide		1.0	36,655	1.0	37,755
Principal Clerk Typist	0312A	0.5	18,597	0.5	19,281
Subtotal		6.0	\$283,910	6.0	\$293,590
Nonclassified					
Administrator, Education Coordinator	000A	1.0	92,733	1.0	95,515
Director	014A	2.0	164,142	2.0	169,066
Assistant Director	010A	1.0	56,650	1.0	56,650
Coordinator - Data Manager	009A	1.0	37,688	1.0	39,886
Counselor	009A	4.0	164,026	4.0	169,961
Financial Services Coordinator	009A	1.0	41,659	1.0	42,909
Data Management Assistant	000A	1.0	29,500	1.0	30,385
Family Support Coordinator	000A	3.4	119,357	3.4	122,607
Research and Data Coordinator	000A	1.0	60,030	1.0	59,740
Resource Parent	000A	1.0	41,591	1.0	42,839
Resource Specialist	000A	0.4	17,396	0.4	17,918
Training & Dissemination Coordinator	000A	1.0	64,170	1.0	66,095
Sr. Academic Coordinator/Counselor		1.0	38,564	1.0	43,759
Grant Writer		0.7	35,434	1.0	36,050
Project Manager		1.0	50,398	-	-
Faculty		1.0	59,993	1.0	61,793
Subtotal		21.5	\$1,073,331	20.8	\$1,055,173
Overtime			11,000		11,000
<b>Total Salaries</b>		27.5	\$1,368,241	26.8	\$1,359,763
Benefits					
Retirement			171,455		225,271
Medical			231,740		285,746
FICA			137,168		133,487
Retiree Health			42,020		49,010

Sponsored Research - Federal		FY 2007		FY 2008	
-	<b>Grade</b>	FTE	Cost	FTE	Cost
Payroll Accrual			5,473		8,159
<b>Total Salaries and Benefits</b>		27.5	\$1,956,097	26.8	\$2,061,436
Cost Per FTE Position			71,131		76,919
Temporary and Seasonal			432,177		357,123
Statewide Benefit Assessment			51,575		52,602
Payroll Costs		27.5	\$2,439,849	26.8	\$2,471,161
Purchased Services					
Training and Educational Services			40,000		40,000
Other Contract Services			100,000		100,000
Total			\$140,000		\$140,000
<b>Total Personnel</b>		27.5	\$2,579,849	26.8	\$2,611,161
<b>Distribution by Source of Funds</b> Other Funds Third Party		27.5	2,579,849	26.8	2,611,161
Total: All Funds		27.5	\$2,579,849	26.8	\$2,611,161
			- / /		. , , , .

## Public Higher Education Rhode Island College

#### **Sponsored Research - State**

Sponsored Research - State		FY 2007		FY 2008		
-	<b>Grade</b>	FTE	Cost	FTE	Cost	
Classified						
Program Director	0834A	1.0	78,140	1.0	80,484	
Clinical Training Specialist	0A27	4.0	306,077	4.0	306,208	
Senior Monitoring & Evaluation Specialist	0825A	0.8	52,746	0.8	56,915	
Peripatologist	0A25	1.0	46,119	1.0	55,343	
Case Management Coordinator	0819A	4.5	190,397	4.5	195,865	
Clerk Secretary	0316B	1.0	39,867	1.0	42,930	
Administrative Assistant	0816A	0.8	30,778	0.8	31,701	
Subtotal		13.1	\$744,124	13.1	\$769,446	
Nonclassified						
Chief of Staff Development	015A	1.0	87,975	1.0	91,686	
Coordinator	013A	2.0	104,610	2.0	107,748	
Project Information Coordinator	011A	1.0	63,410	1.0	65,312	
Supported Employment Resource Spec	010A	1.0	62,895	1.0	64,782	
Computer Assisted English Language	008A	1.0	44,861	1.0	51,941	
Data Management Specialist	006A	1.0	31,393	1.0	32,335	
Administrative Assistant	004A	2.0	60,863	2.0	63,938	
CSPD Coordinator		1.0	75,175	1.0	77,430	
Autism Project Coordinator		1.0	71,595	1.0	73,743	
Behavior Support Specialist		2.0	115,995	2.0	119,475	
Legal Affairs Coordinator, RITAP		1.0	92,771	1.0	95,554	
Medicaid Specialist		1.0	65,629	1.0	67,598	
Master Teacher		1.0	78,854	1.0	81,221	
Assistant Professor		1.0	51,750	1.0	53,303	
Client Services Coordinator		1.0	48,159	1.0	51,500	
Liaison Recruitment Coordinator		1.0	41,998	1.0	43,258	
Vision Teacher		9.6	614,964	11.6	700,081	
Orientation and Mobility Specialist		2.0	119,990	2.0	123,590	
Asst. to Project Mgmt. Team - RITAP		1.0	24,000	1.0	24,720	
Project Manager		-	-	1.0	50,398	
Project Director		1.0	65,000	1.0	66,950	
Clinical Director		1.0	65,000	1.0	66,950	
Training and Technical Assistance Coord.		0.5	27,500	0.5	28,325	
Professional Liaison		3.0	171,000	3.0	171,748	
Subtotal		37.1	2,185,387	40.1	2,373,586	

#### Public Higher Education Rhode Island College

Sponsored Research - State		F	Y 2007	F	Y 2008
-	<b>Grade</b>	FTE	Cost	FTE	Cost
<b>Total Salaries</b>		50.2	\$2,929,511	53.2	\$3,143,032
Benefits					
Retirement			386,433		520,399
Medical			580,434		730,873
FICA			277,948		317,291
Retiree Health			90,702		119,538
Payroll Accrual			11,718		18,858
<b>Total Salaries and Benefits</b>		50.2	\$4,276,746	53.2	\$4,849,991
Cost Per FTE Position			85,194		91,165
Temporary and Seasonal			717,014		908,494
Statewide Benefit Assessment			111,321		122,578
Payroll Costs		50.2	\$5,105,081	53.2	\$5,881,063
Purchased Services					
Training and Educational Services			75,000		108,000
Other Contract Services			25,000		350,000
Total			\$100,000		\$458,000
<b>Total Personnel</b>		50.2	\$5,205,081	53.2	\$6,339,063
Distribution by Source of Funds					
Other Funds Third Party		50.2	5,205,081	53.2	6,339,063
Reconcile to FTE Authorization		4.3	-	2.0	-
Total: All Funds		54.5	\$5,205,081	55.2	\$6,339,063

#### Community College of Rhode Island Agency Summary

	F	Y 2007	FY 2008		
	FTE	Cost	FTE	Cost	
Distribution by Category					
Classified	232.5	8,708,184	233.0	8,976,715	
Nonclassified	570.7	35,468,672	570.2	36,750,382	
Overtime		936,863		1,044,780	
Turnover		(4,246,473)		(760,072)	
<b>Total Salaries</b>	803.2	\$40,867,246	803.2	\$46,011,805	
Benefits					
Retirement		4,721,307		6,173,545	
Medical		7,428,292		9,511,363	
FICA		3,706,852		4,098,030	
Retiree Health		476,574		538,869	
Other		135,723		147,906	
Holiday Pay		40,341		44,979	
Payroll Accrual		185,618		215,898	
<b>Total Salaries and Benefits</b>	803.2	\$57,561,953	803.2	\$66,742,395	
Cost Per FTE Position		71,666		83,096	
Temporary and Seasonal		15,356,824		15,679,327	
Statewide Benefit Assessment		1,583,458		1,830,420	
Payroll Costs	803.2	\$74,502,235	803.2	\$84,252,142	
Purchased Services					
Medical Services		17,000		18,402	
Design and Engineering Services		222,692		244,824	
Training and Educational Services		53,130		88,670	
Buildings and Grounds Maintenance		889,118		976,905	
Legal Services		123,000		133,147	
Management and Consultant Services		72,775		81,095	
Other Contract Services		118,595		112,747	
Total		\$1,496,310		\$1,655,790	

#### Community College of Rhode Island Agency Summary

	F	Y 2007	FY 2008		
	FTE	Cost	FTE	Cost	
<b>Total Personnel</b>	803.2	\$75,998,545	803.2	\$85,907,932	
Distribution by Source of Funds					
General Revenue	414.9	39,616,449	346.5	41,336,379	
Other Funds	331.3	32,173,081	399.7	40,257,986	
Other Funds Third Party	53.0	3,592,808	53.0	3,686,605	
Restricted Receipts	4.0	616,207	4.0	626,962	
Reconcile to FTE Authorization	47.0	-	47.0	-	
<b>Total: All Funds</b>	850.2	\$75,998,545	850.2	\$85,907,932	

#### **Education and General**

Education and General		FY 2007		FY 2008		
	<u>Grade</u>	FTE	Cost	FTE	Cost	
Classified						
Tech Support Specialist II	532A	7.0	418,549	7.0	431,105	
Tech Support Specialist I	528A	2.0	97,355	2.0	100,276	
Fiscal Management Officer	526A	1.0	55,647	1.0	57,316	
Counselor	525A	2.0	108,475	2.0	111,729	
Systems Supp Tech III	524A	1.0	53,237	1.0	54,834	
Office Manager	523A	2.0	88,326	2.0	90,976	
Sr. Eligibility Technician	522A	1.0	49,001	1.0	50,471	
Maintenance Superintendent	522A	4.0	166,639	4.0	171,638	
Assistant Admin. Officer	521A	1.0	50,471	1.0	51,985	
Supv. Preaudit Clerk	521A	2.0	78,502	1.0	48,722	
Eligibility Technician	521A	2.0	91,176	2.0	93,912	
Systems Supp Tech II	521A	1.0	48,132	1.0	49,576	
HVAC Shop Supervisor	520H	1.0	47,220	1.0	48,637	
Information Services Tech II	520 A	1.0	42,958	1.0	44,246	
Technical Staff Assistant	520A	29.0	1,125,751	29.0	1,159,523	
Registered Nurse	520A	1.0	67,314	1.0	69,333	
Assistant Building & Grounds Officer	520A	1.0	43,263	1.0	44,561	
Assistant Business Mgmt Officer	519A	1.0	44,505	1.0	45,840	
Junior Resource Specialist	519A	1.0	45,013	1.0	46,363	
Auto Service Specialist	518H	1.0	40,289	1.0	41,498	
Executive Assistant	518A	2.0	77,546	2.0	79,872	
Sus Sukp Tech I	518A	1.0	42,585	1.0	43,863	
Senior Teller	518A	7.0	261,792	7.0	268,328	
Bldg. Systems Tech.	517A	4.0	157,424	4.0	162,146	
Grounds Superintendent	517A	1.0	41,233	1.0	42,470	
Higher Ed Financial Preaudit Clerk	517A	1.0	36,466	1.0	37,560	
Higher Ed Payroll Preaudit Clerk	517A	3.0	111,438	3.0	114,781	
Property Control/Supply Officer	517A	2.0	78,990	2.0	81,287	
Supv. Campus Patrolperson	517H	1.0	42,650	1.0	43,930	
Clerk Secretary	516A	2.0	82,166	2.0	84,631	
Electrician	516A	3.0	115,568	3.0	119,035	
Plumber	516A	1.0	35,498	1.0	36,563	
Supv Offset Press	516A	1.0	41,010	1.0	42,240	
Col. Police Lieutenant	516A	3.0	115,748	3.0	119,220	
Info Services Tech I	516A	14.0	518,612	14.0	534,171	
Supv. Public Property Officer	515A	1.0	40,182	1.0	41,387	

Education and General		F	FY 2007	F	FY 2008
	<b>Grade</b>	FTE	Cost	FTE	Cost
Information Aide	515A	1.0	35,052	1.0	31,605
Principal Janitor	515H	2.0	68,434	2.0	70,487
Warehouse Supervisor	515A	1.0	35,052	1.0	36,104
Campus Patrol Officer	515H	5.0	200,951	5.0	206,979
College Police Officer	515H	16.5	586,620	16.5	603,428
Data Control Clerk	515A	1.0	35,052	1.0	36,104
Enrollment Services Rep.	515A	12.0	435,127	12.0	443,573
Heavy Motor Equipment Operator	514H	4.0	141,055	4.0	145,117
Senior Maintenance Technician	514H	12.0	420,850	12.0	433,403
Administrative Aide	514A	1.0	39,117	1.0	40,291
Fiscal Clerk	514A	1.0	32,759	2.0	65,877
Principal Clerk Steno	513A	0.5	16,068	0.5	16,550
Library Technician	512A	2.0	68,812	2.0	70,876
Senior Word Processing Typist	512A	19.5	648,335	20.0	686,607
Senior Janitor	512A	4.0	136,268	4.0	140,356
Principal Clerk Typist	512A	1.0	32,759	1.0	33,742
Motor Equipment Operator	511H	2.0	61,693	2.0	63,543
Central Mailroom Clerk	511H	2.0	70,562	2.0	72,678
Semi-Skilled Laborer	510H	9.0	291,426	9.0	300,168
Maintenance Technician	510H	2.0	64,516	2.0	66,451
Data Entry Operator	510A	1.0	31,347	1.0	32,287
Housekeeper	510A	6.0	196,941	6.0	202,849
Senior Clerk Typist	509A	1.0	35,558	1.0	36,624
Janitor	509A	5.0	160,183	5.0	164,988
Laborer	508H	1.0	34,733	1.0	35,775
Clerk Typist	507A	1.0	27,473	1.0	28,297
Subtotal		222.5	\$8,467,474	223.0	\$8,728,784
Nonclassified - Faculty					
Professor		159.0	10,689,592	159.0	11,062,418
Associate Professor		45.0	2,378,824	45.0	2,512,640
Assistant Professor		17.0	715,054	17.0	715,054
Assistant Professor		158.5	7,453,968	158.5	7,861,669
Instructor		0.5	18,256	0.5	18,797
Subtotal		380.0	\$21,255,694	380.0	\$22,170,578

<b>Education and Genera</b>
-----------------------------

Education and General		FY 2007		FY 2008		
	<u>Grade</u>	FTE	Cost	FTE	Cost	
Nonclassified - Administration						
President	N/A	1.0	180,000	1.0	185,400	
Vice President	N/A	3.0	402,504	3.0	386,250	
Associate Vice President - Newport	19	1.0	114,744	1.0	117,616	
Assoc Dean	18	1.0	94,228	1.0	97,055	
Dean-Academic Programs	18	4.0	403,325	4.0	415,424	
Controller	18	1.0	124,224	1.0	92,700	
Dean Lifelong Learning	18	1.0	87,975	1.0	90,614	
Director Leadership Development	18	1.0	116,193	1.0	119,679	
Dean of Administration	18	1.0	106,013	1.0	109,193	
Business Manager	18	1.0	112,746	1.0	115,567	
Executive Director & CIO	18	1.0	110,828	1.0	114,153	
Director Human Resources	18	1.0	95,634	1.0	95,172	
Dean Enrollment Services	18	1.0	75,000	1.0	76,877	
Dean - Institutional Advancement	18	1.0	99,331	1.0	102,311	
Dean Student Development	18	1.0	102,155	1.0	105,219	
Asst. to President Special Projects	18	1.0	115,621	1.0	118,514	
Assoc Dean Enrollment Services	17	1.0	82,111	1.0	84,574	
Assoc. Dean of Academic Services	17	1.0	75,000	1.0	76,877	
Dir. Info & Tech	17	1.0	103,295	1.0	106,394	
Director - Athletics	17	1.0	100,440	1.0	103,453	
Associate Dean Student Development	16	2.0	185,182	2.0	190,738	
Director MIS	16	1.0	91,334	1.0	94,074	
Director CATC	16	1.0	86,819	1.0	89,423	
Assistant Controller	16	2.0	167,421	2.0	161,825	
Executive Director Prov & Minority	16	1.0	95,480	1.0	98,344	
Assistant to the President	16	1.0	83,278	1.0	85,777	
Director Institutional Research	16	1.0	95,939	1.0	98,818	
Director Community Services	16	1.0	78,683	1.0	81,043	
Assoc. Dean of Administration	16	1.0	68,955	1.0	71,023	
Asst. Dean Student Success	16	1.0	64,688	1.0	66,628	
Director Network	16	1.0	99,032	1.0	102,003	
Director User Support	16	1.0	93,625	1.0	96,434	
Manager - Information Technology	15	9.0	650,180	9.0	669,412	
Director Literacy	15	1.0	60,979	1.0	62,808	
Asst Dean - Student Development	15	2.0	115,426	2.0	118,890	
Asst Dean Enrollment Services	15	3.0	229,354	3.0	236,234	

Education and General		FY 2007		FY 2008		
	<b>Grade</b>	FTE	Cost	FTE	Cost	
Associate Director - Athletics	15	2.0	135,156	2.0	138,863	
Lead Info Technologist	15	1.0	55,405	1.0	57,067	
Asst Director Human Resources	15	1.0	65,000	1.0	66,950	
Director Training & Development	15	2.0	120,920	2.0	124,548	
Asst Business Manager	15	1.0	62,718	1.0	66,950	
Lead Programmer/Analyst	14	5.0	332,794	5.0	342,142	
Network Tech IV	14	1.0	58,903	1.0	66,737	
Senior Tech Programmer	14	2.0	122,190	2.0	125,582	
Director Physical Plant	14	2.0	137,391	2.0	135,757	
Lead DB Sup Tech	14	1.0	55,000	1.0	56,376	
Director Advising & Counseling	14	1.0	51,429	1.0	52,972	
College Engineer	14	1.0	85,323	1.0	87,883	
Program Director	14	2.0	108,504	2.0	111,759	
Project Director	14	1.0	68,851	1.0	74,463	
Director Alumni Affairs	14	1.0	71,955	1.0	74,115	
Bursar	14	1.0	63,172	1.0	71,573	
Associate Director CATC Center	14	1.0	55,739	1.0	57,411	
Internal Audit/OHE	13	0.5	38,324	0.5	40,313	
Chief Accountant	13	2.0	102,099	2.0	107,612	
Assoc Dir Enrollment Services	13	2.0	111,568	2.0	119,579	
Purchasing Officer	13	1.0	60,055	1.0	61,857	
Associate Director- Athletics	13	2.0	110,797	2.0	115,793	
Assoc Dir Financial Aid	13	1.0	56,044	1.0	57,725	
Director Security & Safety	13	1.0	50,213	1.0	51,719	
Coord Telecomm Services	12	1.0	58,532	1.0	66,316	
Admission/Financial Aid Officer	12	2.0	84,438	2.0	86,971	
Coordinator Personnel	12	1.0	38,242	1.0	41,200	
Coordinator Special Events	12	1.0	41,950	1.0	43,209	
Assistant Registrar	12	1.0	54,432	1.0	56,064	
Coord. Advising & Counseling	12	3.0	158,418	3.0	163,170	
Budget Specialist II	12	1.0	56,367	1.0	58,058	
Comm Design Specialist	12	1.0	52,762	1.0	57,758	
Public Relations Officer	12	3.0	127,138	3.0	130,952	
Sr Info Tech	12	6.0	289,315	6.0	297,723	
Grant Writer	12	1.0	47,610	1.0	49,038	
Fiscal Manager - Grants	12	0.5	30,490	0.5	31,404	
Sr Financial Aid Officer	11	3.5	146,784	3.5	151,187	

Education and General		FY 2007		FY 2008	
	<u>Grade</u>	FTE	Cost	FTE	Cost
Sr Admissions Officer	11	3.0	121,873	3.0	123,958
Payroll Manager	11	1.0	48,012	1.0	49,451
Coordinator Career Services	11	1.0	52,241	1.0	53,807
Assistant Bursar	11	1.0	48,083	1.0	49,527
Asst Purchasing Officer	10	1.0	36,810	1.0	37,731
Info Technologist	10	4.0	154,732	4.0	159,180
Coordinator	10	19.4	811,886	19.4	834,241
Accountant	10	1.0	51,678	1.0	53,228
Admin Asst to the President	10	1.0	56,269	1.0	57,957
Personnel Manager	10	1.0	59,277	1.0	61,055
TV & Elec. Tech.	10	0.5	18,500	0.5	18,963
Counselor Student Development	10	7.0	303,984	7.0	312,535
Asst Director - Security & Safety	10	1.0	43,591	1.0	44,899
Theatre Tech Director	10	1.0	38,344	1.0	39,303
Admissions Officer	10	2.0	68,250	2.0	70,127
Enrollment Services Coordinator	10	1.0	38,992	1.0	39,968
Enrollment Services Officer	10	1.0	43,245	1.0	44,542
Network Tech II	10	1.0	39,914	1.0	41,111
Counselor/Advisor	9	1.0	46,100	1.0	47,483
Site Manager	9	1.0	31,646	1.0	32,595
Paraprofessional	8	6.0	213,758	6.0	216,152
Personnel Officer	8	2.0	93,677	2.0	96,487
Record/Sched Asst	8	1.0	34,349	1.0	38,448
Senior Staff Assistant	8	2.0	65,181	2.0	66,977
A-V Services Specialist	8	4.0	156,664	4.0	161,365
Academic Advisor	8	5.0	190,219	5.0	195,926
Staff Assistant to Director	7	1.0	37,961	1.0	39,100
Executive Assistant	7	3.0	140,575	3.0	144,793
Staff Assistant to Dean	7	2.0	79,635	2.0	81,851
Admin Asst to the Dean	7	3.0	93,496	3.0	96,301
Admin Asst to Director	7	1.5	55,126	1.5	57,734
Captain Security	7	1.0	39,239	1.0	40,416
Staff Assistant II	6	8.5	283,613	8.5	288,952
Administrative Assistant III	6	1.0	32,016	1.0	32,817
Athletic Equipment Manager	6	1.0	41,760	1.0	43,013
Lab Tech II	6	1.0	22,297	1.0	22,855

Education and General		F	Y 2007	I	TY 2008
	<u>Grade</u>	FTE	Cost	FTE	Cost
Administrative Secretary III	5	1.0	32,016	1.0	32,817
Undesignated FTE Reduction		(81.7)		(82.2)	
Subtotal		126.7	\$12,058,779	126.2	\$12,362,977
Overtime			886,090		987,965
Turnover			(4,246,473)		(760,072)
<b>Total Salaries</b>		729.2	\$38,421,564	729.2	\$43,490,232
Benefits					
Retirement			4,460,545		5,872,208
Medical			6,859,382		8,825,975
FICA			3,423,635		3,807,867
Retiree Health			468,568		526,359
Other			135,723		142,128
Holiday Pay			40,341		44,979
Payroll Accrual			173,764		203,550
<b>Total Salaries and Benefits</b>		729.2	\$53,983,522	729.2	\$62,913,298
Cost Per FTE Position			74,031		86,277
Temporary and Seasonal			13,937,429		14,361,920
Statewide Benefit Assessment			1,459,332		1,694,480
Payroll Costs		729.2	\$69,380,283	729.2	\$78,969,698
Purchased Services					
Medical Services			17,000		18,402
Design and Engineering Services			205,192		227,324
Training and Educational Services			46,730		82,270
Buildings and Grounds Maintenance			889,118		976,905
Legal Services			123,000		133,147
Management and Consultant Services			67,500		75,775
Other Contract Services			3,000		3,247
Total			\$1,351,540		\$1,517,070
<b>Total Personnel</b>		729.2	\$70,731,823	729.2	\$80,486,768

Education and General		F	<b>TY 2007</b>	F	FY 2008
	<b>Grade</b>	FTE	Cost	FTE	Cost
Distribution by Source of Funds					
General Revenue		414.9	39,616,449	346.5	41,336,379
Other Funds		314.3	31,115,374	382.7	39,150,389
Total: All Funds		729.2	\$70,731,823	729.2	\$80,486,768

Book Store		FY	FY 2007		2008
	<u>Grade</u>	FTE	Cost	FTE	Cost
Classified					
Senior Accountant	523A	1.0	-	1.0	-
Bookstore Clerk	508 A	8.0	206,039	8.0	212,220
Subtotal		9.0	\$206,039	9.0	\$212,220
Nonclassified					
Director	15	1.0	76,609	1.0	78,907
Asst Director	10	1.0	40,195	1.0	41,401
Accountant	10	1.0	40,545	1.0	41,761
Bookstore Manager	9	1.0	41,445	1.0	42,688
Site Manager	9	1.0	34,753	1.0	35,796
Department Manager	6	3.0	105,091	3.0	108,244
Subtotal		8.0	\$338,638	8.0	\$348,797
Overtime			50,773		56,815
<b>Total Salaries</b>		17.0	\$595,450	17.0	\$617,832
Benefits					
Retirement			73,354		93,509
Medical			131,099		156,885
FICA			45,552		46,918
Retiree Health			2,000		2,500
Other			-		5,778
Payroll Accrual			3,210		3,395
<b>Total Salaries and Benefits</b>		17.0	\$850,665	17.0	\$926,817
Cost Per FTE Position			50,039		54,519
Temporary and Seasonal			56,349		35,000
Statewide Benefit Assessment			20,698		21,880
Payroll Costs		17.0	\$927,712	17.0	\$983,697

Book Store	FY 2007		FY 2007		FY 2007 FY 20		Y 2008
	<b>Grade</b>	FTE	Cost	FTE	Cost		
Purchased Services							
Design and Engineering Services			17,500		17,500		
Training and Educational Services			6,400		6,400		
Other Contract Services			106,095		100,000		
Total			\$129,995		\$123,900		
<b>Total Personnel</b>		17.0	\$1,057,707	17.0	\$1,107,597		
Distribution by Source of Funds							
Other Funds		17.0	1,057,707	17.0	1,107,597		
Total: All Funds		17.0	\$1,057,707	17.0	\$1,107,597		

Sponsored Research - State		F	Y 2007	FY 2008		
	<b>Grade</b>	FTE	Cost	FTE	Cost	
Nonclassified						
Progam Director	14	2.0	108,409	2.0	111,661	
Coordinator	10	17.0	448,855	17.0	462,263	
Counselor/Advisor	9	2.0	93,364	2.0	96,165	
Staff Assistant	6	3.0	88,367	3.0	91,018	
Subtotal		24.0	\$738,995	24.0	\$761,107	
<b>Total Salaries</b>		24.0	\$738,995	24.0	\$761,107	
Benefits						
Retirement			66,510		68,501	
Medical			166,428		209,671	
FICA			100,516		101,426	
Retiree Health			2,002		2,002	
Payroll Accrual			3,624		3,724	
<b>Total Salaries and Benefits</b>		24.0	\$1,078,075	24.0	\$1,146,431	
Cost Per FTE Position			44,920		47,768	
Temporary and Seasonal			600,684		567,119	
Statewide Benefit Assessment			49,648		51,418	
Payroll Costs		24.0	\$1,728,407	24.0	\$1,764,968	
Purchased Services						
Management and Consultant Services			3,807		3,841	
Other Contract Services			9,500		9,500	
Total			\$13,307		\$13,341	
<b>Total Personnel</b>		24.0	\$1,741,714	24.0	\$1,778,309	
Distribution by Source of Funds						
Other Funds Third Party		24.0	1,741,714	24.0	1,778,309	
Reconcile to FTE Authorization		21.7	-	21.7	-	
Total: All Funds		45.7	\$1,741,714	45.7	\$1,778,309	

#### **Sponsored Research - Federal** FY 2007 **FY 2008** Grade FTE Cost FTE Cost Classified Sr Word Processing Typist 512A 1.0 1.0 67.054 65.318 Word Processing Typist 510A 2.0 28,775 2.0 29,638 Clerk Typist 507A 1.0 27,473 1.0 28,297 4.0 \$121,566 4.0 \$124,989 **Subtotal** Nonclassified **Program Director** 14 1.0 52,799 1.0 54,383 123,152 Assistant Director 12 3.0 119,565 3.0 Counselor/Coordinator 10 16.0 573,489 16.0 590,694 Staff Assistant II 6 2.0 51,985 2.0 53,545 22.0 \$797,838 \$821,774 **Subtotal** 22.0 **Total Salaries** 22.0 \$797,838 22.0 \$821,774 **Benefits** Retirement 104,877 119,182 Medical 235,868 277,939 FICA 92,882 96,580 **Retiree Health** 4,004 8,008 Payroll Accrual 3,982 4,150 **Total Salaries and Benefits** 26.0 \$1,361,017 26.0 \$1,452,622 Cost Per FTE Position 52,347 55,870 Temporary and Seasonal 361,513 319,610 Statewide Benefit Assessment 46,138 52,238 **Payroll Costs** 26.0 \$1,768,668 26.0 \$1,824,470 **Total Personnel** 26.0 \$1,768,668 26.0 \$1,824,470 **Distribution by Source of Funds** Other Funds Third Party 26.0 1,768,668 26.0 1,824,470 **Reconcile to FTE Authorization** 25.3 25.3 **Total: All Funds** 51.3 \$1,768,668 51.3 \$1,824,470

Sponsored Research - Private		FY	2007	FY 2008		
•	<b>Grade</b>	FTE	Cost	FTE	Cost	
Nonclassified						
Fiscal Manager - Grants	12	0.5	18,072	0.5	18,072	
Coordinator	10	2.0	28,498	2.0	28,628	
Admin Asst to the Director	7	0.5	15,000	0.5	15,000	
Subtotal		3.0	61,570	3.0	61,700	
<b>Total Salaries</b>		3.0	\$61,570	3.0	\$61,700	
Benefits						
Retirement			202		806	
Medical			3,362		3,881	
FICA			4,732		5,405	
Payroll Accrual			296		306	
<b>Total Salaries and Benefits</b>		3.0	\$70,162	3.0	\$72,098	
Cost Per FTE Position			23,387		24,033	
Temporary and Seasonal			9,377		8,766	
Statewide Benefit Assessment			2,692		2,756	
Payroll Costs		3.0	\$82,231	3.0	\$83,620	
Purchased Service						
Management and Consultant Services			195		206	
<b>Total Personnel</b>		3.0	\$82,426	3.0	\$83,826	
Distribution by Source of Funds						
Other Funds Third Party		3.0	82,426	3.0	83,826	
<b>Total: All Funds</b>		3.0	\$82,426	3.0	\$83,826	

Driver Educa	Driver Education		FY	X 2007	FY 2008		
		Grade	FTE	Cost	FTE	Cost	
	Classified						
Sr. Teller		518A	1.0	34,671	1.0	35,711	
	Subtotal		1.0	\$34,671	1.0	\$35,711	
Ν	Nonclassified						
Coordinator		10	0.5	18,113	0.5	18,656	
Staff Asst. II		6	2.5	77,479	2.5	79,804	
	Subtotal		3.0	\$95,592	3.0	\$98,460	
Т	<b>Cotal Salaries</b>		4.0	\$130,263	4.0	\$134,171	
Benefits							
Retirement				15,819		19,339	
Medical				32,153		37,012	
FICA				39,535		39,834	
Payroll Accru	ıal			742		773	
Total Sa	alaries and Benefits		4.0	\$218,512	4.0	\$231,129	
Cost Per FTE	Position			54,628		57,782	
Temporary and	d Seasonal			391,472		386,912	
Statewide Ben	efit Assessment			4,950		7,648	
То	otal Personnel		4.0	\$614,934	4.0	\$625,689	
Purchased Se	rvices						
Management	t and Consultant Services			1,273		1,273	
	Total			\$1,273		\$1,273	
То	otal Personnel		4.0	\$616,207	4.0	\$626,962	
<b>Distribution</b> h Restricted Re	by Source of Funds eceipts		4.0	616,207	4.0	626,962	
Τσ	otal: All Funds		4.0	\$616,207	4.0	\$626,962	

#### **Rhode Island Council on the Arts**

		FY 2007		FY 2008		
	Grade	FTE	Cost	FTE	Cost	
Unclassified						
Executive Director	0833 A	1.0	75,335	1.0	77,594	
Arts in Education Director	0383 F	1.0	53,383	1.0	54,954	
Program Manager	0842 A	1.0	79,817	1.0	86,350	
Location Scout	0822 A	0.6	21,945	0.6	23,045	
Senior Research Technician	0321 A	3.0	143,859	3.0	150,602	
Sr. Administrative Aide	0321 A	1.0	51,476	1.0	53,020	
Administrative Assistant	0316 A	1.0	33,721	1.0	35,467	
Subtotal		8.6	\$459,536	8.6	\$481,032	
Turnover			(10,972)		-	
<b>Total Salaries</b>		8.6	\$448,564	8.6	\$481,032	
Benefits						
Retirement			82,537		99,909	
Medical			68,290		83,684	
FICA			32,470		36,799	
Retiree Health			13,900		17,464	
Payroll Accrual			2,372		2,413	
<b>Total Salaries and Benefits</b>		8.6	\$648,133	8.6	\$721,301	
Cost Per FTE Position			75,364		83,872	
Statewide Benefit Assessment			17,045		18,761	
Payroll Costs		8.6	\$665,178	8.6	\$740,062	
Purchased Services						
Design and Engineering Services			2,000		2,500	
Training and Educational Services			813,000		3,015,000	
Management and Consultant Services			1,500		-	
Clerical and Temporary Services			20,252		-	
Total			\$836,752		3,017,500	
<b>Total Personnel</b>		8.6	\$1,501,930	8.6	\$3,757,562	

#### **Rhode Island Council on the Arts**

		F	Y 2007	F	Y 2008
	Grade	FTE	Cost	FTE	Cost
Distribution by Source of Funds					
General Revenue		7.6	614,288	7.6	663,319
Federal Funds		1.0	87,642	1.0	94,243
Other Funds		-	800,000		3,000,000
<b>Total: All Funds</b>		8.6	\$1,501,930	8.6	\$3,757,562

### **Rhode Island Atomic Energy Commission**

		FY 2007		FY 2008		
	<u>Grade</u>	FTE	Cost	FTE	Cost	
Classified						
Director	0150 A	1.0	137,780	1.0	148,281	
Assistant Director for Operations	0139 A	1.0	79,808	1.0	84,784	
Assistant Director for Reactor Safety	0139 A	1.0	82,464	1.0	84,937	
Reactor Supervisor, Nuclear Science Ctr.	0132 A	1.0	66,825	1.0	68,749	
Senior Facility Engineer	0132 A	1.0	64,023	1.0	65,943	
Health Physicist	0130 A	1.0	70,104	1.0	72,145	
Reactor Operator/Health Physics	0124 A	1.0	44,486	1.0	47,935	
Senior Word Processing Typist	112A	0.6	17,175	0.6	18,743	
Subtotal		7.6	\$562,665	7.6	\$591,517	
Unclassified						
Information Systems Specialist	0816 A	1.0	41,679	1.0	43,073	
Turnover			-		(1,519)	
<b>Total Salaries</b>		8.6	\$604,344	8.6	\$633,071	
Benefits						
Retirement			104,702		110,950	
Medical			78,055		81,311	
Retiree Health			16,604		22,135	
FICA			42,221		43,686	
Payroll Accrual			2,809		2,903	
<b>Total Salaries and Benefits</b>		8.6	\$848,735	8.6	\$894,056	
Cost Per FTE Position			98,690		103,960	
Temporary and Seasonal			14,932		11,788	
Statewide Benefit Assessment			21,973		21,915	
Payroll Costs		8.6	\$885,640	8.6	\$927,759	

### **Rhode Island Atomic Energy Commission**

		FY	X 2007	FY	Y 2008
	<b>Grade</b>	FTE	Cost	FTE	Cost
Purchased Services					
Training and Educational Services			20,000		20,000
Other Contract Services			2,000		2,000
Total			\$22,000		\$22,000
<b>Total Personnel</b>		8.6	\$907,640	8.6	\$949,759
Distribution by Source of Funds					
General Revenue		7.0	713,440	7.0	739,105
Federal Funds		-	20,000	-	20,000
Other Funds		1.6	174,200	1.6	190,654
Total: All Funds		8.6	\$907,640	8.6	\$949,759

#### **Rhode Island Higher Education Assistance Authority**

		F	FY 2007		Y 2008	
	<b>Grade</b>	FTE	Cost	FTE	Cost	-
Classified						
Deputy Director, RIHEAA	0143 A	1.0	99,268	1.0	102,246	(1)
Asst. Dir. Fin. & Contract Mgmt.	0141 A	1.0	90,866	1.0	93,592	
Programmer Analyst Manager	0138 A	1.0	89,205	1.0	91,881	
Human Resource Analyst II	0133 A	1.0	76,780	1.0	79,063	
Tech Support Analyst II	0132 A	1.0	66,223	1.0	68,144	
Director Program Administration	0131 A	2.0	133,036	2.0	136,996	
Supervising Accountant	0131 A	1.0	71,140	1.0	54,352	
Chief Info / PR Officer	0129 A	1.0	56,990	1.0	58,699	
Programmer Analyst I JAVA	0128 A	1.0	52,557	1.0	56,407	
Collections Manager	0127 A	1.0	44,486	1.0	47,337	
Department Manager	0124 A	5.0	244,667	5.0	255,026	
Senior Accountant	0323 A	1.0	46,871	1.0	48,222	
Assistant Administrative Officer	0121 A	1.0	48,581	1.0	50,008	
Default Prevention/Collections Supervisor	0121 A	1.0	35,247	1.0	37,370	
Information and P/R Officer	0121 A	1.0	35,247	1.0	37,370	
Accountant	0320 A	1.0	34,406	1.0	36,392	
Assistant Business Management Officer	0319 A	1.0	43,540	1.0	44,827	
System Support Tech I	0318 A	1.0	39,286	1.0	40,428	
Default Prevention/Collections Agent I	0316 A	6.0	209,911	6.0	220,186	
Educational Assistant Tech. I	0316 A	1.0	39,799	1.0	41,697	
Senior Telephone Operator	0315 A	1.0	39,224	1.0	41,260	
Stores Keeper	0315 A	1.0	39,224	1.0	40,400	
Electronic Computer Operator	0315 A	1.0	36,389	1.0	37,440	
Educational Assistance Technician	0314 A	6.0	204,672	6.0	218,211	
Principal Preaudit Clerk	0314 A	2.0	78,271	2.0	80,923	
Document Imaging Technician	0313 A	1.0	38,398	1.0	40,103	
Senior Word Processing Typist	0312 A	2.0	70,978	2.0	74,714	
Subtotal		44.0	\$2,065,262	44.0	\$2,133,294	
Unclassified						
Executive Director	0848 A	1.0	147,426	1.0	151,849	(1)
Confidential Stenographic Secretary	0817 A	1.0	45,285	1.0	46,628	
Subtotal		2.0	\$192,711	2.0	\$198,477	

#### **Rhode Island Higher Education Assistance Authority**

		FY 2007		FY 2008		
	Grade	FTE	Cost	FTE	Cost	
Overtime			52,134		109,390	
Turnover			(119,265)		-	
<b>Total Salaries</b>		46.0	\$2,190,842	46.0	\$2,441,161	
Benefits						
Retirement			356,155		436,118	
Medical			416,141		536,283	
FICA			161,044		174,813	
Retiree Health			66,276		84,098	
Payroll Accrual			10,478		11,631	
<b>Total Salaries and Benefits</b>		46.0	\$3,200,936	46.0	\$3,684,104	
Cost Per FTE Position			69,586		80,089	
Statewide Benefit Assessment			81,270		90,939	
Payroll Costs		46.0	\$3,282,206	46.0	\$3,775,043	
Purchased Services						
Legal Services			77,500		102,500	
Management and Consultant Services			5,081,500		5,356,500	
Total			\$5,159,000		\$5,459,000	
<b>Total Personnel</b>		46.0	\$8,441,206	46.0	\$9,234,043	
Distribution by Source of Funds						
General Revenue		7.0	548,845	7.0	592,318	
Federal Funds		36.5	7,666,576	36.5	8,373,209	
Other Funds		2.5	225,785	2.5	268,516	
<b>Total: All Funds</b>		46.0	\$8,441,206	46.0	\$9,234,043	

#### **Rhode Island Historical Preservation and Heritage Commission**

		FY 2007		FY 2008	
	Grade	FTE	Cost	FTE	Cost
Classified					
Supervising Historic Preservation Specialist	0131 A	1.0	70,418	1.0	72,531
Principal HPS (Architectural Historian)	0128 A	3.0	175,184	3.0	178,581
Principal HPS (Archeologist)	0128 A	2.0	122,817	2.0	127,586
Senior HPS (Architectural Historian)	0125 A	1.0	55,434	1.0	57,097
Senior HPS (Grants Manager)	0125 A	1.0	51,668	1.0	55,238
Senior HPS (Architect)	0125 A	1.0	50,814	1.0	52,338
Senior Historic Preservation Specialist	0125 A	2.0	98,352	2.0	102,762
Historic Preservation Specialist	0121 A	1.0	41,622	1.0	42,871
Heritage Commission Aide	0118 A	2.0	81,215	2.0	84,254
Historic Preservation Aide	0116 A	1.0	32,476	1.0	34,085
Fiscal Clerk	0114 A	1.0	36,651	1.0	37,726
Senior Clerk Typist	0109 A	0.6	21,476	0.6	22,119
Subtotal		16.6	\$838,127	16.6	\$867,188
Unclassified					
Executive Director	0835 A	1.0	96,110	1.0	98,952
Subtotal		1.0	\$96,110	1.0	\$98,952
<b>Total Salaries</b>		17.6	\$934,237	17.6	\$966,140
Benefits					
Retirement			172,016		200,668
Medical			206,225		235,964
FICA			72,173		74,613
Retiree Health			28,951		35,073
Payroll Accrual			4,856		5,117
<b>Total Salaries and Benefits</b>		17.6	\$1,418,458	17.6	\$1,517,575
Cost Per FTE Position			80,594		86,226
Temporary and Seasonal			9,200		9,200
Statewide Benefit Assessment			35,501		37,679
Payroll Costs		17.6	\$1,463,159	17.6	\$1,564,454

#### **Rhode Island Historical Preservation and Heritage Commission**

	FY 2007		F	Y 2008	
	Grade	FTE	Cost	FTE	Cost
Purchased Services					
Building and Grounds Maintenance			3,400		2,400
Clerical and Temporary Services			8,500		8,500
Total			11,900		10,900
<b>Total Personnel</b>		17.6	\$1,475,059	17.6	\$1,575,354
Distribution by Source of Funds					
General Revenue		10.0	961,613	10.0	1,068,169
Federal Funds		6.6	436,175	6.6	425,067
Restricted Receipts		1.0	77,271	1.0	82,118
<b>Total: All Funds</b>		17.6	\$1,475,059	17.6	\$1,575,354

#### **Rhode Island Public Telecommunications Authority** WSBE/Channel 36

		FY 2007		F	FY 2008	
	<u>Grade</u>	FTE	Cost	FTE	Cost	
Unclassified						
Administrative Assistant		0.4	11,536	0.4	11,882	
Senior Administrative Aide		1.0	30,900	1.0	31,827	
Office Manager		1.0	51,899	1.0	53,188	
Subtotal		2.4	\$94,335	2.4	\$96,897	
Nonclassified						
President & CEO		1.0	122,222	1.0	125,889	
Director of Finance & Administration		1.0	109,193	1.0	114,171	
Director of Broadcast Operations		1.0	95,107	1.0	97,825	
Program Director		1.0	71,281	1.0	73,419	
Producer/Director		2.0	127,792	2.0	131,277	
Chief Engineer		1.0	83,553	1.0	85,832	
ITV Director		1.0	63,366	1.0	65,267	
Maintenance Engineer		1.0	58,016	1.0	59,598	
TV Engineer		3.0	135,310	3.0	141,174	
Director		1.0	46,449	1.0	47,776	
TV Technician		4.0	149,248	4.0	153,725	
Assistant Traffic Manager		2.0	78,646	2.0	79,061	
Subtotal		19.0	\$1,140,183	19.0	\$1,175,014	
Overtime			36,259		37,347	
Program Reduction		(1.4)	(79,315)	(1) (1.4)	(74,472)	(1)
<b>Total Salaries</b>		20.0	\$1,191,462	20.0	\$1,234,786	
Benefits						
Retirement			212,557		248,708	
Medical			212,002		249,037	
FICA			89,395		92,646	
Retiree Health			35,799		43,471	
Holiday Pay			6,286		6,475	
Payroll Accrual			6,224		6,562	
<b>Total Salaries and Benefits</b>		20.0	\$1,753,725	20.0	\$1,881,685	

#### **Rhode Island Public Telecommunications Authority** WSBE/Channel 36

		FY 2007		FY 2008	
	<u>Grade</u>	FTE	Cost	FTE	Cost
Cost Per FTE Position			87,686		94,084
Statewide Benefit Assessment			43,899		46,700
Payroll Costs		20.0	\$1,797,624	20.0	\$1,928,385
Purchased Services Clerical and Temporary Services Total			12,600 <b>\$12,600</b>		12,600 <b>\$12,600</b>
<b>Total Personnel</b>		20.0	\$1,810,224	20.0	\$1,940,985
<b>Distribution by Source of Funds</b> General Revenue Corporation for Public Broadcasting		11.0 9.0	1,072,715 737,509	11.0 9.0	1,142,329 798,656
Total: All Funds		20.0	\$1,810,224	20.0	\$1,940,985

This page was intentionally left blank.

# **Public Safety**

### Attorney General Agency Summary

	FY 2007		FY	Z <b>2008</b>
	FTE	Cost	FTE	Cost
Distribution by Category				
Unclassified	234.8	13,345,836	234.8	13,939,350
Turnover		(594,075)		(702,623)
<b>Total Salaries</b>	234.8	\$12,751,761	234.8	\$13,236,727
Benefits				
Retirement		2,346,326		2,749,270
Medical		1,932,574		2,248,295
FICA		963,850		1,000,547
Retiree Health		396,372		481,829
Payroll Accrual		66,561		70,552
<b>Total Salaries and Benefits</b>	234.8	\$18,457,444	234.8	\$19,787,220
Cost Per FTE Position		78,609		84,273
Statewide Benefit Assessment		484,567		516,235
Payroll Costs	234.8	\$18,942,011	234.8	\$20,303,455
Purchased Services				
Medical Services		39,100		27,100
Design and Engineering Services		196,740		114,925
Building and Grounds Maintenance		59,500		61,900
Training and Educational Services		77,425		-
Legal Services		3,000		3,000
Management and Consultant Services		1,369,214		1,394,939
Clerical and Temporary Services		73,700		57,900
Total		\$1,818,679		\$1,659,764
<b>Total Personnel</b>	234.8	\$20,760,690	234.8	\$21,963,219

### Attorney General Agency Summary

		FY 2007	FY 2008		
	FTE	Cost	FTE	Cost	
Distribution by Source of Funds					
General Revenue	214.1	18,879,307	214.1	19,940,518	
Federal Funds	13.7	1,176,590	13.7	1,253,809	
Restricted Receipts	7.0	704,793	7.0	768,892	
<b>Total: All Funds</b>	234.8	\$20,760,690	234.8	\$21,963,219	

#### Attorney General Criminal

			FY 2007		Z <b>2008</b>
	<u>Grade</u>	FTE	Cost	FTE	Cost
Unclassified					
Assistant Attorney General	845	1.0	122,829	1.0	131,262
Exec. Asst. for Policy & Prog Rev	843	2.0	239,003	2.0	248,311
Assistant Attorney General	840	5.0	518,667	5.0	535,844
Assistant Attorney General	838	6.0	538,954	6.0	567,431
Staff Attorney V	836	5.0	441,138	5.0	459,378
Director of Investigations	835	1.0	77,251	1.0	79,568
Staff Attorney IV	834	5.0	393,157	5.0	409,172
Staff Attorney III	832	7.0	475,969	7.0	496,153
Staff Attorney II	830	11.0	689,293	11.0	715,714
Project Manager	830	1.0	71,904	1.0	74,061
Staff Attorney I	828	28.0	1,557,576	28.0	1,645,114
Principal Auditor	828	1.0	59,363	1.0	61,144
Senior Investigator (AG)	826	7.0	407,939	7.0	423,951
Senior Legal Assistant	824	4.0	205,683	4.0	215,844
Special Prosecutor Investigator	824	2.0	95,089	2.0	99,513
Sr. Economic Crime Investigator	824	3.0	134,807	3.0	141,894
Investigator	822	1.0	44,593	1.0	45,931
Administrative Assistant	822	2.0	104,451	2.0	107,937
Principal Diversion Screener	822	1.0	45,131	1.0	48,227
Legal Assistant (AG)	820	8.0	365,618	8.0	379,751
Chief Bureau of Criminal Identification	820	1.0	49,532	1.0	51,018
Assistant Clerk/Research	818	2.0	92,372	2.0	95,142
Consumer Investigator	818	0.6	27,880	0.6	28,716
Paralegal Clerk	817	17.6	691,290	17.6	721,467
Case Intake Coordinator	816	3.0	114,878	3.0	120,606
Administrative Aide	815	2.0	73,071	2.0	75,904
Technical Assistant	815	1.0	35,227	1.0	37,952
Family Crisis Aide	814	1.0	39,301	1.0	40,480
Classification Clerk (AG)	814	5.0	174,451	5.0	182,431
Consumer Specialist	814	1.0	37,593	1.0	38,720
Investigator/Clerk	814	5.0	181,129	5.0	186,560
Senior Legal Secretary	813	1.0	39,468	1.0	40,652
Legal Secretary	812	9.0	293,295	9.0	306,647
Principal Clerk Stenographer	811	3.0	92,693	3.0	97,663
Subtotal		153.2	\$8,530,595	153.2	\$8,910,158
Turnover			(484,296)		(593,065)

#### Attorney General Criminal

			FY 2007		Y 2008
	<u>Grade</u>	FTE	Cost	FTE	Cost
<b>Total Salaries</b>		153.2	\$8,046,299	153.2	\$8,317,093
Benefits					
Retirement			1,480,521		1,727,462
Medical			1,224,529		1,415,658
FICA			610,053		630,501
Retiree Health			249,352		301,934
Payroll Accrual			42,151		44,552
<b>Total Salaries and Benefits</b>		153.2	\$11,652,905	153.2	\$12,437,200
Cost Per FTE Position			76,063		81,183
Statewide Benefit Assessment			305,759		324,370
Payroll Costs		153.2	\$11,958,664	153.2	\$12,761,570
Purchased Services					
Medical Services			39,100		27,100
Design and Engineering Services			80,335		30,375
Building and Grounds Maintenance			43,500		45,500
Training and Educational Services			77,425		-
Management and Consultant Services			639,214		663,939
Clerical and Temporary Services			42,500		25,000
Total			\$922,074		\$791,914
<b>Total Personnel</b>		153.2	\$12,880,738	153.2	\$13,553,484
Distribution by Source of Funds					
General Revenue		137.5	11,575,550	137.5	12,118,307
Federal Funds		13.7	1,139,885	13.7	1,253,809
Restricted Receipts		2.0	165,303	2.0	181,368
Total: All Funds		153.2	\$12,880,738	153.2	\$13,553,484

### Attorney General Civil

		FY 2007		FY 2008	
	<u>Grade</u>	FTE	Cost	FTE	Cost
Unclassified					
Assistant Attorney General	845	1.0	126,799	1.0	131,262
Assistant Attorney General	840	2.0	200,800	2.0	207,993
Assistant Attorney General	838	6.0	583,827	6.0	604,311
Staff Attorney V	836	2.0	181,738	2.0	188,340
Staff Attorney IV	834	1.0	78,066	1.0	80,408
Administrative Manager	834	1.0	83,467	1.0	85,971
Staff Attorney III	832	5.0	356,914	5.0	367,621
Staff Attorney II	830	2.0	128,354	2.0	132,204
Staff Attorney I	828	6.0	329,888	6.0	351,098
Sr. Legal Assistant	824	1.0	53,776	1.0	57,546
Office Manager	820	1.0	41,277	1.0	43,497
Senior Administrative Aide	817	2.0	74,149	2.0	77,218
Paralegal Clerk	817	6.0	216,015	6.0	225,658
Administrative Aide	815	3.0	107,263	3.0	111,981
Classification Clerk (AG)	814	1.0	34,078	1.0	36,286
Senior Legal Secretary	813	1.0	31,046	1.0	32,613
Legal Secretary	813	3.0	94,873	3.0	100,070
Chief, Out-County Clerk	811	0.6	20,007	0.6	20,683
Subtotal		44.6	2,742,337	44.6	2,854,760
Turnover			(57,957)		(55,197)
<b>Total Salaries</b>		44.6	\$2,684,380	44.6	\$2,799,563
Benefits					
Retirement			493,926		581,470
Medical			425,571		502,651
FICA			202,704		211,495
Retiree Health			83,188		101,631
Payroll Accrual			13,927		14,793
<b>Total Salaries and Benefits</b>		44.6	\$3,903,696	44.6	\$4,211,603
Cost Per FTE Position			87,527		94,431

### Attorney General Civil

			FY 2007		Y 2008
	<u>Grade</u>	FTE	Cost	FTE	Cost
Statewide Benefit Assessment			102,007		109,182
Payroll Costs		44.6	\$4,005,703	44.6	\$4,320,785
Purchased Services					
Design and Engineering Services			78,750		83,850
Building and Grounds Maintenance			9,500		9,700
Legal Services			3,000		3,000
Management and Consultant Services			730,000		731,000
Clerical and Temporary Services			21,000		22,700
Total			\$842,250		\$850,250
<b>Total Personnel</b>		44.6	\$4,847,953	44.6	\$5,171,035
Distribution by Source of Funds					
General Revenue		39.6	4,308,463	39.6	4,583,511
Restricted Receipts		5.0	539,490	5.0	587,524
Total: All Funds		44.6	\$4,847,953	44.6	\$5,171,035

### Attorney General Bureau of Criminal Identification

		FY 2007		FY 2007 FY 2008			2008
	<u>Grade</u>	FTE	Cost	FTE	Cost		
Unclassified							
Chief of the Office of Investigations	836	1.0	76,102	1.0	80,194		
AFIS Operator/Fingerprint Expert	824	1.0	50,602	1.0	52,120		
Administrative Assistant	822	1.0	51,796	1.0	53,969		
Legal Assistant	820	1.0	39,127	1.0	41,822		
Sr. Administrative Aide	817	1.0	35,507	1.0	37,645		
Classification Clerk (AG)	814	5.0	187,181	5.0	195,210		
Legal Secretary	812	1.0	33,161	1.0	35,254		
Data Entry Operator	812	2.0	63,593	2.0	66,670		
Principal Clerk	811	1.0	31,108	1.0	32,592		
Subtotal		14.0	\$568,177	14.0	\$595,476		
Turnover			(14,204)		(14,887)		
<b>Total Salaries</b>		14.0	\$553,973	14.0	\$580,589		
Benefits							
Retirement			101,931		120,588		
Medical			91,161		106,090		
FICA			42,379		44,415		
Retriee Health			17,167		21,077		
Payroll Accrual			2,877		3,073		
<b>Total Salaries and Benefits</b>		14.0	\$809,488	14.0	\$875,832		
Cost Per FTE Position			57,821		62,559		
Statewide Benefit Assessment			21,051		22,643		
Payroll Costs		14.0	\$830,539	14.0	\$898,475		
Purchased Services							
Design and Engineering Services			36,705		-		
Building and Grounds Maintenance			2,500		2,500		
Clerical and Temporary Services			10,200		10,200		
Miscellaneous Services			-		-		
Total			\$49,405		\$12,700		

# Attorney General Bureau of Criminal Identification

		FY 2007		007 FY 20	
	<u>Grade</u>	FTE	Cost	FTE	Cost
<b>Total Personnel</b>		14.0	\$879,944	14.0	\$911,175
Distribution by Source of Funds					
General Revenue		14.0	843,239	14.0	911,175
Federal Funds		-	36,705	-	-
<b>Total: All Funds</b>		14.0	\$879,944	14.0	\$911,175

# Attorney General General

		FY 2007		F	Y 2008
	<u>Grade</u>	FTE	Cost	FTE	Cost
Unclassified					
Attorney General	535	1.0	99,768	1.0	105,416
Assistant Attorney General	847	1.0	136,673	1.0	141,362
Exec. Asst. for Policy & Prog Rev	843	1.0	113,077	1.0	116,469
Executive Assistant/Chief of Staff	841	1.0	99,507	1.0	102,493
Director of Public Affairs	840	1.0	90,757	1.0	96,176
Director of Policy & Public Affairs	838	1.0	87,843	1.0	97,146
Director of Telecommunications	835	1.0	65,712	1.0	73,663
Public Information Officer	835	1.0	79,373	1.0	83,357
Director of Investigations	835	1.0	84,608	1.0	87,146
Exec. Asst. Comm. & Public Information	835	1.0	86,623	1.0	90,406
Senior Investigator	826	1.0	52,281	1.0	53,849
Senior Legal Assistant	824	1.0	52,053	1.0	53,614
Administrative Officer	822	1.0	43,162	1.0	45,854
Investigator	822	1.0	48,195	1.0	50,524
Research Assistant	822	1.0	40,336	1.0	42,850
Legal Assistant (AG)	820	3.0	131,404	3.0	137,135
Executive Administrative Aide	820	1.0	42,917	1.0	44,641
Systems Analyst	818	1.0	38,306	1.0	40,609
Administrative Aide	815	1.0	41,233	1.0	42,470
Consumer Specialist	814	1.0	33,447	1.0	35,200
Principal Clerk Stenographer	811	1.0	37,452	1.0	38,576
Subtotal		23.0	\$1,504,727	23.0	\$1,578,956
Turnover			(37,618)		(39,474)
<b>Total Salaries</b>		23.0	\$1,467,109	23.0	\$1,539,482
Benefits					
Retirement			269,948		319,750
Medical			191,313		223,896
FICA			108,714		114,136
Retiree Health			46,665		57,187
Payroll Accrual			7,606		8,134
<b>Total Salaries and Benefits</b>		23.0	\$2,091,355	23.0	\$2,262,585

# Attorney General General

		FY 2007		FY 2007 FY 2008	
	<u>Grade</u>	FTE	Cost	FTE	Cost
Cost Per FTE Position			90,928		98,373
Statewide Benefit Assessment			55,750		60,040
Payroll Costs		23.0	\$2,147,105	23.0	\$2,322,625
Purchased Services					
Design and Engineering Services			950		700
Buildings and Grounds Maintenance			4,000		4,200
Total			\$4,950		\$4,900
<b>Total Personnel</b>		23.0	\$2,152,055	23.0	\$2,327,525
<b>Distribution by Source of Funds</b> General Revenue		23.0	2,152,055	23.0	2,327,525
<b>Total: All Funds</b>		23.0	\$2,152,055	23.0	\$2,327,525

# Department of Corrections Agency Summary

	<u> </u>			FY 2008			
	FTE	Cost	FTE	Cost	•		
Distribution by Category							
Classified	1,464.6	78,749,669	1,474.6	87,587,898			
Unclassified	34.0	3,188,907	34.0	3,221,127			
Overtime		19,849,105		14,065,379			
Turnover		(12,898,703)		(9,751,369)			
<b>Total Salaries</b>	1,498.6	\$88,888,978	1,508.6	\$95,123,035			
Benefits							
Retirement		12,722,563		16,843,812			
Medical		16,861,370		20,147,805			
FICA		6,937,782		7,823,665			
Retiree Health		2,369,333		3,048,541			
Contract Stipends		1,605,039		1,605,039			
Holiday Pay		2,254,959		3,089,094			
Payroll Accrual		442,360		425,640			
<b>Total Salaries and Benefits</b>	1,498.6	\$132,082,384	1,508.6	\$148,106,631			
Cost Per FTE Position		88,137		98,175			
Temporary and Seasonal		307,344		553,324			
Unemployment Compensation		33,397		34,399			
Workers Compensation		75,909		86,987			
Statewide Benefit Assessment		2,636,915		3,171,023			
Retroactive Payment				15,794,738	(1		
Payroll Costs	1,498.6	\$135,135,949	1,508.6	\$167,747,102			
Purchased Services							
Medical Services		2,027,246		1,955,917			
Design and Engineering Services		102,823		102,123			
Training and Educational Services		215,998		118,406			
Buildings and Grounds Maintenance		336,802		336,802			
Information Technology		1,253,762		825,322			

# Department of Corrections Agency Summary

		FY 2007	F	Y 2008
	FTE	Cost	FTE	Cost
Legal Services		45,865		34,724
Management and Consultant Services		43,172		29,036
Clerical and Temporary Services		174,720		174,720
Other Contract Services		321,967		298,167
University/College Services		409,137		401,947
Total		\$4,931,492		\$4,277,164
<b>Total Personnel</b>	1,498.6	\$140,067,441	1,508.6	\$172,024,266
Distribution by Source of Funds				
General Revenue	1,445.6	134,323,553	1,457.6	166,653,656
Federal Funds	12.0	3,034,136	10.0	2,479,820
Internal Service Funds	41.0	2,709,752	41.0	2,890,790
Total: All Funds	1,498.6	\$140,067,441	1,508.6	\$172,024,266

# Department of Corrections Central Management

			FY 2007	FY 2008		
	<b>Grade</b>	FTE	Cost	FTE	Cost	
Classified						
Associate Director - Financial Resources	0142 A	1.0	110,196	1.0	113,455	
Chief Inspector	0141 A	1.0	101,683	1.0	104,734	
Interdepartmental Porject Coordinaotr	0139 A	1.0	69,306	1.0	71,385	
Administrator - Financial Management	0137 A	1.0	88,213	1.0	90,800	
Deputy Chief - Legal Services	0137 A	1.0	87,578	1.0	90,110	
Assistant to the Director	0136 A	1.0	83,841	1.0	87,498	
Associate Director - Planning & Research	0136 A	1.0	74,479	1.0	80,990	
Inspector	0136 A	3.0	243,535	3.0	251,310	
Administrator - Physical Resources	0135 A	1.0	82,699	1.0	85,159	
Chief-Recruitment & Training	0135 A	1.0	81,168	1.0	83,525	
Assistant Admin Financial Management	0134 A	1.0	78,534	1.0	80,806	
Assistant Admin Financial Management	0634 A	1.0	82,686	1.0	85,144	
Chief Program & Development	0134 A	1.0	78,016	1.0	80,339	
Senior Legal Counsel	0134 A	2.0	138,350	2.0	144,153	
Principal Planner	0131 A	2.0	111,708	2.0	122,257	
Supervising Accountant	0331 B	1.0	75,946	1.0	78,193	
Chief of Information and Public Records	0139 A	1.0	50,385	1.0	53,569	
Probation and Parole Officer II	0C29 A	2.0	132,732	2.0	140,009	
Assistant Chief Distribution Officer	0128 A	1.0	61,600	1.0	64,373	
Departmental Grievance Coordinator	0128 A	1.0	61,283	1.0	63,122	
Principal Management & Methods Analyst	0128 A	1.0	56,606	1.0	60,590	
Principal Research Technician	0327 A	1.0	52,938	1.0	52,321	
Supervisor - Correctional Officer Training	0627 A	3.0	184,566	3.0	190,949	
<b>Business Mangement Officer</b>	0626 A	1.0	57,706	1.0	61,626	
<b>Business Mangement Officer</b>	0B26 B	1.0	58,298	1.0	60,982	
Chief of Motor Pool & Maintenance	0626 A	1.0	60,257	1.0	64,306	
Fiscal Management Officer	0626 A	2.0	113,018	2.0	121,930	
Senior Planner	0126 A	1.0	44,902	1.0	47,617	
Administrative Officer	0124 A	1.0	49,958	1.0	54,594	
Correctional Investigator I	0624 A	1.0	58,131	1.0	61,046	
Correctional Officer - Training Instructor	0624 A	7.0	375,239	7.0	399,533	
Office Manager	0623 A	1.0	50,061	1.0	52,226	
Senior Research Technician	0323 A	1.0	51,386	1.0	52,898	
Implementation Aide	0122A	1.0	37,886	1.0	42,392	
Assistant Administrator Officer	0121 A	1.0	46,913	1.0	48,311	
Automotive Shp Supervisor (ACI)	0621 A	2.0	97,176	2.0	103,230	
Supervising Pre-Audit Clerk	0621 A	1.0	50,205	1.0	52,842	

### Department of Corrections Central Management

Grade         FTE         Cost         FTE         Cost           Storekeper         0118 A         2.0         88,979         3.0         132,900           Clerk Secretary         0616 A         1.0         33,241         1.0         34,165           Storekeper         0616 A         1.0         33,241         1.0         34,065           Supervisor - Central Mail Services         0616 A         1.0         38,088         1.0         39,732           Data Control Clerk         0115 A         1.0         33,302         1.0         34,974           Data Control Clerk         0615 A         1.0         38,088         1.0         39,732           Data Control Clerk         0615 A         1.0         38,302         1.0         40,974           Data Control Clerk         0614 A         1.0         31,743         1.0         33,254           Motor Equipment Operator         0613 A         2.0         75,268         2.0         76,304           Warehouse Worker         0613 A         1.0         30,597         1.0         31,515           Senior Word Processing Typist         0112 A         2.0         64,041         2.0         67,004           Subtotal				FY 2007	FY	2008
Storekeeper         0617 A         3.0         127,960         3.0         132,900           Clerk Secretary         0616 A         1.0         33,241         1.0         34,165           Clerk Secretary         0616 A         1.0         42,346         1.0         43,597           Data Control Clerk         0115 A         1.0         38,088         1.0         39,732           Data Control Clerk         0115 A         1.0         33,302         1.0         34,974           Data Control Clerk         0615 A         1.0         38,086         1.0         39,643           Information Aide         0615 A         1.0         38,382         1.0         40,035           Fiscal Clerk         0314 A         2.0         75,268         2.0         77,506           Senior Reconciliation Clerk         0613 A         1.0         31,743         1.0         33,254           Motor Equipment Operator         0613 A         1.0         30,597         1.0         31,515           Senior Word Processing Typist         0112 A         2.0         64,041         2.0         67,006           Senior Word Processing Typist         012 A         1.0         34,560         1.0         30,836		<u>Grade</u>	FTE	Cost	FTE	Cost
$\begin{array}{c c c c c c c c c c c c c c c c c c c $	Executive Assistant	0118 A	2.0	86,430	2.0	88,979
$\begin{array}{c c c c c c c c c c c c c c c c c c c $	Storekeeper	0617 A	3.0	127,960	3.0	132,900
Supervisor - Central Mail Services         0616 A         1.0         38,088         1.0         39,732           Data Control Clerk         0115 A         1.0         33,302         1.0         34,974           Data Control Clerk         0615 A         1.0         38,088         1.0         39,643           Information Aide         0615 A         1.0         38,082         1.0         40,035           Fiscal Clerk         0314 A         2.0         75,268         2.0         77,506           Senior Reconciliation Clerk         0613 A         2.0         73,025         2.0         76,304           Warehouse Worker         0613 A         1.0         30,597         1.0         31,515           Senior Word Processing Typist         0112 A         2.0         64,041         2.0         67,006           Senior Word Processing Typist         0612 A         1.0         34,560         1.0         30,836           Unclassified         73.0         \$4,115,775         73.0         \$4,304,817           Unclassified         0         1.0         142,610         1.0         130,655           Locutive Counsel         0839 A         1.0         53,855         1.0         55,460	Clerk Secretary	0616 A	1.0	33,241	1.0	34,165
Data Control Clerk         0115 A         1.0         33,302         1.0         34,974           Data Control Clerk         0615 A         1.0         38,006         1.0         39,643           Information Aide         0615 A         1.0         38,382         1.0         40,035           Fiscal Clerk         0314 A         2.0         75,268         2.0         77,506           Senior Reconciliation Clerk         0613 A         2.0         73,025         2.0         76,304           Warehouse Worker         0613 A         1.0         30,597         1.0         31,515           Senior Word Processing Typist         0112 A         2.0         64,041         2.0         67,006           Senior Word Processing Typist         0612 A         1.0         34,560         1.0         36,047           Reconciliation Clerk         0610 A         1.0         29,602         1.0         30,836           Subtotal         73.0         \$4,115,775         73.0         \$4,304,817           Director - Department of Corrections         0951 U         1.0         142,610         1.0         146,801           Assistant Director - Administration         0844 A         1.0         53,855         1.0         55	Clerk Secretary	B116 A	1.0	42,346	1.0	43,597
$\begin{array}{c c c c c c c c c c c c c c c c c c c $	Supervisor - Central Mail Services	0616 A	1.0	38,088	1.0	39,732
$\begin{array}{c c c c c c c c c c c c c c c c c c c $	Data Control Clerk	0115 A	1.0	33,302	1.0	34,974
Fiscal Clerk       0314 A       2.0       75,268       2.0       77,506         Senior Reconciliation Clerk       0614 A       1.0       31,743       1.0       33,254         Motor Equipment Operator       0613 A       2.0       73,025       2.0       76,304         Warehouse Worker       0613 A       1.0       30,597       1.0       31,515         Senior Word Processing Typist       0112 A       2.0       64,041       2.0       67,006         Senior Word Processing Typist       0612 A       1.0       34,560       1.0       36,047         Reconciliation Clerk       0610 A       1.0       29,602       1.0       30,836         Subtotal       73.0       \$4,115,775       73.0       \$4,304,817         Unclassified       0       1.0       142,610       1.0       146,801         Assistant Director - Administration       0844 A       1.0       126,970       1.0       130,655         Executive Counsel       0839 A       1.0       94,688       1.0       97,829         Confidential Secretary       0819 A       1.0       53,855       1.0       55,460         Subtotal       40       \$418,123       4.0       \$430,745	Data Control Clerk	0615 A	1.0	38,006	1.0	39,643
Senior Reconciliation Clerk $0614$ A $1.0$ $31,743$ $1.0$ $33,254$ Motor Equipment Operator $0613$ A $2.0$ $73,025$ $2.0$ $76,304$ Warehouse Worker $0613$ A $1.0$ $30,597$ $1.0$ $31,515$ Senior Word Processing Typist $0112$ A $2.0$ $64,041$ $2.0$ $67,006$ Senior Word Processing Typist $0612$ A $1.0$ $34,560$ $1.0$ $36,047$ Reconciliation Clerk $0610$ A $1.0$ $29,602$ $1.0$ $30,836$ <b>UnclassifiedUnclassifiedUnclassifiedUnclassifiedUnclassified</b> Oppose 44,10142,610 $1.0$ $146,801$ Assistant Director - Administration $0844$ A $1.0$ $126,970$ $1.0$ $130,655$ Subtotal $00951$ U $1.0$ $142,610$ $1.0$ $146,801$ Assistant Director - Administration $0844$ A $1.0$ $126,970$ $1.0$ $130,655$ Confidential Secretary $0819$ A $1.0$ $53,855$ $1.0$ $55,460$ <b>Subtotal</b> $4.0$ \$ $4418,123$ $4.0$ \$ $430,745$ Overtime $720,551$ $678,231$ TurnoverSubtotal $697,100$ $848,518$ FICA $373,405$ $421,983$ Retirement $775,596$ $905,671$ Medical<	Information Aide	0615 A	1.0	38,382	1.0	40,035
Motor Equipment Operator $0613$ A $2.0$ $73,025$ $2.0$ $76,304$ Warehouse Worker $0613$ A $1.0$ $30,597$ $1.0$ $31,515$ Senior Word Processing Typist $0112$ A $2.0$ $64,041$ $2.0$ $67,006$ Senior Word Processing Typist $0612$ A $1.0$ $34,560$ $1.0$ $36,047$ Reconciliation Clerk $0610$ A $1.0$ $29,602$ $1.0$ $30,836$ <b>UnclassifiedUnclassifiedUnclassifiedUnclassifiedUnclassifiedUnclassified20</b> 73.0 <b>\$4,115,77573.0\$4,304,817UnclassifiedDirector</b> - Administration $0951$ U $1.0$ $142,610$ $1.0$ $146,801$ Assistant Director - Administration $0844$ A $1.0$ $126,970$ $1.0$ $130,655$ <b>Confidential Secretary</b> $0819$ A $1.0$ $53,855$ $1.0$ $55,460$ <b>Subtotal4.0\$418,1234.0\$430,745</b> Overtime $720,551$ $678,231$ Turnover <b>Total Salaries77.0\$4,707,42477.0\$5,030,013Benefits</b> Retirement $775,596$ $905,671$ Medical $697,100$ $848,518$ FICA $373,405$ $421,983$ Retiree Health <td>Fiscal Clerk</td> <td>0314 A</td> <td>2.0</td> <td>75,268</td> <td>2.0</td> <td>77,506</td>	Fiscal Clerk	0314 A	2.0	75,268	2.0	77,506
Warehous Worker $0613$ A $1.0$ $30,597$ $1.0$ $31,515$ Senior Word Processing Typist $0112$ A $2.0$ $64,041$ $2.0$ $67,006$ Senior Word Processing Typist $0612$ A $1.0$ $34,560$ $1.0$ $36,047$ Reconciliation Clerk $0610$ A $1.0$ $29,602$ $1.0$ $30,836$ Subtotal $73.0$ \$4,115,775 $73.0$ \$4,304,817UnclassifiedDirector - Department of Corrections $0951$ U $1.0$ $142,610$ $1.0$ $146,801$ Assistant Director - Administration $0844$ A $1.0$ $126,970$ $1.0$ $130,655$ Executive Counsel $0839$ A $1.0$ $94,688$ $1.0$ $97,829$ Confidential Secretary $0819$ A $1.0$ $53,855$ $1.0$ $55,460$ Subtotal $4.0$ \$418,123 $4.0$ \$430,745Overtime $720,551$ $678,231$ $678,231$ Turnover $(554,858)$ $(391,849)$ Briefing Time $77.0$ \$4,707,424 $77.0$ \$5,030,013Benefits $77.0$ \$4,707,424 $77.0$ \$5,030,013Retirement $775,596$ $905,671$ $905,671$ Medical $697,100$ $8488,518$ $136,040$ $157,694$ Contract Stipends $26,114$ $26,114$ $26,114$ Holiday Pay $8,204$ $7,607$	Senior Reconciliation Clerk	0614 A	1.0	31,743	1.0	33,254
Senior Word Processing Typist         0112 A         2.0         64,041         2.0         67,006           Senior Word Processing Typist         0612 A         1.0         34,560         1.0         36,047           Reconciliation Clerk         0610 A         1.0         29,602         1.0         30,836           Subtotal         73.0         \$4,115,775         73.0         \$4,304,817           Director - Department of Corrections         0951 U         1.0         142,610         1.0         146,801           Assistant Director - Administration         0844 A         1.0         126,970         1.0         130,655           Executive Counsel         0839 A         1.0         94,688         1.0         97,829           Confidential Secretary         0819 A         1.0         53,855         1.0         55,460           Subtotal         4.0         \$418,123         4.0         \$430,745           Overtime         720,551         678,231         (391,849)           Turnover         7,833         8,069         8,069           Briefing Time         77.0         \$4,707,424         77.0         \$5,030,013           Benefits         775,596         905,671         905,671         848	Motor Equipment Operator	0613 A	2.0	73,025	2.0	76,304
Senior Word Processing Typist       0612 A       1.0       34,560       1.0       36,047         Reconciliation Clerk       0610 A       1.0       29,602       1.0       30,836         Subtotal       73.0       \$4,115,775       73.0       \$4,304,817         Unclassified         Director - Department of Corrections       0951 U       1.0       142,610       1.0       146,801         Assistant Director - Administration       0844 A       1.0       126,970       1.0       130,655         Confidential Secretary       0819 A       1.0       94,688       1.0       97,829         Confidential Secretary       0819 A       1.0       53,855       1.0       55,460         Subtotal       4.0       \$418,123       4.0       \$430,745         Overtime       720,551       678,231         Turnover       (554,858)       (391,849)         Briefing Time       77.0       \$5,030,013         Benefits       77,0       \$4,707,424       77.0       \$5,030,013         Retirement       697,100       848,518       843,649       136,040       157,694         FICA       373,405       421,983       82,614       26,114       26,114 <td>Warehouse Worker</td> <td>0613 A</td> <td>1.0</td> <td>30,597</td> <td>1.0</td> <td>31,515</td>	Warehouse Worker	0613 A	1.0	30,597	1.0	31,515
Reconciliation Clerk Subtotal         0610 A         1.0         29,602         1.0         30,836           Subtotal         73.0         \$4,115,775         73.0         \$4,304,817           Unclassified         0         1.0         142,610         1.0         146,801           Director - Department of Corrections         0951 U         1.0         142,610         1.0         146,801           Assistant Director - Administration         0844 A         1.0         126,970         1.0         130,655           Executive Counsel         0839 A         1.0         94,688         1.0         97,829           Confidential Secretary         0819 A         1.0         \$418,123         4.0         \$4430,745           Overtime         720,551         678,231         678,231         1.0         \$5,460           Subtotal         4.0         \$418,123         4.0         \$430,745           Overtime         720,551         678,231         678,231           Turnover         75,396         905,671         678,231           Briefing Time         77.0         \$4,707,424         77.0         \$5,030,013           Benefits         373,405         421,983         373,405         421,983 <td>Senior Word Processing Typist</td> <td>0112 A</td> <td>2.0</td> <td>64,041</td> <td>2.0</td> <td>67,006</td>	Senior Word Processing Typist	0112 A	2.0	64,041	2.0	67,006
Subtotal         73.0         \$4,115,775         73.0         \$4,304,817           Unclassified          10         142,610         1.0         146,801           Assistant Director - Administration         0844 A         1.0         126,970         1.0         130,655           Executive Counsel         0839 A         1.0         94,688         1.0         97,829           Confidential Secretary         0819 A         1.0         53,855         1.0         \$55,460           Subtotal         4.0         \$418,123         4.0         \$430,745           Overtime         720,551         678,231         (391,849)           Turnover         (554,858)         (391,849)         8,069           Briefing Time         77.0         \$4,707,424         77.0         \$5,030,013           Benefits         775,596         905,671         \$48,518           Retirement         775,596         905,671         \$42,1983           Retiree Health         373,405         421,983         \$421,983           FICA         373,405         421,983         \$421,983           Retiree Health         136,040         157,694         26,114           Contract Stipends         8,204	Senior Word Processing Typist	0612 A	1.0	34,560	1.0	36,047
Unclassified         1.0         142,610         1.0         146,801           Assistant Director - Administration         0844 A         1.0         126,970         1.0         130,655           Executive Counsel         0839 A         1.0         94,688         1.0         97,829           Confidential Secretary         0819 A         1.0         53,855         1.0         55,460           Subtotal         4.0         \$418,123         4.0         \$430,745           Overtime         720,551         678,231         (391,849)           Turnover         (554,858)         (391,849)         8,069           Total Salaries         77.0         \$4,707,424         77.0         \$5,030,013           Benefits         8         697,100         848,518           FICA         373,405         421,983         421,983           Retirement         775,596         905,671           Medical         697,100         848,518           FICA         373,405         421,983           Retiree Health         136,040         157,694           Contract Stipends         26,114         26,114	Reconciliation Clerk	0610 A	1.0	29,602	1.0	30,836
Director - Department of Corrections       0951 U       1.0       142,610       1.0       146,801         Assistant Director - Administration       0844 A       1.0       126,970       1.0       130,655         Executive Counsel       0839 A       1.0       94,688       1.0       97,829         Confidential Secretary       0819 A       1.0       53,855       1.0       55,460         Subtotal       4.0       \$418,123       4.0       \$430,745         Overtime       720,551       678,231       (391,849)         Turnover       (554,858)       (391,849)       8,069         Briefing Time       77.0       \$4,707,424       77.0       \$5,030,013         Benefits       775,596       905,671       848,518         FICA       373,405       421,983       848,518         FICA       373,405       421,983       136,040       157,694         Contract Stipends       26,114       26,114       26,114       26,114	Subtotal		73.0	\$4,115,775	73.0	\$4,304,817
Director - Department of Corrections       0951 U       1.0       142,610       1.0       146,801         Assistant Director - Administration       0844 A       1.0       126,970       1.0       130,655         Executive Counsel       0839 A       1.0       94,688       1.0       97,829         Confidential Secretary       0819 A       1.0       53,855       1.0       55,460         Subtotal       4.0       \$418,123       4.0       \$430,745         Overtime       720,551       678,231       (391,849)         Turnover       (554,858)       (391,849)       8,069         Briefing Time       77.0       \$4,707,424       77.0       \$5,030,013         Benefits       775,596       905,671       848,518         FICA       373,405       421,983       848,518         FICA       373,405       421,983       136,040       157,694         Contract Stipends       26,114       26,114       26,114       26,114	Unclassified					
Assistant Director - Administration       0844 A       1.0       126,970       1.0       130,655         Executive Counsel       0839 A       1.0       94,688       1.0       97,829         Confidential Secretary       0819 A       1.0       53,855       1.0       55,460         Subtotal       4.0       \$418,123       4.0       \$430,745         Overtime       720,551       678,231         Turnover       (554,858)       (391,849)         Briefing Time       77.0       \$4,707,424       77.0       \$5,030,013         Benefits       77.0       \$4,707,424       77.0       \$5,030,013         Benefits       775,596       905,671         Medical       697,100       848,518         FICA       373,405       421,983         Retiree Health       136,040       157,694         Contract Stipends       26,114       26,114         Holiday Pay       8,204       7,607		0951 U	1.0	142 610	1.0	146 801
Executive Counsel       0839 A       1.0       94,688       1.0       97,829         Confidential Secretary       0819 A       1.0       53,855       1.0       55,460         Subtotal       4.0       \$418,123       4.0       \$430,745         Overtime       720,551       678,231         Turnover       (554,858)       (391,849)         Briefing Time       7.833       8,069         Total Salaries       77.0       \$4,707,424       77.0       \$5,030,013         Benefits       775,596       905,671       Medical       697,100       848,518         FICA       373,405       421,983       136,040       157,694       26,114         Holiday Pay       8,204       7,607       26,114       26,114       26,114	-			,		
Confidential Secretary       0819 A       1.0       53,855       1.0       55,460         Subtotal       4.0       \$418,123       4.0       \$430,745         Overtime       720,551       678,231       (391,849)         Turnover       733       8,069         Total Salaries       77.0       \$4,707,424       77.0       \$5,030,013         Benefits       775,596       905,671       848,518         FICA       770,0       \$43,73,405       421,983       848,518         FICA       373,405       421,983       136,040       157,694       26,114       26,114         Holiday Pay       8,204       7,607				,		
Subtotal         4.0         \$418,123         4.0         \$430,745           Overtime Turnover Briefing Time         720,551         678,231           Turnover         (554,858)         (391,849)           Briefing Time         77.0         \$4,707,424         77.0         \$5,030,013           Benefits         77.0         \$4,707,424         77.0         \$5,030,013           Benefits         775,596         905,671         848,518         773,405         421,983           FICA         373,405         421,983         8,204         157,694         26,114         26				,		
Turnover Briefing Time(554,858) 7,833(391,849) 8,069Total Salaries77.0\$4,707,42477.0\$5,030,013Benefits Retirement Medical FICA Retiree Health Contract Stipends775,596 905,671 	•			,		
Turnover Briefing Time(554,858) 7,833(391,849) 8,069Total Salaries77.0\$4,707,42477.0\$5,030,013Benefits Retirement Medical FICA Retiree Health Contract Stipends775,596 697,100 848,518 136,040 26,114905,671 421,983 136,040 26,114Holiday Pay8,2047,607	Overtime			720 551		678 231
Briefing Time       7,833       8,069         Total Salaries       77.0       \$4,707,424       77.0       \$5,030,013         Benefits       775,596       905,671         Medical       697,100       848,518         FICA       373,405       421,983         Retiree Health       136,040       157,694         Contract Stipends       26,114       26,114				,		
Benefits         775,596         905,671           Retirement         775,596         905,671           Medical         697,100         848,518           FICA         373,405         421,983           Retiree Health         136,040         157,694           Contract Stipends         26,114         26,114           Holiday Pay         8,204         7,607						
Retirement       775,596       905,671         Medical       697,100       848,518         FICA       373,405       421,983         Retiree Health       136,040       157,694         Contract Stipends       26,114       26,114	<b>Total Salaries</b>		77.0	\$4,707,424	77.0	\$5,030,013
Medical       697,100       848,518         FICA       373,405       421,983         Retiree Health       136,040       157,694         Contract Stipends       26,114       26,114	Benefits					
Medical       697,100       848,518         FICA       373,405       421,983         Retiree Health       136,040       157,694         Contract Stipends       26,114       26,114	Retirement			775,596		905,671
Retiree Health         136,040         157,694           Contract Stipends         26,114         26,114           Holiday Pay         8,204         7,607	Medical			697,100		848,518
Contract Stipends         26,114         26,114           Holiday Pay         8,204         7,607	FICA			373,405		421,983
Holiday Pay 8,204 7,607	Retiree Health			136,040		157,694
• •	Contract Stipends			26,114		
• •	Holiday Pay			8,204		7,607

# Department of Corrections Central Management

		FY 2007		F	Y 2008	
	<u>Grade</u>	FTE	Cost	FTE	Cost	-
<b>Total Salaries and Benefits</b>		77.0	\$6,754,051	77.0	\$7,431,289	
Cost Per FTE Position			87,715		96,510	
Temporary and Seasonal			288,000		533,400	
Statewide Benefit Assessment			160,692		171,712	
Retroactive Payment			-		119,371	(1)
Payroll Costs		77.0	7,202,743	77.0	8,255,772	
Purchased Services						
Medical Services			89,507		158,546	
Training and Educational Services			1,320		2,640	
Information Technology			959,082		785,982	
Legal Services			45,865		34,724	
Management and Consultant Services			41,152		27,016	
Clerical and Temporary Services			74,118		74,118	
Other Contract Services			13,009		9,209	
Total			1,224,053		1,092,235	
<b>Total Personnel</b>		77.0	\$8,426,796	77.0	\$9,348,007	
Distribution by Source of Funds						
General Revenue		74.0	8,122,800	74.0	9,055,358	
Federal Funds		3.0	303,996	3.0	292,649	
<b>Total: All Funds</b>		77.0	\$8,426,796	77.0	\$9,348,007	

#### Department of Corrections Parole Board

		FY 2007		FY 2007 FY 2008		
	<u>Grade</u>	FTE	Cost	FTE	Cost	
Classified						
Executive Secretary	0034 C	1.0	85,586	1.0	88,144	
Special Projects Coordinator	0827 A	1.0	64,433	1.0	66,791	
Field Investigator	0120 A	3.0	138,481	3.0	142,566	
System Support Technician I	0318 A	1.0	38,684	1.0	40,183	
Data Control Clerk	0315 A	2.0	70,433	2.0	72,486	
Principal Clerk Typist	0312 A	1.0	30,591	1.0	32,350	
Senior Word Processing Typist	0312 A	2.0	64,618	2.0	66,862	
Subtotal		11.0	\$492,826	11.0	\$509,382	
Unclassified						
Chairperson - Parole Board	0841 A	1.0	104,246	1.0	107,373	
Member - Parole Board	0810 F	-	116,049	-	119,735	
Subtotal		1.0	220,295	1.0	227,108	
Turnover			(14,052)		(16,449)	
<b>Total Salaries</b>		12.0	\$699,069	12.0	\$720,041	
Benefits						
Retirement			96,414		112,098	
Medical			110,634		134,734	
FICA			53,861		55,477	
Retiree Health			21,664		26,138	
Payoll Accrual			3,474		3,630	
<b>Total Salaries and Benefits</b>		12.0	\$985,116	12.0	\$1,052,118	
Cost Per FTE Position			82,093		87,677	
Temporary and Seasonal			19,344		19,924	
Statewide Benefit Assessment			26,565		28,082	
Payroll Costs		12.0	\$1,031,025	12.0	\$1,100,124	

#### Department of Corrections Parole Board

			FY 2007	F	Y 2008
	<b>Grade</b>	FTE	Cost	FTE	Cost
Purchased Services					
Medical Services			41,900		41,900
Training and Educational Services			3,010		3,010
Information Technology			68,680		39,340
Clerical and Temporary Services			8,746		8,746
Other Contract Services			32,967		32,967
Total			\$155,303		\$125,963
<b>Total Personnel</b>		12.0	\$1,186,328	12.0	\$1,226,087
Distribution by Source of Funds					
General Revenue		12.0	1,153,361	12.0	1,193,120
Federal Funds		-	32,967	-	32,967
<b>Total: All Funds</b>		12.0	\$1,186,328	12.0	\$1,226,087

		FY 2007			FY	2008	
	<u>Grade</u>	FTE	Cost		FTE	Cost	-
Classified							
Physician Extender	0659 A	2.0	159,793	(3)	2.0	170,923	(3)
Correctional Officer - Hosp. Supervisor	0655 A	3.0	233,506		3.0	244,943	
Medical Program Director	0154 A	1.0	146,784		1.0	151,098	
Correctional Officer - Hospital II	0651 A	38.0	2,715,507	(3)	38.0	2,816,889	(3)
Chief of Dental Services	0144 A	1.0	118,225		1.0	121,699	
Clinical Director - Psychologist	0141 A	1.0	101,131		1.0	104,508	
Associate Director - Classification Services	0140 A	1.0	99,833		1.0	102,804	
Deputy Warden	0140 A	11.0	996,057		12.0	1,115,692	(2)
Director - General Nursing Services	0140 A	1.0	100,082		1.0	103,054	
Physician II	0740 A	5.0	620,036		5.0	638,330	
Assoc. Director - Maintenance	0139 A	1.0	94,029		1.0	96,798	
Assoc. Director - Healthcare Services	0139 A	1.0	95,268		1.0	98,095	
Clinical Dental Services Coordinator	0138 A	1.0	93,516		1.0	96,791	
Special Education Director	0837 A	1.0	90,567		1.0	93,165	
Associate Director - Education Services	0136 A	1.0	85,501		1.0	87,999	
Associate Director - Food Services	0134 A	1.0	79,693		1.0	82,016	
Chief - Program Development	0134 A	1.0	69,964		1.0	72,039	
Professional Services Coordinator	0134 A	2.0	141,644		3.0	220,576	(2)
State Buildings & Grounds Coordinator	0134 A	1.0	79,556		1.0	81,928	
Principal Public Health Promotion Spec.	0133 A	1.0	70,251		1.0	74,719	
Counseling Services Coordinator	0132 A	1.0	77,118		1.0	79,390	
Substance Abuse Coordinator	0132 A	1.0	74,303		1.0	76,498	
Public Health Education Specialist	0131 A	4.0	278,712		4.0	256,402	
Correctional Officer - Captain	0630 A	22.0	1,570,222		22.0	1,624,275	
Environmental Health Coordinator	0330 A	1.0	59,297		1.0	58,615	
Intake Services Coordinator	0130 A	1.0	68,794		1.0	70,824	
Supervising Clinical Psychologist	0129 A	1.0	81,748		1.0	75,535	
Chief - Construction & Maintenance	0128 A	1.0	54,764		1.0	56,407	
Correctional Investigator II	0628 A	1.0	62,524		1.0	65,360	
Project Manager	0128 A	1.0	63,539		1.0	65,378	
Records & ID Officer - Captain	0628 A	2.0	126,244		2.0	131,655	
Work Rehabilitation Program Supervisor	0628 A	2.0	123,199		2.0	127,820	
Adult Counselor	0J27 A	27.0	1,737,205		27.0	1,631,434	
Clincial Psychologist	0327 J	3.0	223,300		3.0	206,947	
Clinical Social Worker	0327 J	11.0	682,682	(3)	11.0	660,322	(3)
Parole Coordinator	0C27 A	1.0	57,966		1.0	61,643	

		FY 2007			FY	Y 2008	
	Grade	FTE	Cost		FTE	Cost	-
Supervisor - Food Services	0627 A	2.0	122,893		2.0	126,558	_
Business Management Officer	0626 A	1.0	63,778		1.0	65,626	
Chief - Motor Pool & Maintenance	0626 A	1.0	61,605		1.0	63,453	
Classification Counselor	0J26 A	4.0	293,397		4.0	271,011	
Correctional Officer - Lieutenant	0626 A	65.0	4,011,157		65.0	4,165,811	
Security Specialist	0626 A	5.0	300,311		6.0	375,367	(2)
Correctional Investigator I	0624 A	8.0	445,630		8.0	467,537	
Correctional Officer - Hospital	0624 A	15.0	826,278	(3)	15.0	853,833	(3)
Correctional Officer - Steward	0624 A	23.0	1,283,671		23.0	1,345,235	
Maintenance Superintendant	0624 A	3.0	164,978		3.0	172,459	
Records & ID Officer - Lieutenant	0624 A	7.0	386,375		7.0	408,361	
Office Manager	0623 A	2.0	103,170		2.0	107,114	
Senior Accountant	0623 A	1.0	40,867		1.0	44,532	
Implementation Aide	0322 A	1.0	50,232		1.0	51,369	
Plumber Supervisor	0322 G	1.0	44,396		1.0	45,728	
Assistant Administrator Officer	0621 A	1.0	49,583		1.0	53,351	
Correctional Officer	0621 A	810.6	40,554,936		816.6	47,970,968	(4)
Building Maintenance Supervisor	0320 A	4.0	174,791		4.0	179,846	
Carpenter Supervisor	0320 A	1.0	36,720		1.0	38,691	
Librarian	0620 A	3.0	133,263		3.0	139,704	
Locksmith II	0320 A	2.0	91,605		2.0	94,318	
Senior X-Ray Technician	0620 A	1.0	47,283		1.0	48,553	
Asst. Business Management Officer	0619 A	1.0	44,173		1.0	46,163	
Electrician	0318 G	4.0	144,987		4.0	152,249	
Executive Assistant	0118 A	8.0	314,131		8.0	326,495	
Fire Safety Technician	0318 A	2.0	76,872		2.0	80,459	
Landscape Technician	0318 A	1.0	43,492		1.0	44,796	
Plumber	0318 G	3.0	109,101		3.0	112,374	
Senior Teller	0618 A	1.0	42,926		1.0	44,859	
Building Systems Technician	0317 A	2.0	80,712		2.0	83,133	
Licensed Steamfitter	0317 G	2.0	66,975		2.0	70,792	
Storekeeper	0617 A	2.0	83,358		2.0	87,109	
Clerk Secretary	0316 A	2.0	82,053		2.0	85,747	
Pharmacy Aide	0616 A	1.0	40,720		1.0	42,554	
Senior Maintenance Technician	0316 G	14.0	499,311		14.0	514,762	
Data Control Clerk	0615 A	7.0	263,789		7.0	275,029	
Information Aide	0615 A	1.0	34,928		1.0	37,060	
Medcial Records Clerical Supervisor	0615 A	1.0	41,388		1.0	42,621	

FY 2007 F			FY 2008		
<b>Grade</b>	FTE	Cost	FTE	Cost	
0614 A	3.0	114,514	3.0	119,877	
0314 A	2.0	70,765	2.0	74,499	
0112 A	3.0	93,173	3.0	96,786	
0312 A	2.0	62,679	2.0	65,061	
0612 A	5.0	163,533	6.0	201,692	(2)
0611 A	5.0	175,090	5.0	183,141	
0610 A	1.0	32,452	1.0	34,389	
0610 A	1.0	29,602	1.0	30,836	
0608 A	1.0	29,301	1.0	31,037	
0607 A	1.0	28,218	1.0	29,025	
	1,192.6	\$63,587,722	1,202.6	\$71,824,541	
0844 A	1.0	112,148	1.0	117,980	
0844 A	1.0	129,851	1.0	133,696	
0844 A	2.0	105,773	2.0	108,898	
0815 F	6.0	670,969	6.0	697,164	
0002 A	1.0	103,655	1.0	95,936	
0002 A	1.0	76,298	1.0	83,851	
0001 U	12.0	932,074	12.0	934,361	
0001 U	1.0	89,151	1.0	82,497	
0001 U	2.0	172,698	2.0	159,390	
0001 U	2.0	157,872	2.0	149,501	
	29.0	\$2,550,489	29.0	\$2,563,274	
		17,023,410		10,937,454	
		(11,065,512)		(8,379,318)	
		1,650,691		1,943,604	
	1,221.6	\$73,746,800	1,231.6	\$78,889,555	
		10,143,950		13,755,837	
		1,553,461		1,553,461	
	0614 A 0314 A 0314 A 0312 A 0612 A 0612 A 0610 A 0610 A 0608 A 0607 A 0607 A 0844 A 0844 A 0844 A 0845 F 0002 A 0002 A 0002 A 0001 U 0001 U	$\begin{array}{c ccccc} \hline 0614 & A & 3.0 \\ \hline 0314 & A & 2.0 \\ \hline 0112 & A & 3.0 \\ \hline 0312 & A & 2.0 \\ \hline 0612 & A & 5.0 \\ \hline 0612 & A & 5.0 \\ \hline 0611 & A & 5.0 \\ \hline 0610 & A & 1.0 \\ \hline 0610 & A & 1.0 \\ \hline 0607 & A & 1.0 \\ \hline 0844 & A & 2.0 \\ \hline 0844 & A & 2.0 \\ \hline 0844 & A & 1.0 \\ \hline 0845 & F & 6.0 \\ \hline 0002 & A & 1.0 \\ \hline 0001 & U & 12.0 \\ \hline 0001 & U & 1.0 \\ \hline 0001 & U & 2.0 \\ \hline 0001 & U & 2.0 \\ \hline 29.0 \\ \hline \end{array}$	$\begin{array}{c ccccccccccccccccccccccccccccccccccc$	$\begin{array}{c ccccccccccccccccccccccccccccccccccc$	$\begin{array}{c ccccccccccccccccccccccccccccccccccc$

		FY 2007		2007 FY 2008		
	<u>Grade</u>	FTE	Cost	FTE	Cost	-
Holiday Pay			2,155,470		2,996,638	
Payroll Accrual			363,536		338,796	
<b>Total Salaries and Benefits</b>		1,221.6	\$109,936,836	1,231.6	\$123,607,463	
Cost Per FTE Position			89,994		100,363	
Workers' Compensation			75,909		86,987	
Statewide Benefit Assessment			2,088,973		2,574,726	
Retroactive Payment			-		15,620,809	(1)
Payroll Costs		1,221.6	\$112,101,718	1,231.6	\$141,889,985	
Purchased Services						
Medical Services			1,895,839		1,755,471	
Design and Engineering Services			99,932		99,232	
Training and Educational Services			209,668		112,756	
Buildings and Grounds Maintenance			245,612		245,612	
Information Technology			56,000		-	
Management and Consultant Services			2,020		2,020	
Clerical and Temporary Services			87,792		87,792	
Other Contract Services			78,459		78,459	
University/College Services			354,192		347,002	
Total			\$3,029,514		\$2,728,344	
<b>Total Personnel</b>		1,221.6	\$115,131,232	1,231.6	\$144,618,329	
Distribution by Source of Funds						
General Revenue		1,216.6	113,017,951	1,226.6	142,661,639	
Federal Funds		5.0	2,113,281	5.0	1,956,690	
Total: All Funds		1,221.6	\$115,131,232	1,231.6	\$144,618,329	

### Department of Corrections Community Corrections

GradeFTECostFTECostClassifiedAssociate Director - Community Corr.0141 A1.0102,0491.0105,636Administrator - Community Confinement0139 A1.093,4521.096,221Assistant Administrator - Probation & Parole0138 A2.0184,0512.0189,517Home Confinement Coordinator0133 A1.074,0571.076,245Probation & Parole Supervisor0C33 A9.0738,2229.0768,468Deputy Compact Administrator0C31 A1.078,7531.080,994Probation & Parole Officer III0C31 A6.0464,8936.0478,626
Associate Director - Community Corr.0141 A1.0102,0491.0105,636Administrator - Community Confinement0139 A1.093,4521.096,221Assistant Administrator - Probation & Parole0138 A2.0184,0512.0189,517Home Confinement Coordinator0133 A1.074,0571.076,245Probation & Parole Supervisor0C33 A9.0738,2229.0768,468Deputy Compact Administrator0C31 A1.078,7531.080,994
Administrator - Community Confinement0139 A1.093,4521.096,221Assistant Administrator - Probation & Parole0138 A2.0184,0512.0189,517Home Confinement Coordinator0133 A1.074,0571.076,245Probation & Parole Supervisor0C33 A9.0738,2229.0768,468Deputy Compact Administrator0C31 A1.078,7531.080,994
Assistant Administrator - Probation & Parole0138 A2.0184,0512.0189,517Home Confinement Coordinator0133 A1.074,0571.076,245Probation & Parole Supervisor0C33 A9.0738,2229.0768,468Deputy Compact Administrator0C31 A1.078,7531.080,994
Home Confinement Coordinator0133 A1.074,0571.076,245Probation & Parole Supervisor0C33 A9.0738,2229.0768,468Deputy Compact Administrator0C31 A1.078,7531.080,994
Probation & Parole Supervisor         0C33 A         9.0         738,222         9.0         768,468           Deputy Compact Administrator         0C31 A         1.0         78,753         1.0         80,994
Deputy Compact Administrator         0C31 A         1.0         78,753         1.0         80,994
Drobation & Darole Officer III $0C31 \land 60 \land 464 \ 902 \land 60 \land 479 \ 626$
Internship/Volunteer Coorinator 0C29 A 1.0 70,807 1.0 72,925
Probation & Parole Officer II         0C29 A         54.0         3,547,124         54.0         3,692,517
Community Program Counselor         0J27 A         6.0         407,975         6.0         381,695
Probation & Parole Officer I0C27 A24.01,277,17624.01,345,198
Correctional Officer         0621 A         6.0         313,039         6.0         326,982
Executive Assistant0318 A1.034,0651.035,626
Probation & Parole Aide0318 A13.0505,91813.0532,564
Clerk Secretary         0316 A         1.0         35,827         1.0         36,931
Data Control Clerk0315 A1.038,3891.039,966
Fiscal Clerk0314 A1.039,4601.040,633
Senior Word Processing Typist         0312 A         17.0         540,584         17.0         561,265
Senior Word Processing Typist         0612 A         1.0         37,996         1.0         39,438
Subtotal 147.0 \$8,583,837 147.0 \$8,901,447
Overtime 307,441 354,666
Turnover (804,386) (470,945)
Briefing Time         26,341         27,132
Total Salaries147.0\$8,113,233147.0\$8,812,300
Benefits
Retirement 1,437,080 1,756,840
Medical 1,420,620 1,712,222
FICA 627,478 681,163
Retiree Health         245,311         311,488
Contract Stipends7,2687,268

# Department of Corrections Community Corrections

			FY 2007	FY 2008		
	<u>Grade</u>	FTE	Cost	FTE	Cost	
Holiday Pay			16,868		15,641	
Payroll Accrual			37,487		41,456	
<b>Total Salaries and Benefits</b>		147.0	\$11,905,345	147.0	\$13,338,378	
Cost Per FTE Position			80,989		90,737	
Statewide Benefit Assessment			296,110		328,239	
Retroactive Payment					54,558	
Payroll Costs		147.0	\$12,201,455	147.0	\$13,721,175	
Purchased Services						
Training and Educational Services			2,000		-	
Information Technology			170,000		-	
Other Contract Services			184,933		164,933	
University and College Services			54,945		54,945	
Total			\$411,878		\$219,878	
<b>Total Personnel</b>		147.0	\$12,613,333	147.0	\$13,941,053	
Distribution by Source of Funds						
General Revenue		143.0	12,029,441	145.0	13,743,539	
Federal Funds		4.0	583,892	2.0	197,514	
<b>Total: All Funds</b>		147.0	\$12,613,333	147.0	\$13,941,053	

### Department of Corrections Internal Service Programs

		FY 2007		FY 2008		
	<u>Grade</u>	FTE	Cost	FTE	Cost	
Classified						
Associate Director - Industries	0137 A	1.0	80,736	1.0	83,158	
Chief Distribution Officer	0831 A	1.0	63,943	1.0	63,891	
Chief of Administrative Services	0130 A	1.0	68,111	1.0	71,482	
Industries General Supervisor	0628 A	3.0	182,424	3.0	188,646	
<b>Business Management Officer</b>	0026 B	1.0	65,704	1.0	67,621	
Marketing/Sales Manager	0626 A	1.0	58,903	1.0	62,024	
Manager Food Processing Plant	0323 A	1.0	52,241	1.0	53,785	
Office Manager	0623 A	1.0	51,446	1.0	53,758	
Printing Shop Supervisor	0623 A	2.0	102,977	2.0	107,507	
Auto Body Shop Supervisor	0622 A	1.0	49,698	1.0	51,747	
Furniture/Upholstery Shop Supvr.	0622 A	3.0	145,261	3.0	151,708	
Graphic Make Ready Supervisor	0622 A	1.0	49,642	1.0	51,747	
Horticulture Shop Supervisor	0622 A	2.0	98,305	2.0	102,728	
Paint & Janitorial Shop Supervisor	0622 A	1.0	49,726	1.0	51,747	
Garment Shop Supervisor	0621 A	1.0	45,603	1.0	46,925	
Janitorial Services Supervisor	0621 A	2.0	86,553	2.0	92,635	
Accountant	0620 A	1.0	47,425	1.0	48,839	
Metal Stamp Shop Supervisor	0619 A	1.0	92,146	1.0	94,910	
Senior Inspector	0318 A	1.0	37,323	1.0	40,013	
Storekeeper	0617 A	1.0	41,679	1.0	43,555	
Warehouse Supervisor	0315 A	1.0	42,110	1.0	43,374	
Information Aide	0615 A	1.0	38,578	1.0	40,234	
Storekeeper	0315 A	1.0	40,058	1.0	41,260	
Fiscal Clerk	0314 A	2.0	71,407	2.0	73,907	
Motor Equipment Operator	0613 A	1.0	37,616	1.0	39,306	
Warehouse Worker	0313 A	6.0	199,236	6.0	208,038	
Senior Word Processing Typist	0312 A	1.0	36,922	1.0	38,305	
Senior Clerk Typist	0309 A	1.0	33,736	1.0	34,861	
Subtotal		41.0	\$1,969,509	41.0	\$2,047,711	
Overtime			112,838		116,223	
Turnover			(459,895)		(492,808)	
<b>Total Salaries</b>		41.0	\$1,622,452	41.0	\$1,671,126	

### Department of Corrections Internal Service Programs

		FY 2007		FY 2008		
	<u>Grade</u>	FTE	Cost	FTE	Cost	
Benefits						
Retirement			269,523		313,366	
Medical			334,853		408,796	
FICA			117,210		120,726	
Retiree Health			56,690		67,896	
Contract Stipends			18,196		18,196	
Holiday Pay			74,417		69,208	
Payroll Accural			7,695		8,069	
<b>Total Salaries and Benefits</b>		41.0	\$2,501,036	41.0	\$2,677,383	
Cost Per FTE Position			61,001		65,302	
Unemployment Compensation			33,397		34,399	
Statewide Benefit Assessment			64,575		68,264	
Payroll Costs		41.0	\$2,599,008	41.0	\$2,780,046	
Purchased Services						
Design and Engineering Services			2,891		2,891	
Buildings and Grounds Maintenance			91,190		91,190	
Clerical and Temporary Services			4,064		4,064	
Other Contract Services			12,599		12,599	
Total			\$110,744		\$110,744	
<b>Total Personnel</b>		41.0	\$2,709,752	41.0	\$2,890,790	
Distribution by Source of Funds						
Internal Service Funds		41.0	2,709,752	41.0	2,890,790	
<b>Total: All Funds</b>		41.0	\$2,709,752	41.0	\$2,890,790	

# Judicial Department Agency Summary

	FY 2007		FY 2008		
	FTE	Cost	FTE	Cost	
Distribution by Category					
Classified	19.5	1,003,935	19.5	1,037,743	
Unclassified	713.0	45,041,243	709.0	46,291,401	
Overtime		289,712		267,893	
Turnover		(1,573,799)		(1,312,630)	
Total Salaries	732.5	\$44,761,091	728.5	\$46,284,407	
Benefits					
Retirement		8,875,777		9,733,516	
Medical		7,285,766		8,623,129	
FICA		3,141,792		3,232,660	
Retiree Health		1,320,905		1,568,258	
Payroll Accrual		174,382		188,529	
<b>Total Salaries and Benefits</b>	732.5	\$65,559,713	728.5	\$69,630,499	
Cost Per FTE Position		89,501		95,581	
Statewide Benefit Assessment		1,653,005		1,754,203	
Payroll Costs	732.5	\$67,212,718	728.5	\$71,384,702	
Purchased Services					
Medical Services		20,000		20,000	
Design and Engineering Services		642,623		295,000	
Training and Educational Services		42,095		46,702	
Building and Grounds Maintenance		751,266		860,000	
Legal Services		3,038,061		3,116,989	
Clerical and Temporary Services		2,053,809		1,335,797	
Total		\$6,547,854		\$5,674,488	
<b>Total Personnel</b>	732.5	\$73,760,572	728.5	\$77,059,190	

# Judicial Department Agency Summary

		FY 2007	F	Y 2008
	FTE	Cost	FTE	Cost
Distribution by Source of Funds				
General Revenue	664.3	64,437,234	665.3	68,618,336
Federal Funds	7.6	2,595,876	2.6	1,384,052
Restricted Receipts	60.6	6,727,462	60.6	7,056,802
<b>Total: All Funds</b>	732.5	\$73,760,572	728.5	\$77,059,190

### Judicial Department Supreme Court

		FY 2007		FY	2008
	Grade	FTE	Cost	FTE	Cost
Classified					
Assistant Building & Grounds Officer	324	5.0	243,262	5.0	251,646
Building Maintenance Supervisor	318G	1.0	39,436	1.0	41,502
Sr. Janitor	312	2.0	75,600	2.0	77,799
Janitor	309	2.5	83,452	2.5	86,697
Subtotal		10.5	441,750	10.5	457,644
Unclassified					
Chief Justice	840F	1.0	179,037	1.0	184,407
Associate Justice	839F	4.0	647,343	4.0	674,384
General Magistrate	834F	1.0	131,148	1.0	135,083
State Court Administrator	847	1.0	142,614	1.0	146,893
Director	845	1.0	131,117	1.0	135,023
Deputy State Court Administrator	845	1.0	116,357	1.0	119,847
Chief Disciplinary Counsel	844	1.0	125,499	1.0	129,264
Executive Asst. for Policy & Program	843	1.0	102,797	1.0	105,881
Chief Supervisory Clerk	842	2.0	222,257	2.0	234,011
Deputy Exec. Asst./Communications	841	2.0	224,574	2.0	231,255
Clerk Pro Tempore	841	1.0	91,085	1.0	98,285
Assistant Director/Policy Office	839	10.0	881,584	10.0	917,966
Asst. Admin. Policy & Programs	837	1.0	89,014	1.0	91,611
Deputy Disciplinary Counsel	837	1.0	90,567	1.0	93,165
Assistant Administration Policy & Programs	437	2.0	187,252	2.0	192,758
Chief, Staff Attorney	835	2.0	162,794	2.0	167,595
Dir of Consumer Protection/Educ. Program	835	1.0	88,609	1.0	91,202
Public Information Officer	4435	1.0	87,468	1.0	89,984
Software Support Specialist	8833	1.0	60,471	1.0	62,285
Software Support Specialist	4433	6.0	475,241	6.0	490,819
Assistant Disciplinary Counsel	831	3.0	221,909	3.0	230,087
Confidential Investigator	831	1.0	73,114	1.0	75,307
Exec. Dir./Executive Administrator	831	1.0	76,855	1.0	79,144
Principal Supervisory Clerk	830	2.0	140,578	2.0	146,368
Staff Attorney II	830	1.8	131,222	1.8	135,060
Project Manager	4430	6.0	389,422	6.0	406,676
Special Assistant	829	3.0	188,412	2.0	131,386 <sup>(1)</sup>
Staff Attorney	829	3.8	246,467	3.8	253,860
Administrative Assistant	4429	3.0	198,122	3.0	204,029
Prin. Planning & Program Specialist	4428	1.0	68,186	1.0	70,222
Coordinator, Special Projects	827	9.0	525,312	9.0	546,618

### Judicial Department Supreme Court

		FY 2007		FY 2008	
	<u>Grade</u>	FTE	Cost	FTE	Cost
Administrative Clerk Office Services	4427	2.0	128,795	2.0	134,034
Senior Audio Visual Specialist	826	1.0	46,306	1.0	47,696
Deputy Law Librarian	4426	1.0	62,658	1.0	64,479
Principal Assistant Administrator	825	2.0	102,978	2.0	106,067
Sr. Monitoring & Evaluation Spec.	825	1.0	52,745	1.0	54,327
Principal Administrative Clerk	4425	2.0	114,116	2.0	117,424
Office Manager	4424	3.0	171,234	3.0	176,332
Executive Secretary	823	1.0	44,865	1.0	46,212
Intragovernmental Policy Specialist	823	25.0	1,109,800	25.0	1,140,286
Monitoring & Evaluation Specialist	823	3.0	145,112	3.0	149,465
Senior Management Analyst	4423	4.0	188,254	4.0	195,952
Administrative Assistant II	822	3.0	118,580	3.0	124,196
Confidential Secretary	822	1.0	52,176	1.0	54,882
Assistant Supervisory Clerk	4422	1.0	54,751	1.0	56,334
Operations Technician	4421	1.2	55,727	1.2	57,307
Senior Administrative Aide	4421	1.6	73,223	1.6	77,599
Deputy Clerk Interpreter	4420	5.0	190,927	5.0	198,605
Records Custodian	4418	4.0	157,366	4.0	162,085
Confidential Secretary	817	1.0	39,170	1.0	42,266
Sr. Administrative Aide	8817	1.0	35,150	1.0	36,205
Sr. Administrative Aide	4417	1.0	42,864	1.0	45,088
Administrative Aide	4416	1.0	43,523	1.0	44,751
Administrative Assistant II	8815	1.0	41,234	1.0	43,368
Administrative Assistant II	4415	1.6	63,270	1.6	66,208
Secretary	4414	1.0	36,117	1.0	37,173
Secretary Assistant	4411	0.8	28,741	0.8	29,603
Administrative Aide	810	1.0	28,869	1.0	29,735
Principal Clerk Typist	4410	1.0	29,788	1.0	30,682
Records Clerk/Data Entry Aide	8810	1.0	30,912	1.0	31,839
Records Clerk/Data Entry Aide	4410	1.0	32,091	1.0	33,054
Janitor	309	1.0	30,529	1.0	31,445
Subtotal		150.8	\$9,848,298	149.8	\$10,135,174
Overtime			87,647		56,844
Turnover			(284,845)		(230,390)
<b>Total Salaries</b>		161.3	\$10,092,850	160.3	\$10,419,272

### Judicial Department Supreme Court

		I	FY 2007	FY 2008		
	<u>Grade</u>	FTE	Cost	FTE	Cost	
Benefits						
Retirement			1,968,204		2,212,836	
Medical			1,614,522		1,917,775	
FICA			732,614		752,905	
Retiree Health			295,252		359,372	
Payroll Accrual			38,321		40,930	
<b>Total Salaries and Benefits</b>		161.3	\$14,741,763	160.3	\$15,703,090	
Cost Per FTE Position			91,393		97,961	
Statewide Benefit Assessment			362,043		385,873	
Payroll Costs		161.3	\$15,103,806	160.3	\$16,088,963	
Purchased Services						
Design and Engineering Services			362,763		200,000	
Training and Educational Services			21,662		32,202	
Building and Grounds Maintenance			751,266		860,000	
Legal Services			2,994,080		3,089,989	
Clerical and Temporary Services			363,863		118,493	
Total			\$4,493,634		4,300,684	
<b>Total Personnel</b>		161.3	\$19,597,440	160.3	\$20,389,647	
Distribution by Source of Funds						
General Revenue		151.7	18,400,348	150.7	19,268,520	
Federal Funds		_	141,787	_	40,790	
Restricted Receipts		9.6	1,055,305	9.6	1,080,337	
<b>Total: All Funds</b>		161.3	\$19,597,440	160.3	\$20,389,647	

# Judicial Department Superior Court

		FY 2007		F	Y 2008	
	<b>Grade</b>	FTE	Cost	FTE	Cost	-
Unclassified						
Presiding Justice	8807F	1.0	175,847	1.0	181,122	
Associate Justice	8805F	21.0	3,174,565	21.0	3,272,552	
Special Magistrate	8803F	1.0	137,393	1.0	141,515	
Magistrate	8803F	2.0	284,154	1.0	151,164	(2)
Administration Clerk/Magistrate	846	1.0	126,314	1.0	130,104	
Deputy Superior Court Administrator Clerk	844	1.0	128,170	1.0	132,014	
Administrator Arbitration Program	839	1.0	91,085	1.0	93,818	
Clerk (Prov. City)	839	1.0	105,689	1.0	108,746	
Jury Commissioner	837	1.0	94,472	1.0	97,306	
Gen. Chief Clerk	835	1.0	92,126	1.0	94,775	
Assistant Administrator/Mgmt & Finance	834	1.0	88,088	1.0	90,646	
Clerk-Kent County	834	1.0	81,805	1.0	84,144	
Deputy Administrator/Clerk	834	1.0	85,549	1.0	88,106	
Associate Jury Commissioner	833	1.0	71,910	1.0	74,068	
Clerk-Newport County	832	1.0	77,596	1.0	79,924	
Clerk-Washington County	832	1.0	72,643	1.0	74,822	
Project Manager	830	2.0	139,665	1.0	71,895	(2)
Administrative Clerk	829	1.0	71,365	1.0	73,482	
Principal Planning & Program Specialist	828	1.0	65,016	1.0	66,967	
Coordinator Special Projects	827	1.0	58,039	0.0	-	(2)
Associate Executive Assistant	826	2.0	123,595	2.0	127,268	
Supervising Deputy Clerk	826	1.0	54,895	1.0	56,541	
Project Coordinator	4426	1.0	62,694	1.0	64,554	
Supervising Clerk	4426	1.0	61,238	1.0	63,004	
Supervisory Clerk	826	3.0	178,481	3.0	183,704	
Principal Assistant Administrator	825	1.0	59,518	1.0	61,302	
Deputy Clerk	4424	1.0	60,907	1.0	62,618	
Deputy Clerk I	4424	2.0	115,182	2.0	119,667	
Manager Calendar Services (Out City)	4423	1.0	57,566	1.0	59,278	
Manager Calendar Services (Prov. City)	4423	1.0	57,706	1.0	59,417	
Court Secretary	823	1.0	50,937	1.0	52,466	
Asst. Mgr. Calendar Services (Out City)	4423	1.0	55,273	1.0	56,917	
Asst. Mgr. Calendar Services (Prov. City)	4423	1.0	54,249	1.0	55,858	
Assistant Supervisory Clerk	4422	2.0	107,323	2.0	111,633	
Assistant Court Secretary	821	2.0	95,455	2.0	98,283	
Sr. Administrative Aide	4421	1.0	50,977	1.0	52,501	
Deputy Clerk	4420	28.0	1,329,106	28.0	1,379,973	

# Judicial Department Superior Court

		FY 2007		FY 2008	
	<b>Grade</b>	FTE	Cost	FTE	Cost
Production Systems Specialist	820	1.0	48,335	1.0	49,767
Electronic Court Reporter	119	2.8	123,794	2.8	127,466
Assistant Clerk (Superior Court)	4418	9.0	343,645	9.0	353,952
Business Service Specialist	818	1.0	38,904	1.0	40,071
Confidential Secretary	818	1.0	44,261	1.0	45,588
Policy Aide	4418	4.0	169,393	4.0	174,382
Confidential Secretary	817	1.0	39,170	1.0	40,345
Sr. Administrative Aide	4417	3.0	119,173	3.0	122,748
Court Reporter	127	27.0	1,653,998	27.0	1,710,121
Administrative Aide	4416	1.0	43,649	1.0	44,930
Administrative Aide	4415	1.0	37,903	1.0	40,815
Administrative Assistant	815	1.0	34,013	1.0	36,785
Administrative Assistant II	815	1.0	36,848	1.0	37,953
Administrative Assistant	814	1.0	32,598	1.0	33,576
Central Registry Clerk	4414	1.0	33,561	1.0	34,567
Gen. Operations Assistant	4414	9.0	291,307	9.0	303,398
Administrative Aide	4412	1.0	36,479	1.0	39,239
Calendar Secretary	4412	1.0	38,005	1.0	39,964
Data Entry Operator	4412	1.0	30,047	1.0	30,949
Data Entry Aide	4410	1.0	28,804	1.0	29,668
RecClk/Data Entry Aide	4410	10.0	289,047	10.0	299,172
Subtotal		170.8	\$11,309,527	167.8	\$11,407,610
Overtime			21,791		22,655
Turnover			(325,180)		(325,246)
<b>Total Salaries</b>		170.8	\$11,006,138	167.8	\$11,105,019
Benefits					
Retirement			2,198,295		2,317,795
Medical			1,712,894		1,977,400
FICA			756,639		756,655
Retiree Health			340,356		401,110
Payroll Accrual			43,934		44,193
<b>Total Salaries and Benefits</b>		170.8	\$16,058,256	167.8	\$16,602,172

# Judicial Department Superior Court

		I	FY 2007	FY 2008		
	<b>Grade</b>	FTE	Cost	FTE	Cost	
Cost Per FTE Position			94,018		98,940	
Statewide Benefit Assessment			417,343		430,913	
Payroll Costs		170.8	\$16,475,599	167.8	\$17,033,085	
Purchased Services						
Medical Services			20,000		20,000	
Design and Engineering Services			40,566		14,000	
Training and Educational Services			3,319		-	
Legal Services			19,000		19,000	
Clerical and Temporary Services			302,258		75,000	
Total			\$385,143		\$128,000	
<b>Total Personnel</b>		170.8	\$16,860,742	167.8	\$17,161,085	
Distribution by Source of Funds						
General Revenue		167.8	16,217,537	167.8	17,161,085	
Federal Funds		3.0	643,205	-	-	
Total: All Funds		170.8	\$16,860,742	167.8	\$17,161,085	

# Judicial Department Family Court

		FY 2007		FY 2008	
	<u>Grade</u>	FTE	Cost	FTE	Cost
Classified					
Family Counselor	122	1.0	50,380	1.0	51,865
Unclassified					
Chief Judge	838F	1.0	172,183	1.0	177,349
Associate Justice	837F	11.0	1,715,223	11.0	1,776,874
General Magistrate	834F	1.0	150,383	1.0	154,879
Magistrate	834F	7.6	1,032,322	7.6	1,069,727
Administrative Clerk	846	1.0	134,682	1.0	138,644
Administrator-Clerk (F. Ct)	843	1.0	120,517	1.0	124,063
Deputy Exec Asst Communications	841	2.0	174,924	2.0	180,136
Director of Intragovernmental Relations	840	1.0	82,663	1.0	89,197
Senior Policy Associate	838	1.0	100,040	1.0	103,019
Staff Attorney V	836	1.0	75,700	1.0	77,971
Executive Director	836	1.0	82,273	1.0	84,724
CASA/GAL Director	834	1.0	85,242	1.0	87,799
Deputy Dir., Community Affairs	834	1.0	80,232	1.0	82,576
Deputy Administrator Clerk	834	3.0	243,673	3.0	250,911
Deputy Director	832	2.0	143,324	2.0	150,848
Staff Attorney III	832	9.0	663,693	9.0	692,105
Exec. Dir/Exec. Administrator	831	4.0	245,694	4.0	254,697
Principal Supervisory Clerk	830	3.0	223,550	3.0	231,758
Director of Operations	830	1.0	64,177	1.0	66,102
Staff Attorney	829	1.0	61,765	1.0	63,617
Principal Planning & Program Specialist	828	2.0	125,202	2.0	128,933
Asst. Intake Supervisor	828	3.0	205,426	3.0	211,532
Court Reporter	127	16.0	996,354	16.0	1,031,272
Associate Executive Assistant	826	1.0	46,306	1.0	50,081
Principal Deputy Clerk/Systems	825	1.0	61,448	1.0	64,555
Social Caseworker II (CASA)	824	7.0	370,591	7.0	381,650
Executive Secretary	823	3.0	162,647	3.0	167,478
CASA Coordinator	822	1.0	52,397	1.0	53,969
Supervising Deputy Clerk	822	8.0	423,323	8.0	438,097
Volunteer Coordinator	822	1.0	46,823	1.0	48,228
Assistant Administrative Officer	821	1.0	43,464	1.0	44,752
Deputy Clerk	820	21.0	983,868	21.0	1,022,524
Mediation Counselor	820	6.0	261,416	6.0	271,238

# Judicial Department Family Court

		I	FY 2007		FY 2008	
	<u>Grade</u>	FTE	Cost	FTE	Cost	
Administrative Coordinator	820	1.0	42,337	1.0	43,606	
Administrative Assistant	820	1.0	45,405	1.0	46,767	
Electronic Court Reporter	119	4.6	196,393	4.6	205,328	
Domestic Violence Liaison	818	1.0	40,412	1.0	41,624	
Sr. Administrative Aide	817	3.0	123,708	3.0	127,397	
Administrative Assistant	815	2.0	77,717	2.0	80,925	
Clerk Secretary	814	1.0	35,885	1.0	36,961	
Sr. Data Entry Operator	812	19.6	701,331	19.6	729,922	
Data Entry Aide	810	16.0	485,243	16.0	501,406	
Fiscal Clerk	810	1.0	29,440	1.0	30,323	
Principal Clerk Typist	810	1.0	30,424	1.0	32,903	
Clerk Typist	805	1.0	29,823	1.0	32,181	
Subtotal		176.8	\$11,269,643	176.8	\$11,680,648	
Overtime			51,065		52,205	
Turnover			(542,848)		(540,684)	
Turnover			(342,848)		(340,084)	
<b>Total Salaries</b>		177.8	\$10,828,240	177.8	\$11,244,034	
Benefits						
Retirement			1,959,102		2,217,232	
Medical			1,801,015		2,136,024	
FICA			758,440		790,437	
Retiree Health			360,795		407,070	
Payroll Accrual			43,356		45,536	
<b>Total Salaries and Benefits</b>		177.8	\$15,750,948	177.8	\$ 16,840,333	
Cost Per FTE Position			88,588		94,715	
Statewide Benefit Assessment			410,294		437,326	
Payroll Costs		177.8	\$16,161,242	177.8	\$17,277,659	

# Judicial Department Family Court

		FY 2007		FY 2008	
	<b>Grade</b>	FTE	Cost	FTE	Cost
Purchased Services					
Design and Engineering Services			175,902		25,000
Training and Educational Services			9,614		3,500
Legal Services			14,715		-
Clerical and Temporary Services			1,129,585		878,212
Total			\$1,329,816		\$906,712
<b>Total Personnel</b>		177.8	\$17,491,058	177.8	\$18,184,371
Distribution by Source of Funds					
General Revenue		173.2	15,680,174	175.2	16,841,109
Federal Funds		4.6	1,810,884	2.6	1,343,262
Total: All Funds		177.8	\$17,491,058	177.8	\$18,184,371

### Judicial Department District Court

		FY 2007		FY 2008		
	<b>Grade</b>	FTE	Cost	FTE	Cost	
Unclassified						
Chief Judge	838F	1.0	175,847	1.0	181,122	
Administrative Judge	968F	1.0	157,378	1.0	162,100	
Associate Judge	834F	11.0	1,540,254	11.0	1,599,303	
Magistrate	834F	1.0	149,884	1.0	154,380	
Clerk/Magistrate	979F	1.0	111,146	1.0	114,481	
Chief Clerk/District Court	840	1.0	108,908	1.0	112,176	
Assistant Admin. Policy & Programs	837	3.0	277,457	3.0	285,720	
Assistant Admin. Policy & Programs	4437	1.0	82,080	1.0	84,542	
Administrative Clerk (District Court)	833	1.0	74,455	1.0	76,690	
Clerk (Washington County)	832	1.0	71,706	1.0	73,858	
Clerk (Newport County)	832	1.0	68,961	1.0	70,949	
Supervisory Clerk	826	1.0	62,491	1.0	64,351	
Deputy Chief Investigator	826	2.0	112,404	2.0	115,775	
Executive Secretary to Chief Judge	4425	1.0	60,229	1.0	62,014	
Deputy Clerk I	4424	3.0	167,634	3.0	172,661	
Office Manager	4424	1.0	55,878	1.0	58,778	
Intragovt. Policy Specialist	823	1.0	54,410	1.0	56,043	
Supervising Dpty Clk/Training Officer	4423	17.0	852,448	17.0	884,673	
Deputy Clerk	4420	1.0	40,555	1.0	43,670	
Legal Assistant	820	1.0	49,928	1.0	51,391	
Assistant Clerk/Research	4418	2.0	82,689	2.0	85,170	
Administrative Assistant	816	1.0	38,055	1.0	39,198	
Gen. Operations Assistant	4414	5.0	194,532	5.0	202,094	
Data Entry Operator	4412	13.0	436,905	13.0	451,628	
Data Entry Aide	810	2.0	62,667	2.0	64,547	
Rec. Clk/Data Entry Aide	4410	20.0	595,510	20.0	619,333	
Subtotal		94.0	\$5,684,411	94.0	\$5,886,647	
Overtime			40,120		44,325	
Turnover			(153,623)		(104,808)	
<b>Total Salaries</b>		94.0	\$5,570,908	94.0	\$5,826,164	
Benefits						
Retirement			1,211,726		1,300,867	
Medical			927,536		1,106,170	

### Judicial Department District Court

		F	Y 2007	FY 2008		
	<b>Grade</b>	FTE	Cost	FTE	Cost	
FICA			382,659		395,410	
Retiree Health			171,391		209,264	
Payroll Accrual			22,123		23,053	
<b>Total Salaries and Benefits</b>		94.0	\$8,286,343	94.0	\$8,860,928	
Cost Per FTE Position			88,153		94,265	
Statewide Benefit Assessment			210,166		224,815	
Payroll Costs		94.0	\$8,496,509	94.0	\$9,085,743	
Purchased Services						
Design and Engineering Services			29,793		16,000	
Training and Educational Services			-		3,500	
Legal Services			8,000		8,000	
Clerical and Temporary Services			89,350		80,000	
Total			\$127,143		\$107,500	
<b>Total Personnel</b>		94.0	\$8,623,652	94.0	\$9,193,243	
Distribution by Source of Funds						
General Revenue		94.0	8,623,652	94.0	9,193,243	
<b>Total: All Funds</b>		94.0	\$8,623,652	94.0	\$9,193,243	

### Judicial Department Traffic Tribunal

		FY 2007		FY 2008		
	<b>Grade</b>	FTE	Cost	FTE	Cost	
Unclassified						
Judge, Traffic Tribunal	8802	3.0	390,571	3.0	402,228	
Magistrate, Traffic Tribunal	8801	2.0	207,795	2.0	219,007	
Assistant Legal Counsel	8822	0.6	31,438	0.6	33,071	
Executive Director	4444	1.0	124,085	1.0	127,763	
Administrator	4438	1.0	96,469	1.0	99,364	
Asst Administrator Policy & Programs	4437	1.0	94,202	1.0	99,003	
Business Mgmt. Officer (Courts)	4435	1.0	88,355	1.0	90,926	
Administrative Clerk	4429	1.0	70,092	1.0	72,187	
Administrative Clerk I	4429	1.0	71,028	1.0	73,079	
Administrative Clerk/Office Services	4427	3.0	183,524	3.0	190,331	
Executive Secretary to Chief Judge	4425	1.0	56,706	1.0	58,342	
Principal Assistant Administrator	4425	1.0	47,704	1.0	49,135	
Chief of Security	4424	1.0	52,312	1.0	53,880	
Deputy Clerk I	4424	2.0	105,352	2.0	108,434	
Executive Secretary	4423	2.0	96,777	2.0	99,680	
Supervising Deputy Clerk-Training Officer	4423	1.0	52,522	1.0	54,097	
Assistant Chief (Captain)	4420	1.0	48,770	1.0	50,233	
Deputy Clerk	4420	5.0	218,212	5.0	227,812	
Security Officer	4419	8.0	321,062	8.0	332,709	
Senior Operations Clerk	4416	2.0	82,304	2.0	84,761	
General Operations Assistant	4414	6.0	234,069	6.0	241,925	
Administrative Assistant	4413	6.0	215,359	6.0	225,202	
Data Entry Operator	4412	11.0	374,162	11.0	385,338	
Assistant Administrative Secretary	4412	1.0	33,561	1.0	34,567	
Rec. Clerk/Data Entry Aide	4410	15.0	454,483	15.0	472,508	
Subtotal		77.6	\$3,750,914	77.6	\$3,885,582	
Overtime			52,089		54,864	
Turnover			(267,303)		(111,502)	
<b>Total Salaries</b>		77.6	\$3,535,700	77.6	\$3,828,944	
Benefits						
Retirement			748,950		875,147	
Medical			680,163		833,978	
FICA			258,679		277,928	

### Judicial Department Traffic Tribunal

		F	Y 2007	F	FY 2008		
	<b>Grade</b>	FTE	Cost	FTE	Cost		
Retiree Health			107,957		136,597		
Payroll Accrual			13,928		15,043		
<b>Total Salaries and Benefits</b>		77.6	\$5,345,377	77.6	\$5,967,637		
Cost Per FTE Position			68,884		76,903		
Statewide Benefit Assessment			132,372		146,742		
Payroll Costs		77.6	\$5,477,749	77.6	\$6,114,379		
Purchased Services							
Design and Engineering Services			32,399		30,000		
Clerical and Temporary Services			5,375		10,000		
Total			\$37,774		\$40,000		
<b>Total Personnel</b>		77.6	\$5,515,523	77.6	\$6,154,379		
Distribution by Source of Funds							
General Revenue		77.6	5,515,523	77.6	6,154,379		
Total: All Funds		77.6	\$5,515,523	77.6	\$6,154,379		

# Judicial Department Workers' Compensation Court

		F	Y 2007	F	Y 2008
	<b>Grade</b>	FTE	Cost	FTE	Cost
Classified					
Court Reporter	329	8.0	511,805	8.0	528,234
Unclassified					
Chief Judge	836F	1.0	158,003	1.0	166,281
Associate Judge	834F	9.0	1,255,039	9.0	1,299,039
Executive Director	834	1.0	126,751	1.0	130,452
Administrator	841	1.0	108,984	1.0	112,254
Medical Advisory Board Administrator	4440	1.0	86,748	1.0	89,350
Deputy Administrator	837	1.0	82,663	1.0	85,142
Associate Deputy Administrator/Systems	4437	1.0	85,649	1.0	88,218
Executive Secretary to Chief Judge	825	1.0	62,893	1.0	64,702
Sr. Monitoring & Evaluation Specialist	4425	1.0	58,541	1.0	60,251
Principal Assistant Administrator	325	1.0	57,241	1.0	58,958
Senior Assistant Administrator	323	2.0	107,090	2.0	111,486
Sr. Management Analyst	323	2.0	111,960	2.0	116,382
Intragovernmental Policy Specialist	823	1.0	44,131	1.0	45,454
Executive Secretary	823	1.0	49,605	1.0	51,044
Deputy Clerk	320	10.0	443,741	10.0	465,207
Court Secretary	820	1.0	43,341	1.0	44,641
Medical Advisory Board Coordinator	4418	2.0	79,874	2.0	84,219
Administrative Assistant	4416	2.0	86,301	2.0	88,869
Data Entry Operator	312	4.0	129,895	4.0	133,791
Subtotal		43.0	\$3,178,450	43.0	\$3,295,740
Overtime			37,000		37,000
<b>Total Salaries</b>		51.0	\$3,727,255	51.0	\$3,860,974
Benefits					
Retirement			789,500		809,639
Medical			549,636		651,782
FICA			252,761		259,325
Retiree Health			45,154		54,845
Payroll Accrual			12,720		19,774
<b>Total Salaries and Benefits</b>		51.0	5,377,026	51.0	5,656,339

# Judicial Department Workers' Compensation Court

		FY 2007		FY 2008	
	<u>Grade</u>	FTE	Cost	FTE	Cost
Cost Per FTE Position			105,432		110,909
Statewide Benefit Assessment			120,787		128,534
Payroll Costs		51.0	\$5,497,813	51.0	\$5,784,873
Purchased Services					
Design and Engineering Services			1,200		10,000
Training and Educational Services			7,500		7,500
Legal Services			2,266		-
Clerical and Temporary Services			163,378		174,092
Total			\$174,344		\$191,592
<b>Total Personnel</b>		51.0	\$5,672,157	51.0	\$5,976,465
Distribution by Source of Funds					
Restricted Receipts		51.0	5,672,157	51.0	5,976,465
Total: All Funds		51.0	\$5,672,157	51.0	\$5,976,465

# Military Staff Agency Summary

	FY 2007		FY 2008		
	FTE	Cost	FTE	Cost	
Distribution by Category					
Classified	24.0	1,199,420	25.0	1,232,578	
Unclassified	85.0	3,309,867	85.0	3,554,079	
Overtime		52,500		55,000	
Turnover		(72,116)		-	
Cost Allocation to Emergency Management		(40,756)		(41,464)	
Cost Allocation from Emergency Management		40,756		41,464	
Total Salaries	109.0	\$4,489,671	110.0	\$4,841,657	
Benefits					
Retirement		832,232		1,009,241	
Medical		1,104,927		1,308,181	
FICA		354,496		370,107	
Retiree Health		142,495		175,584	
Payroll Accrual		23,400		24,972	
<b>Total Salaries and Benefits</b>	109.0	\$6,947,221	110.0	\$7,729,742	
Cost Per FTE Position		63,736		70,270	
Temporary and Seasonal		75,000		-	
Statewide Benefit Assessment		169,807		97,209	
Payroll Costs	109.0	\$7,192,028	110.0	\$7,826,951	
Purchased Services					
Medical Services		190,296		191,346	
Design and Engineering Services		217,000		32,000	
Buildings and Grounds Maintenance		247,100		296,700	
Management and Consultant Services		20,000		101,500	
Clerical and Temporary Services		461,146		532,958	
Other Contract Services		85,000		139,473	
Total		\$1,220,542		\$1,293,977	
Total Personnel	109.0	\$8,412,570	110.0	\$9,120,928	

# Military Staff Agency Summary

	FY 2007		FY	2008
	FTE	FTE Cost		Cost
Distribution by Source of Funds				
General Revenue	18.0	1,476,375	18.0	1,480,373
Federal Funds	89.2	6,743,616	90.2	7,408,611
Restricted Receipts	1.8	192,579	1.8	231,944
Total: All Funds	109.0	\$8,412,570	110.0	\$9,120,928

#### Military Staff National Guard

		F	FY 2007		Y 2008
	Grade	FTE	Cost	FTE	Cost
Classified					
Janitor	0309 A	1.0	34,071	1.0	35,083
Unclassified					
Adjutant General	0942 A	1.0	94,769	1.0	94,769
Administrative Manager	0834A	1.0	83,194	1.0	85,551
Supervising Environmental Scientist	0832 A	1.0	75,209	1.0	77,388
Supervisor Environmental Systems	0826 A	1.0	57,257	1.0	58,904
Fiscal Management Officer	0324 A	1.0	65,166	1.0	67,083
Confidential Secretary	0822 A	1.0	42,885	1.0	46,186
Senior Accountant	0322 A	2.0	106,549	2.0	109,515
Assistant Chief	0321 A	2.0	103,906	2.0	107,758
Management & Methods Analyst	0320 A	1.0	40,402	1.0	42,627
Crew Chief	0319 A	10.0	447,235	10.0	473,275
Firefighter	0317 A	12.0	487,128	12.0	504,998
Construction Supervisor	0317 A	1.0	34,718	1.0	36,528
Utility Maintenance Supervisor	0317 A	1.0	39,476	1.0	40,651
Administrative Assistant	0316 A	1.0	25,707	1.0	35,044
Principal Engineer Aide	0315 A	1.0	34,334	1.0	36,161
Aide De Camp	0813 A	1.0	33,675	1.0	35,179
Administrative Assistant	0312 A	1.0	40,122	1.0	41,296
Senior Maintenance Person	0312 A	5.0	165,606	5.0	180,656
Administrative Aide	0312 A	1.0	31,910	1.0	31,910
Administrative Aide	0310 A	2.0	73,050	2.0	75,307
Security Specialist	0310 A	12.0	383,192	12.0	398,550
Maintenance Person	0309 A	17.0	428,547	<sup>(1)</sup> 17.0	539 <b>,</b> 964 <sup>(1)</sup>
Maintenance Repair Person	0309 A	2.0	65,696	2.0	67,317
Janitor-Watchman	0306 A	2.0	64,422	2.0	66,344
Clerk	0306 A	1.0	35,228	1.0	36,265
Subtotal		81.0	\$3,059,383	81.0	\$3,289,226
<b>Total Salaries</b>		82.0	\$3,093,454	82.0	\$3,324,309
Overtime			12,500		15,000
Cost Allocation To Emergency Management			(40,756)		(41,464)
<b>Total Salaries</b>		82.0	\$3,065,198	82.0	\$3,297,845

#### Military Staff National Guard

		FY 2007		F	Y 2008
	<b>Grade</b>	FTE	Cost	FTE	Cost
Benefits					
Retirement			561,644		680,804
Medical			889,138		1,036,732
FICA			245,520		252,002
Retiree Health			97,591		118,992
Payroll Accrual			16,247		17,075
<b>Total Salaries and Benefits</b>		82.0	\$4,875,338	82.0	\$5,403,450
Cost Per FTE Position			59,455		65,896
Temporary and Seasonal			75,000		_
Statewide Benefit Assessment			117,199		38,563
Payroll Costs		82.0	\$5,067,537	82.0	\$5,442,013
Purchased Services					
Medical Services			190,296		191,346
Design and Engineering Services			17,000		32,000
Buildings and Grounds Maintenance			247,100		296,700
Management and Consultant Services			20,000		101,500
Other Contract Services			85,000		139,473
Total			\$559,396		\$761,019
<b>Total Personnel</b>		82.0	\$5,626,933	82.0	\$6,203,032
Distribution by Source of Funds					
General Revenue		12.0	857,794	12.0	839,183
Federal Funds		70.0	4,769,139	70.0	5,363,849
<b>Total: All Funds</b>		82.0	\$5,626,933	82.0	\$6,203,032

# Military Staff Emergency Management

		FY 2007		FY 2007 FY		Y 2008	
	<u>Grade</u>	FTE	Cost	FTE	Cost	-	
Classified							
Asst. Administrator Financial Mgmt.	0134A	1.0	74,555	1.0	81,077		
Deputy Director, EMA	133A	1.0	76,089	1.0	78,734		
Mmgt. Asst. Supervisor	3231A	1.0	67,205	1.0	69,493		
Prin Cmmty Dvlpmt Train Spclst	3229A	2.0	123,876	2.0	127,863		
Supv Admin & Tech Services	3229A	1.0	64,076	1.0	66,011		
State Radio Defense Off (EMA)	3228A	1.0	55,817	1.0	57,903		
Coord. Civil Protection and Relocation	3226A	8.0	354,851	8.0	361,503		
MMMS Planner	3326A	1.0	26,023	2.0	43,390	(2)	
Sr. Telecommunications/Wiring Off EMA	3226A	1.0	56,993	1.0	58,680		
Admin Officer/SLA Pgm Mgr	3226A	1.0	56,730	1.0	50,135		
Emer Mgt Survival Crisis Mgt Spec	3225A	2.0	88,664	2.0	93,293		
Asst. Coord. Civil Protection & Relocation	3224A	1.0	38,410	1.0	40,891		
Emergency Management Specialist	3222A	1.0	47,260	1.0	37,786		
Fiscal Clerk	3214A	1.0	34,800	1.0	30,736		
Subtotal		23.0	\$1,165,349	24.0	\$1,197,495		
Uncloseified							
Unclassified	838A	1.0	76 102	1.0	82 225		
Deputy Director Senior Financial Officer	829A	1.0	76,192 70,982	1.0	83,225		
	829A 5127A		,	1.0	73,060		
Special Projects Coordinator Administrative Assistant	4715A	1.0 1.0	66,517 36,793	1.0 1.0	68,547 40.021		
Subtotal	4/13A	1.0 <b>4.0</b>	,	1.0 <b>4.0</b>	40,021 <b>\$264,853</b>		
Subtotal		4.0	\$250,484	4.0	<b>\$204,033</b>		
Overtime			40,000		40,000		
Turnover			(72,116)		-		
Cost Allocation from National Guard			40,756		41,464		
<b>Total Salaries</b>		27.0	\$1,424,473	28.0	\$1,543,812		
Benefits							
Retirement			270,588		328,437		
Medical			215,789		271,449		
FICA			108,976		118,105		
Retiree Health			44,904		56,592		

# Military Staff Emergency Management

		FY 2007		F	Y 2008
	Grade	FTE	Cost	FTE	Cost
Payroll Accrual			7,153		7,897
<b>Total Salaries and Benefits</b>		27.0	\$2,071,883	28.0	\$2,326,292
Cost Per FTE Position			76,736		84,313
Statewide Benefit Assessment			52,608		58,646
Total Payroll		27.0	\$2,124,491	28.0	\$2,384,938
Purchased Services					
Design and Engineering Services			200,000		-
Clerical and Temporary Services			461,146		532,958
Total			661,146		532,958
<b>Total Personnel</b>		27.0	\$2,785,637	28.0	\$2,917,896
Distribution by Source of Funds					
General Revenue		6.0	618,581	6.0	641,190
Federal Funds		19.2	1,974,477	20.2	2,044,762
Restricted Receipts		1.8	192,579	1.8	231,944
<b>Total: All Funds</b>		27.0	\$2,785,637	28.0	\$2,917,896

# **E-911 Emergency Telephone System**

		FY 2007		FY 2008		
	<b>Grade</b>	FTE	Cost	FTE	Cost	
Unclassified						
Executive Director Telecomm. System	839A	1.0	101,928	1.0	104,987	
Project Manager	4330A	1.0	65,812	1.0	67,785	
Principal Project Manager	0826A	1.0	60,123	1.0	61,927	
Administrative Support Specialist	824 A	0.6	26,967	0.6	28,217	
Contracts & Spec Comp Officer	831A	1.0	65,831	1.0	68,758	
911 Shift Supervisor	4323A	3.0	159,459	3.0	165,132	
911 Assistant Shift Supervisor	4320A	4.0	188,301	4.0	196,397	
911 Telecommunicator	4317 A	40.0	1,592,155	40.0	1,653,823	
Data Systems Manager	43128A	1.0	58,792	1.0	63,523	
Senior Administrative Aide	4317 A	1.0	36,983	1.0	38,809	
Subtotal		53.6	\$2,356,351	53.6	\$2,449,358	
Overtime			129,617		133,505	
Turnover			(32,738)		(83,921)	
<b>Total Salaries</b>		53.6	\$2,453,230	53.6	\$2,498,942	
Benefits						
Retirement			493,449		539,502	
Medical			478,369		585,153	
FICA			195,164		198,485	
Retiree Health			72,010		85,873	
Holiday Pay			98,378		96,593	
Payroll Accrual			12,361		12,494	
<b>Total Salaries and Benefits</b>		53.6	\$3,802,961	53.6	\$4,017,042	
Cost Per FTE Position			70,951		74,945	
Statewide Benefit Assessment			88,293		92,250	
Payroll Costs		53.6	\$3,891,254	53.6	\$4,109,292	

# **E-911 Emergency Telephone System**

		F	'Y 2007	FY 2008		
	<u>Grade</u>	FTE	Cost	FTE	Cost	
Purchased Services						
Buildings and Grounds Maintenance			12,000		12,000	
Information Technology			1,714,365		56,619	
			\$1,726,365		\$68,619	
<b>Total Personnel</b>		53.6	\$5,617,619	53.6	\$4,177,911	
Distribution by Source of Funds						
General Revenue		53.6	3,959,873	53.6	4,177,911	
Restricted Receipts			1,657,746		-	
Total: All Funds		53.6	\$5,617,619	53.6	\$4,177,911	

# Fire Safety Code Board of Appeal and Review

		FY	Z <b>2007</b>	FY	2008
	<b>Grade</b>	FTE	Cost	FTE	Cost
Classified					
Executive Director	3640 A	1.0	96,296	1.0	99,110
Unclassified					
Administrative Aide	4514 A	1.0	32,203	1.0	34,074
Assistant Administrative Officer	4521 A	1.0	43,963	1.0	45,281
Subtotal		2.0	76,166	2.0	79,355
Overtime			3,885		4,000
<b>Total Salaries</b>		3.0	\$176,347	3.0	\$182,465
Benefits					
Retirement			35,021		40,356
Medical			25,558		34,029
FICA			13,491		13,959
Retiree Health			5,345		6,479
Payroll Accrual			915		1,006
<b>Total Salaries and Benefits</b>		3.0	\$256,677	3.0	\$278,294
Cost Per FTE Position			85,559		92,765
Statewide Benefit Assessment			6,554		6,960
Payroll Costs		3.0	\$263,231	3.0	\$285,254
Distribution by Source of Funds					
General Revenue		3.0	263,231	3.0	285,254
Total: All Funds		3.0	\$263,231	3.0	\$285,254

## **Rhode Island State Fire Marshal**

		FY 2007		FY 2008		
	<b>Grade</b>	FTE	Cost	FTE	Cost	
Classified						
Chief Deputy Fire Marshal	2932 A	2.0	127,920	2.0	131,886	
Chief of Fire Investigations	2927 A	1.0	45,222	1.0	46,579	
Chief of Fire Safety Inspections	2927 A	1.0	61,229	1.0	63,038	
Chief Plan Review Officer - Fire Safety	3627 A	1.0	44,049	1.0	47,671	
Fire Safety Training Officer	3627 A	1.0	44,049	1.0	47,671	
Explosives & Flammable Liquids Tech.	3626 A	1.0	48,009	1.0	50,558	
Senior Fire Investigator	3623 A	1.0	43,895	1.0	45,212	
Fire Investigator	3621 A	3.0	121,208	3.0	127,683	
Senior Fire Safety Inspector	3619 A	4.0	148,066	4.0	153,682	
Executive Assistant	0018 A	1.0	35,599	1.0	37,241	
Fire Safety Inspector	3617 A	15.0	487,615	15.0	512,881	
Principal Clerk Stenographer	3613 A	1.0	32,321	1.0	33,291	
Word Processing Typist	3610 A	2.0	55,493	2.0	58,136	
Subtotal		34.0	\$1,294,675	34.0	\$1,355,529	
Unclassified						
State Fire Marshal	0736 A	1.0	98,781	1.0	101,744	
Director of Fire Training	0828 A	1.0	61,347	1.0	66,089	
Subtotal		2.0	\$160,128	2.0	\$167,833	
Overtime			100,000		110,000	
Turnover			(138,661)		(71,119)	
<b>Total Salaries</b>		36.0	\$1,416,142	36.0	\$1,562,243	
Benefits						
Retirement			274,316		335,126	
Medical			228,156		301,120	
FICA			108,889		119,495	
Retiree Health			41,788		53,718	
Contract Stipends			7,500		7,500	
Payroll Accrual			6,845		7,974	
<b>Total Salaries and Benefits</b>		36.0	\$2,083,636	36.0	\$2,387,176	

## **Rhode Island State Fire Marshal**

		FY 2007		F	Y 2008
	<u>Grade</u>	FTE	Cost	FTE	Cost
Cost Per FTE Position			57,879		66,310
Statewide Benefit Assessment			14,478		16,837
Payroll Costs		36.0	\$2,098,114	36.0	\$2,404,013
Purchased Services					
Medical Services			2,700		-
Training and Educational Services			176,057		147,972
Buildings and /Grounds Maintenance			12,000		12,000
Legal Services			6,000		6,000
Clerical and Temporary Services			9,373		-
Subtotal			\$206,130		\$165,972
<b>Total Personnel</b>		36.0	\$2,304,244	36.0	\$2,569,985
Distribution by Source of Funds					
General Revenue		36.0	2,156,272	36.0	2,442,013
Federal Funds		-	147,972	-	127,972
<b>Total: All Funds</b>		36.0	\$2,304,244	36.0	\$2,569,985

# **Commission on Judicial Tenure and Discipline**

		F	FY 2007	FY	2008
	<u>Grade</u>	FTE	Cost	FTE	Cost
Unclassified					
Executive Assistant to the Chairperson	829	1.0	59,204	1.0	63,618
<b>Total Salaries</b>		1.0	\$59,204	1.0	\$63,618
Benefits					
Retirement			10,894		13,213
Medical			4,418		5,085
FICA			4,529		4,867
Retiree Health			1,834		2,309
Payroll Accrual			314		359
<b>Total Salaries and Benefits</b>		1.0	\$81,193	1.0	\$89,451
Cost Per FTE Position			81,193		89,451
Statewide Benefit Assessment			2,250		2,481
Payroll Costs		1.0	\$83,443	1.0	\$91,932
Purchased Services					
Legal Services			20,000		20,000
Subtotal			20,000		20,000
<b>Total Personnel</b>		1.0	\$103,443	1.0	\$111,932
Distribution by Source of Funds					
General Revenue		1.0	103,443	1.0	111,932
<b>Total: All Funds</b>		1.0	\$103,443	1.0	\$111,932

## **Rhode Island Justice Commission**

		FY 2007		FY 2008		
	<b>Grade</b>	FTE	Cost	FTE	Cost	
Unclassified						
Executive Director	0832A	1.0	74,715	1.0	78,384	
Supervisor of Management Services	0829A	1.0	70,248	1.0	72,891	
Sr. Plng. & Program Development Specialist	5223A	4.0	225,476	4.0	235,385	
Administrative Assistant	0819A	0.6	27,142	0.6	28,240	
Administrative Assistant	4819A	1.0	47,262	1.0	48,641	
Subtotal		7.6	\$444,843	7.6	\$463,541	
Turnover			(46,034)		(58,372)	
<b>Total Salaries</b>		7.6	\$398,809	7.6	\$405,169	
Benefits						
Retirement			78,951		89,580	
Medical			89,250		101,687	
FICA			30,505		30,993	
Retiree Health			12,360		14,708	
Payroll Accrual			2,071		2,144	
<b>Total Salaries and Benefits</b>		7.6	\$611,946	7.6	\$644,281	
Cost Per FTE Position			80,519		84,774	
Statewide Benefit Assessment			15,156		15,803	
Payroll Costs		7.6	\$627,102	7.6	\$660,084	
<b>Total Personnel</b>		7.6	\$627,102	7.6	\$660,084	
Distribution by Source of Funds						
General Revenue		2.7	150,017	2.8	156,904	
Federal Funds		4.9	477,085	4.8	503,180	
Total: All Funds		7.6	\$627,102	7.6	\$660,084	

# **Municipal Police Training Academy**

		FY 2007		FY 2008		
	<b>Grade</b>	FTE	Cost	FTE	Cost	
Unclassified						
Director	0838A	1.0	74,189	1.0	80,292	
Administrative Assistant	0325 A	1.0	61,422	1.0	63,221	
Coordinator of Instruction and Testing	0322 A	1.0	51,704	1.0	53,784	
Principal Clerk Stenographer	0311 A	1.0	29,153	1.0	30,425	
Subtotal		4.0	\$216,468	4.0	\$227,722	
Overtime			13,368		14,000	
<b>Total Salaries</b>		4.0	\$229,836	4.0	\$241,722	
Benefits						
Retirement			39,828		47,312	
Medical			37,908		44,611	
Retiree Health Insurance			6,708		8,269	
FICA			17,581		18,497	
Payroll Accrual			1,183		1,266	
<b>Total Salaries and Benefits</b>		4.0	\$333,044	4.0	\$361,677	
Cost Per FTE Position			83,261		90,419	
Statewide Benefit Assessment			8,225		8,884	
Payroll Costs		4.0	\$341,269	4.0	\$370,561	
Purchased Services						
Training & Educational Services <b>Total</b>			65,000 <b>\$65,000</b>		40,000 <b>\$40,000</b>	
<b>Total Personnel</b>		4.0	\$406,269	4.0	\$410,561	
Distribution by Source of Funds						
General Revenue		4.0	361,269	4.0	390,561	
Federal Funds		-	45,000	-	20,000	
<b>Total: All Funds</b>		4.0	\$406,269	4.0	\$410,561	

## **State Police**

		FY 2007		FY	Z <b>2008</b>
	Grade	FTE	FTE Cost		Cost
Unclassified					
Colonel	0952 K	1.0	148,937	1.0	148,937
Major	0074 F	2.0	276,782	2.0	286,810
Division Staff Inspector	0901 F	2.0	248,255	2.0	261,155
Captain	0072 F	3.0	359,869	3.0	375,690
Assistant Detective Commander	0073 F	1.0	118,155	1.0	123,280
Lieutenant	0071 A	22.0	2,360,609	22.0	2,500,918
Detective Sergeant	0084 A	9.0	809,218	9.0	831,094
Detective Corporal	0083 A	15.0	1,135,871	15.0	1,189,318
Detective Trooper	0082 A	31.0	2,047,863	31.0	2,120,182
Sergeant	0070 A	11.0	889,966	11.0	919,224
Corporal	0069 A	7.0	501,709	7.0	523,725
Senior Trooper	0081 A	80.0	5,009,857	80.0	5,231,989
Trooper	0080 A	34.0	1,701,328	34.0	1,785,824
Legal Consultant	0898 F	1.0	93,647	1.0	97,870
Witness Protection Coordinator	0880 F	1.0	76,418	1.0	80,030
Fraud Manager	840 A	2.0	218,234	2.0	225,176
Forensics Analysts	841 A	-	-	2.0	166,908 (1)
Director of Radio Communications	840 A	1.0	104,371	1.0	107,501
Assistant Director - Warrant Squad	840 A	1.0	86,875	1.0	89,480
Task Force Agent Inspector	838 A	7.0	434,271	7.0	443,053
Law Enforcement Liason	838 A	1.0	62,974	1.0	72,746
Intelligence Analyst	838 A	-	-	2.0	151,117 <sup>(2)</sup>
Director of Finance	838 A	1.0	99,535	1.0	102,515
Data Processing Systems Manager	836 A	1.0	87,092	1.0	86,223
Director of Telecommunications	836 A	1.0	92,458	1.0	95,202
Technical Support Specialist III	0833 A	1.0	74,509	1.0	80,926
Project Manager	4930 A	1.0	61,745	1.0	63,597
Investigator	826 A	1.0	57,509	1.0	61,098
Network Technical Specialist	4926 A	2.0	105,895	2.0	109,070
Technical Support Programmer	4926A	1.0	58,971	1.0	60,714
Senior Monitoring and Evaluation Spec	5025 A	1.0	64,650	1.0	66,536
Criminal Case Coordinator	5025 A	1.0	61,822	1.0	64,414
Executive Secretary to the Colonel	824 A	1.0	56,112	1.0	57,777
Police Communications Supervisor	824 A	1.0	58,738	1.0	60,891
Administrative Officer	4922 A	1.0	45,753	1.0	48,453
Technical Staff Assistant - Operations	4920 A	1.0	42,057	1.0	46,965

#### **State Police**

		F	'Y 2007	FY 2008			
	Grade	FTE	Cost	FTE	Cost		
Electronics Technician	4920 A	1.0	40,337	1.0	39,866		
Administrative Assistant	4920 A	1.0	47,497	1.0	49,420		
Administrative Assistant	820 A	1.0	47,469	1.0	48,892		
Administrative Assistant/Secretary	4916A	1.0	35,739	1.0	35,089		
Principal Confidential Transcriber	4916 A	2.0	70,070	2.0	73,175		
Data Entry Coordinator	4916 A	2.0	72,394	2.0	76,149		
Telecommunicator	4917 A	8.0	299,318	8.0	307,725		
Fiscal Clerk	4914 A	1.0	34,527	1.0	35,563		
Clerk Secretary	5014 A	1.0	36,813	1.0	37,916		
Clerical/Telephone Operator	5014 A	1.0	30,403	1.0	31,354		
Utility Maintenance Technician	4911 A	7.0	232,460	7.0	241,754		
Chief Technology Officer	042A	-	-	1.0	87,021	(3)	
Technical Support Manager	036A	-	-	1.0	69,402	(3)	
Technical Support Specialist II	030A	-	-	1.0	57,652	(3)	
Subtotal		273.0	\$18,599,082	280.0	\$19,927,386		
Overtime			2,488,662		2,486,740		
RIDOT Reimbursements			1,750,000		1,386,500		
<b>Total Salaries</b>		273.0	\$22,837,744	280.0	\$23,800,626		
Benefits							
Retirement			4,214,229		4,477,634		
Medical			2,896,991		3,434,702		
FICA			530,412		590,622		
Retiree Health			1,788,229		1,827,330		
Contractual Stipends			1,443,539		1,502,737		
Holiday Pay			1,109,314		1,050,095		
Payroll Accrual			101,608		90,694		
			101,000		J0,0J4		
<b>Total Salaries and Benefits</b>		273.0	\$34,922,066	280.0	\$36,774,440		
Cost Per FTE Position			127,920		131,337		
Statewide Benefit Assessment			285,620		320,543		
Retroactive Payment			4,096,043		-		
Payroll Costs		273.0	\$39,303,729	280.0	\$37,094,983		

#### **State Police**

		FY 2007			FY 2008
	Grade	FTE	Cost	FTE	Cost
Purchased Services					
Medical Services			25,071		21,055
Design and Engineering Services			27,483		128,800
Training and Educational Services			443,942	(2)	70,924
Legal Services			17,050		-
Management and Consultant Services			15,050		-
Other Contract Services			6,000		-
Total			\$534,596		\$220,779
<b>Total Personnel</b>		273.0	\$39,838,325	280.0	\$37,315,762
Distribution by Source of Funds					
General Revenue		260.0	36,280,815	268.0	34,500,102
Federal Funds		10.0	1,177,263	9.0	682,956
Restricted Receipts		-	27,483	-	120,000
Other Funds		3.0	2,352,764	3.0	2,012,704
Total: All Funds		273.0	\$39,838,325	280.0	\$37,315,762

## **Office of the Public Defender**

		FY 2007		F	Y 2008
	Grade	FTE	Cost	FTE	Cost
Unclassified					
Public Defender	847	1.0	134,926	1.0	146,422
Deputy Public Defender	845	1.0	128,167	1.0	136,968
Chief/Trial Division	840	1.0	105,331	1.0	109,839
Director of Training	839	1.0	104,097	1.0	107,220
Chief /Appeals Division	839	1.0	108,909	1.0	112,176
Assistant Public Defender	837	1.0	90,536	1.0	93,252
Assistant Public Defender I	836	7.0	621,103	7.0	640,797
Assistant Public Defender II	834	7.0	559,529	7.0	589,067
Executive Assistant	833	1.0	66,001	1.0	70,558
Assistant Public Defender III	832	5.0	347,420	5.0	365,006
Staff Attorney II	830	12.0	750,453	12.0	786,938
Information System Mgr. (Director, MIS)	5029	1.0	73,455	1.0	76,547
Fiscal Management/Administrative Officer	829	1.0	64,788	1.0	69,261
Assistant Public Defender IV	828	10.0	532,642	10.0	566,077
Chief Investigator	828	1.0	68,754	1.0	70,789
Social Casework Supervisor	826	1.0	52,281	1.0	54,263
Deputy Chief Investigator	5426	1.0	55,986	1.0	58,153
Senior Social Service Caseworker	5023	2.0	83,323	2.0	113,585
System Analyst	5423	1.0	47,413	1.0	51,371
Investigator I	5423	2.0	106,511	2.0	109,776
Social Service Caseworker	5021	3.0	156,660	3.0	139,494
Investigator II	5421	4.0	180,161	4.0	188,746
Interpreter	5420	2.0	81,380	2.0	84,031
Case Management Coordinator	5019	5.0	246,974	5.0	257,926
Intake Coordinator/Supervising Clerk	5418	1.0	39,380	1.0	40,593
Confidential Secretary	817	1.0	39,170	1.0	40,345
Administrative Secretary	5417	4.0	166,497	4.0	173,378
Legal Secretary I	5415	4.0	141,137	4.0	146,125
Legal Secretary II	5413	4.0	124,276	4.0	131,029
Intake Technician	5413	5.0	159,502	5.0	168,690
Data Entry Aide	5410	2.5	80,830	2.5	83,874
Subtotal		93.5	\$5,517,592	93.5	\$5,782,296
Turnover			(111,827)		(132,598)
Program Reduction				(1.0)	(68,292) (1)
<b>Total Salaries</b>		93.5	\$5,405,765	92.5	\$5,581,406

## **Office of the Public Defender**

		F	Y 2007	FY 2008		
	Grade	FTE	Cost	FTE	Cost	
Benefits						
Retirement			1,033,298		1,196,325	
Medical			822,444		908,591	
Medical Benefits Salary Disbursement			14,014		14,014	
FICA			406,847		421,825	
Retiree Health			166,909		202,645	
Payroll Accrual			27,819		28,871	
<b>Total Salaries and Benefits</b>		93.5	\$7,877,096	92.5	\$8,353,677	
Cost Per FTE Position			84,247		90,310	
Statewide Benefit Assessment			204,900		216,884	
Payroll Costs		93.5	\$8,081,996	92.5	\$8,570,561	
Purchased Services						
Medical Services			20,000		20,000	
Training and Educational Services			-		1,000	
Information Technology			58,146		78,594	
Management and Consultant Services			-		2,000	
Clerical and Temporary Services			86,068		66,400	
Other Contract Services			28,864		26,000	
Total			\$193,078		\$193,994	
<b>Total Personnel</b>		93.5	\$8,275,074	92.5	\$8,764,555	
Distribution by Source of Funds						
General Revenue		91.5	8,062,364	91.5	8,606,074	
Federal Funds		2.0	212,710	1.0	158,481	
<b>Total: All Funds</b>		93.5	\$8,275,074	92.5	\$8,764,555	

This page was intentionally left blank.

# **Natural Resources**

# **Department of Environmental Management Agency Summary**

	FY 2007		FY 2008		
	FTE	Cost	FTE	Cost	
Distribution by Category					
Classified	496.3	27,559,877	490.4	27,676,112	
Unclassified	9.0	847,291	9.0	870,939	
Overtime		916,500		955,321	
Turnover	-	(43,980)	-	(791,808)	
Program Reduction	-		(10.0)	(844,188)	
Cost Allocations To Other Programs	(8.0)	(629,796)	(10.0)	(811,821)	
Cost Allocations From Other Programs	8.0	629,796	10.0	811,821	
Total Salaries	505.3	\$29,279,688	489.4	\$27,866,376	
Benefits					
Retirement		5,211,999		5,584,910	
Medical		5,024,316		5,287,725	
FICA		2,307,594		2,248,634	
Retiree Health		854,351		981,328	
Holiday Pay		307,000		275,098	
Payroll Accrual		138,099		129,187	
<b>Total Salaries and Benefits</b>	505.3	\$43,123,047	489.4	\$42,373,258	
Cost Per FTE Position		85,341		86,582	
Temporary and Seasonal		2,167,000		2,285,450	
Unemployment Compensation				76,752	
Statewide Benefit Assessment		1,099,044		1,090,239	
Payroll Costs	505.3	\$46,389,091	489.4	\$45,825,699	
Purchased Services					
Medical Services		65,007		83,016	
Design and Engineering Services		4,788,650		4,328,256	
Training and Educational Services		103,500		71,410	
Buildings and Grounds Maintenance		325,500		406,598	
Information Technology		105,000		-	

# **Department of Environmental Management Agency Summary**

	F	Y 2007	FY 2008		
	FTE	Cost	FTE	Cost	
Legal Services		4,091		2,000	
Management and Consultant Services		1,359,441		728,285	
Clerical and Temporary Services		45,400		55,150	
Other Contract Services		25,000		-	
University and College Services		670,125		200,125	
Total		\$7,491,714		\$5,874,840	
Total Personnel	505.3	\$53,880,805	489.4	\$51,700,539	
Distribution by Source of Funds					
General Revenue	299.3	27,744,606	288.5	27,038,813	
Federal Funds	127.4	16,373,739	123.1	15,558,997	
Restricted Receipts	77.1	9,606,353	76.3	8,938,979	
Other Funds	1.5	156,107	1.5	163,750	
Total: All Funds	505.3	\$53,880,805	489.4	\$51,700,539	

## **Department of Environmental Management Office of the Director**

	FY 2007 FY 2			'Y 2008		
	<b>Grade</b>	FTE	Cost	FTE	Cost	•
Classified						
Assoc. Director, Financial & Central Mgmt	0141A	1.0	100,721	1.0	107,742	
Chief, Strategic Planning & Policy	0138A	1.0	91,103	1.0	98,514	
Chief, Management Services	0138A	1.0	82,489	1.0	86,015	
Deputy Chief Legal Services	0137A	4.0	343,987	4.0	357,532	
Administrator, Financial Management	0137A	1.0	81,085	1.0	83,476	
Assistant to the Director	0136A	3.0	248,152	3.0	249,829	
Legal Counsel	0132A	3.0	171,106	2.0	119,806	(
Programming Services Officer	0131A	2.0	137,036	2.0	141,421	
Chief Information & Public Relations	0129A	1.0	63,774	1.0	65,687	
Programmer/Analyst I SQL-Unix	0328A	1.0	62,128	1.0	64,268	
Chief Implementation Aide	0328A	1.0	62,004	1.0	63,846	
Senior Environmental Planner	0327A	1.0	59,328	1.0	61,032	
Fiscal Management Officer	0326A	1.0	63,107	1.0	65,972	
Administrative Officer	0324A	1.0	47,509	1.0	48,934	
Senior Accountant	0323A	1.0	45,057	1.0	46,392	
Management & Methods Analyst	0322A	1.0	47,765	1.0	49,955	
Assistant Administration Officer	0321A	1.0	48,383	1.0	49,816	
Technical Staff Assistant	0320A	2.0	86,973	2.0	89,539	
Accountant	0320A	1.0	36,561	1.0	38,959	
Information Services Technician II	0320A	1.0	45,756	1.0	47,111	
Legal Assistant	0119A	2.0	79,072	2.0	85,923	
Research Technician	0119A	1.0	42,917	1.0	44,777	
Chief Clerk	0316A	1.0	37,140	1.0	39,197	
Clerk Secretary	0116A	1.0	35,798	1.0	38,221	
Information Services Technician I	0316A	1.0	41,332	1.0	42,547	
Licensing Aide	0315A	4.0	151,053	4.0	158,163	
Fiscal Clerk	0314A	2.0	70,144	2.0	73,279	
Sr. Word Processing Typist	0312A	1.0	28,800	1.0	30,564	
Subtotal		42.0	\$2,410,280	41.0	\$2,448,517	
Unclassified						
Director of Environmental Management	0948F	1.0	130,152	1.0	130,152	
Chief Hearing Officer	0711F	1.0	119,664	1.0	123,550	
Chair, Coord. Team - Bays, Rivers, Wtrsheds	0839	1.0	86,875	1.0	89,481	
Executive Counsel	0839A	1.0	86,875	1.0	89,841	
Hearing Officer	0914F	2.0	231,318	2.0	238,830	

## **Department of Environmental Management Office of the Director**

		FY 2007		F		
	<u>Grade</u>	FTE	Cost	FTE	Cost	
Administrative Assistant	0829A	1.0	68,952	1.0	71,192	
Clerk Secretary	116	1.0	31,282	1.0	32,756	
Subtotal		8.0	\$755,118	8.0	\$775,802	
Overtime			5,000		2,000	
Turnover			(7,704)		(80,684)	
Program Reduction		-	-	(5.0)	(464,136)	(2)
Cost Allocations: To Natural Resources		(1.0)	(46,546)	(1.0)	(47,915)	
Cost Allocations: To Env. Protection		(2.0)	(215,000)	(3.0)	(315,000)	
Cost Allocations: From Environmental Protect	tion	3.0	262,250	3.0	246,406	
Cost Allocations: From Natural Resources		1.0	106,000	2.0	100,000	
<b>Total Salaries</b>		51.0	\$3,269,398	45.0	\$2,664,990	
Benefits						
Retirement			640,033		556,160	
Medical			463,707		440,300	
FICA			250,520		204,660	
Retiree Health			107,357		97,796	
Payroll Accrual			17,981		15,302	
<b>Total Salaries and Benefits</b>		51.0	\$4,748,996	45.0	\$3,979,208	
Cost Per FTE Position			93,118		88,427	
Temporary and Seasonal			48,500		48,500	
Unemployment Compensation			-		25,584	
Statewide Benefit Assessment			135,138		104,430	
Payroll Costs		51.0	\$4,932,634	45.0	\$4,157,722	
Purchased Services						
Medical Services			607		-	
Design and Engineering Services			908,350		377,350	
Legal Services			2,891		2,000	
Information Technology			105,000		-	

## **Department of Environmental Management Office of the Director**

	FY 2		Y 2007	F	Y 2008
	<b>Grade</b>	FTE	Cost	FTE	Cost
Management and Consultant Services			452,041		181,207
Clerical and Temporary Services			16,000		15,000
University and College Services			100,000		50,000
Total			\$1,584,889		\$625,557
<b>Total Personnel</b>		51.0	\$6,517,523	45.0	\$4,783,279
Distribution by Source of Funds					
General Revenue		31.0	3,298,514	26.0	2,550,659
Federal Funds		-	1,410,031	-	456,097
Restricted Receipts		20.0	1,808,978	19.0	1,776,523
Total: All Funds		51.0	\$6,517,523	45.0	\$4,783,279

		FY 2007		FY 2008		
	Grade	FTE	Cost	FTE	Cost	
Classified						
Assoc. Director. for Natural Resources	0143A	1.0	99,326	1.0	102,067	
Chief, Division of Parks & Recreation	0138A	1.0	91,384	1.0	94,117	
Chief, Division of Fish and Wildlife	0138A	1.0	73,708	1.0	75,919	
Chief, Division of Forest Environment	0138A	1.0	72,964	1.0	75,919	
Chief, Div. of Agriculture & Res. Marketing	0138A	1.0	91,195	1.0	93,880	
Chief, Division of Enforcement	0138A	1.0	83,511	1.0	86,616	
Chief, Division of Planning & Development	0138A	1.0	87,307	-	-	
Chief, Office of Criminal Investigation	0137A	1.0	88,786	1.0	91,432	
Public Health Veterinarian	0136A	2.0	145,930	2.0	148,118	
Supervising Civil Engineer	0135A	1.0	83,287	1.0	85,751	
Deputy Chief, Parks & Recreation	0134A	1.0	80,149	1.0	82,526	
Supervising Environmental Scientist	0134A	1.0	76,037	1.0	80,140	
Deputy Chief, Planning & Development	0134A	1.0	80,006	1.0	82,382	
Superintendent of State Parks	0134A	1.0	79,954	1.0	82,108	
Deputy Chief, Enforcement	0134A	1.0	76,343	-	-	
Environmental Police Officer 4	0133A	1.0	77,813	1.0	80,110	
Principal Civil Engineer	0133A	3.0	220,929	3.0	227,285	
Supv. Land Conservation & Acquisition	0132A	1.0	69,632	1.0	74,534	
Principal Environmental Scientist	0132A	2.0	129,700	2.0	136,160	
Deputy Chief, Freshwater Fisheries	0132A	1.0	74,507	1.0	76,708	
Deputy Chief, Wildlife	0132A	1.0	73,890	1.0	76,088	
Deputy Chief, Marine Fisheries	0132A	1.0	73,169	1.0	75,363	
Deputy Chief, Forest Environment	0132A	1.0	53,863	1.0	55,479	
Deputy Chief, Agriculture & Res. Marketing	0132A	1.0	74,266	1.0	76,466	
Environmental Criminal Investigator III	0132A	1.0	53,863	1.0	55,479	
Programming Services Officer	0131A	1.0	67,484	1.0	69,509	
State Ports Manager	0131A	1.0	51,828	1.0	53,383	
Supervising Biologist	0130A	3.0	195,356	3.0	201,307	
Senior Environmental Scientist	0130A	1.0	68,404	1.0	70,393	
Environmental Police Officer 3	0130A	3.0	199,649	3.0	212,344	
Environmental Criminal Investigator II	0129A	1.0	67,476	1.0	69,841	
Regional Park Manager	0329A	5.0	322,806	5.0	336,150	
Principal Environmental Planner	0329A	1.0	65,281	1.0	67,193	
Supervising Forester	0329A	4.0	259,897	4.0	269,250	
Research Vessel Captain	0329A	1.0	63,161	1.0	66,200	
Chief Implementation Aide	0328A	1.0	62,085	1.0	63,923	
Environmental Police Officer 2	0328A	5.0	309,093	5.0	326,832	
Administrative Court Officer	0328A	2.0	121,307	2.0	125,377	

(3)

(4)

		FY 2007		FY 2007		2007 FY 2008		
	Grade	FTE	Cost	FTE	Cost			
Principal Biologist	0327A	18.0	986,034	17.0	940,826			
Senior Environmental Planner	0327A	2.0	119,673	2.0	123,183			
Engineer Tech IV	0327A	2.0	119,210	2.0	123,470			
State Hunter Safety Coordinator	0326A	2.0	114,225	2.0	120,194			
Environmental Police Officer 1	0326A	23.0	1,223,407	22.0	1,176,483			
Principal Forester	0326A	1.0	56,635	1.0	58,271			
Senior Planner	0326A	1.0	58,586	1.0	60,291			
Environmental Criminal Investigator I	0326A	1.0	41,322	1.0	47,546			
Assistant Regional Park Manager	0325A	4.0	219,887	4.0	226,459			
Senior Biologist	0325A	3.0	144,513	3.0	153,198			
Administrative Officer	0124A	1.0	48,562	1.0	51,430			
Research Vessel 1st Mate	0124A	1.0	48,343	1.0	52,221			
Agriculture Marketing Specialist	0124A	2.0	100,252	2.0	106,131			
Senior Natural Resource Specialist	0323A	2.0	102,992	2.0	106,040			
Senior Plant Pathologist	0323A	2.0	99,627	2.0	104,182			
Biologist	0322A	2.0	85,505	2.0	90,169			
Veterinary Paramedic	0322A	1.0	42,327	1.0	45,274			
Supvr Hvy Mtr Equip Mechanic/Operator	0322A	1.0	49,295	1.0	50,707			
District Resource Manager	0321A	2.0	96,254	2.0	99,083			
Principal Forest Ranger	0321A	2.0	96,335	2.0	99,165			
Assistant Administration Officer	0321A	1.0	47,096	1.0	48,480			
Electrician Supervisor	0320A	2.0	83,275	2.0	87,072			
Park Ranger Program Coordinator	0320A	1.0	44,278	1.0	45,589			
Park Manager	0320A	5.0	220,896	5.0	230,810			
Golf Course Maintenance Supervisor	0320A	1.0	41,782	1.0	42,981			
Technical Staff Assistant	0320A	1.0	46,529	1.0	47,915			
Supervisor, Inspection Ps & Pt Dis Control	0320A	1.0	35,994	1.0	38,059			
Plant Pathologist	0320A	2.0	86,060	2.0	88,589			
Assistant Business Management Officer	0319A	1.0	40,062	1.0	42,266			
Senior Forest Ranger	0318A	7.0	294,488	7.0	307,283			
Heavy Motor Equip Mechanic/Operator	0318A	5.0	196,310	5.0	204,304			
Senior Computer Operator	0318A	1.0	41,695	1.0	42,929			
Marine Maintenance Supervisor	0317G	2.0	79,612	2.0	82,969			
Chief Clerk	0B16A	2.0	83,181	2.0	87,509			
Assistant District Resource Manager	0316A	7.0	276,647	7.0	287,635			
Communication Systems Operator	0316A	6.0	215,320	6.0	221,229			
Clerk Secretary	0316A	1.0	31,282	1.0	33,181			
Data Control Clerk	0315A	2.0	76,275	2.0	77,549			
Storekeeper	0315A	1.0	38,186	1.0	40,400			

		F	FY 2007		TY 2008	
	<u>Grade</u>	FTE	Cost	FTE	Cost	
Park Caretaker Supervisor	0314G	10.0	380,419	10.0	386,434	
Heavy Motor Equipment Operator	0314G	4.0	154,852	4.0	157,050	
Carpenter	0314G	2.0	70,295	2.0	74,461	
Senior Reconciliation Clerk	0314A	2.0	62,922	2.0	69,476	
Fiscal Clerk	0314A	1.0	30,009	1.0	32,474	
Senior Maintenance Technician	0314G	2.0	67,984	2.0	72,980	
Senior Gardener	0313G	1.0	31,933	1.0	32,689	
Fish Hatchery Supervisor	0313G	3.0	108,263	3.0	111,509	
Pier Supervisor	0313G	2.0	75,768	2.0	78,019	
Senior Janitor	0312A	1.0	36,012	1.0	37,758	
Senior Word Processing Typist	0312A	3.0	105,269	3.0	108,489	
Groundskeeper	0311G	2.0	73,660	2.0	75,840	
Semi-Skilled Laborer	0310G	21.0	737,503	23.0	760,632	(6)
Laborer	0308G	5.0	169,378	4.0	134,944	(5)
Senior Clerk	0308G	1.0	30,791	1.0	31,699	
Clerk Typist	0307A	1.0	32,675	1.0	34,374	
Subtotal		241.0	\$12,065,031	238.0	\$12,136,249	
Overtime			881,500		921,115	
Turnover			(813)		(10,101)	
Program Reduction		-	-	(2.0)	(94,102)	(7)
Cost Allocations: From Office of the Director	•	1.0	46,546	1.0	47,915	
Cost Allocations: To Office of the Director		(1.0)	(106,000)	(1.0)	(100,000)	
Cost Allocations: To Env. Protection			-	(1.0)	(102,500)	
<b>Total Salaries</b>		241.0	\$12,886,264	235.0	\$12,798,576	
Benefits						
Retirement			2 125 004		2 450 217	
Medical			2,135,994 2,393,013		2,450,317 2,527,656	
			, ,		, ,	
FICA			1,064,413		1,094,144	
Retiree Health			340,055		428,761	
Holiday Pay			307,000		273,098	
Payroll Accrual			49,831		49,360	
<b>Total Salaries and Benefits</b>		241.0	\$19,176,570	235.0	\$19,621,912	
Cost Per FTE Position			79,571		83,497	

		FY 2007		I	<b>FY 2008</b>
	<u>Grade</u>	FTE	Cost	FTE	Cost
Temporary and Seasonal			2,083,500		2,201,950
Statewide Benefit Assessment			512,845		511,691
Payroll Costs		241.0	\$21,772,915	235.0	\$22,335,553
Purchased Services					
Medical Services			61,000		79,816
Design and Engineering Services			758,100		1,104,729
Training and Educational Services			90,000		70,410
Buildings and Grounds Maintenance			320,500		404,598
Management and Consultant Services			785,400		417,078
Clerical and Temporary Services			20,000		29,753
Other Contract Services			25,000		-
University and College Services			500,125		100,125
Total			\$2,560,125		\$2,206,509
<b>Total Personnel</b>		241.0	\$24,333,040	235.0	\$24,542,062
Distribution by Source of Funds					
General Revenue		175.0	14,882,372	168.0	14,963,288
Federal Funds		54.5	7,062,592	54.5	7,343,750
Restricted Receipts		10.0	2,231,969	11.0	2,071,274
Other Funds		1.5	156,107	1.5	163,750
<b>Total: All Funds</b>		241.0	\$24,333,040	235.0	\$24,542,062

## **Department of Environmental Management Bureau of Environmental Protection**

		FY 2007		F	Y 2008	
	Grade	FTE	Cost	FTE	Cost	
Classified						
Asst. Director, Air, Waste & Compliance	0140A	1.0	95,816	1.0	100,812	
Assistant Director of Water Resources	0140A	1.0	97,686	1.0	101,834	
Chief of Waste Management	0138A	1.0	85,286	1.0	90,406	
Chief, Air Resources	0138A	1.0	92,495	1.0	95,235	
Chief, Compliance & Inspection	0138A	1.0	91,103	1.0	93,835	
Chief, Technical & Customer Assistance	0138A	1.0	91,264	1.0	93,899	
Chief of Groundwater & Wetland Protection	0138A	1.0	90,201	1.0	92,882	
Chief of Surface Water Protection	0138A	1.0	90,023	1.0	94,126	
Environmental Response Coordinator	0138A	1.0	92,119	1.0	96,359	
Administrator of Sustainable Watersheds	0138 A	1.0	92,551	1.0	95,291	
Deputy Chief Watersheds & Standards	0136A	2.0	168,282	2.0	173,241	
Supervising Sanitary Engineer	0135A	4.0	329,829	4.0	339,452	
Associate Supervising Sanitary Engineer	0134A	5.0	459,630	4.0	394,238	(8)
Supervising Environmental Scientist	0134A	9.0	703,319	9.0	728,255	
Supervising Air Quality Specialist	0134A	3.0	227,165	3.0	238,982	
Principal Sanitary Engineer	0333A	10.0	752,738	10.0	751,604	
Principal Civil Engineer	0333A	2.0	150,267	2.0	154,626	
Principal Environmental Scientist	0332A	12.0	850,859	12.0	860,451	
Principal Air Quality Specialist	0332A	4.0	285,008	4.0	294,657	
Oil, Hazardous Material Specialist 3	0332A	1.0	70,069	1.0	72,119	
Supervising Environmental Planner	0331A	2.0	122,192	2.0	127,430	
Senior Sanitary Engineer	0331A	10.0	650,386	9.0	629,095	(8)
Programming Services Officer	0331A	3.0	181,684	3.0	184,348	
Senior Air Quality Specialist	0330A	7.0	456,306	7.0	470,593	
Senior Environmental Scientist	0330A	17.0	1,082,725	17.0	1,084,457	
Principal Environmental Planner	0329A	1.0	65,181	1.0	67,094	
Oil, Hazardous Material Specialist 2	0329A	3.0	183,929	3.0	199,949	
Chief Implementation Aide	0328 A	1.0	56,921	1.0	61,138	
Civil Engineer	0327A	1.0	52,283	1.0	53,831	
Engineering Technician IV	0327A	1.0	60,598	1.0	62,372	
Oil, Hazardous Material Specialist 1	0327A	1.0	54,359	1.0	55,929	
Sanitary Engineer	0327A	14.0	706,559	14.0	695,010	
Senior Environmental Planner	0327A	4.0	209,577	4.0	224,190	
Air Quality Specialist	0326A	10.0	553,217	10.0	545,940	
Environmental Scientist	0326A	30.0	1,666,722	30.0	1,615,745	
Junior Sanitary Engineer	0326A	11.9	616,201	12.0	552,913	

## **Department of Environmental Management Bureau of Environmental Protection**

		FY 2007		F	Y 2008	
	Grade	FTE	Cost	FTE	Cost	
Administrative Officer	0124A	2.0	107,143	2.0	110,276	
Engineering Technician III	0323A	6.0	312,898	6.0	322,036	
Supervising Environmental Quality Spec.	0323A	1.0	45,049	1.0	46,392	
Office Manager	0123A	2.0	102,127	2.0	105,125	
Implementation Aide	0122 A	2.0	86,242	2.0	88,415	
Technical Staff Assistant	0320A	2.0	86,870	2.0	92,133	
Environmental Quality Technician	0319A	3.0	123,323	3.0	128,757	
Chief Clerk	0316A	1.0	41,695	1.0	43,036	
Clerk Secretary	0316A	1.4	45,765	1.4	47,282	
Data Control Clerk	0315A	8.0	291,780	8.0	300,479	
Electronic Computer Operator	0315A	2.0	76,996	2.0	79,941	
Sr. Word Processing Typist	0312A	2.0	67,839	2.0	70,496	
Data Entry Operator	0310A	1.0	28,538	1.0	29,892	
Senior Clerk Typist	0309A	1.0	33,751	1.0	34,748	
Subtotal		213.3	\$13,084,566	211.4	\$13,091,346	
Unclassified						
Executive Assistant	836	1.0	92,173	1.0	95,137	
Subtotal	000	1.0	\$92,173	1.0	\$95,137	
		200	<i></i>		<i><i><i></i></i></i>	
Overtime			30,000		32,206	
Turnover			(35,463)		(701,023)	
Program Reduction		-	-	(3.0)	(285,950)	(9)
Cost Allocations: To Office of the Director		(4.0)	(262,250)	(4.0)	(246,406)	
Cost Allocations: From Natural Resources		-	-	1.0	102,500	
Cost Allocations: From Office of the Director		3.0	215,000	3.0	315,000	
<b>Total Salaries</b>		213.3	\$13,124,026	209.4	\$12,402,810	
Benefits						
Retirement			2,435,972		2,578,433	
Medical			2,167,596		2,319,769	
FICA			992,661		949,830	
Retiree Health			406,939		454,771	

## **Department of Environmental Management Bureau of Environmental Protection**

	]	F <b>Y 2007</b>	FY 2008		
	Grade FTE	Cost	FTE	Cost	
Holiday		-		2,000	
Payroll Accrual		70,287		64,525	
<b>Total Salaries and Benefits</b>	213.3	\$19,197,481	209.4	\$18,772,138	
Cost Per FTE Position		90,002		89,647	
Temporary and Seasonal		35,000		35,000	
Unemployment Compensation		-		51,168	
Statewide Benefit Assessment		451,061		474,118	
Payroll Costs	213.3	\$19,683,542	209.4	\$19,332,424	
Purchased Services					
Medical Services		3,400		3,200	
Design and Engineering Services		3,122,200		2,846,177	
Training and Educational Services		13,500		1,000	
Buildings and Grounds Maintenance		5,000		2,000	
Legal Services		1,200		-	
Management & Consultant Services	Ň	122,000		130,000	
Clerical and Temporary Services		9,400		10,397	
University and College Services		70,000		50,000	
Total		\$3,346,700		\$3,042,774	
<b>Total Personnel</b>	213.3	\$23,030,242	209.4	\$22,375,198	
Distribution by Source of Funds					
General Revenue	93.3	9,563,720	94.5	9,524,866	
Federal Funds	72.9	7,901,116	68.6	7,759,150	
Restricted Receipts	47.1	5,565,406	46.3	5,091,182	
<b>Total: All Funds</b>	213.3	\$23,030,242	209.4	\$22,375,198	

# **Coastal Resources Management Council**

		FY 2007		FY 2008	
	<b>Grade</b>	FTE	Cost	FTE	Cost
Classified					
Deputy Director	0140	1.0	99,122	1.0	102,095
Supervising Civil Engineer (Water Resrcs)	0335	1.0	78,815	1.0	80,827
Supervising Environmental Scientist	0334	1.0	77,880	1.0	81,789
Principal Civil Engineer (NR)	0333	2.0	148,918	2.0	155,846
Principal Environmental Scientist	0333	1.0	68,827	1.0	70,810
Technical Support Specialist II	0332	1.0	71,432	1.0	73,550
Coastal Policy Analyst	0332	2.0	123,231	2.0	128,046
Chief Resource Specialist	0131	1.0	65,919	1.0	71,181
Senior Environmental Scientist	0330	5.0	297,795	5.0	313,321
Marine Resources Specialist	0327	1.0	54,710	1.0	56,278
Engineering Tech IV	0327	1.0	59,343	1.0	61,098
Fiscal Management Officer	0B26	1.0	62,844	1.0	65,828
Coastal Geologist	0326	1.0	55,016	1.0	56,666
Administrative Officer	0324	1.0	52,368	1.0	55,520
Office Manager	0323	1.0	51,001	1.0	54,097
Engineering Technician III	0323	1.0	51,976	1.0	53,520
Applications Coordinator	0320	1.0	43,906	1.0	46,580
Data Control Clerk	0315	1.0	38,389	1.0	39,540
Information Aide	0315	1.0	37,349	1.0	39,460
Data Entry Operator	0310	1.0	29,189	1.0	30,751
Subtotal		26.0	\$1,568,030	26.0	\$1,636,803
Unclassified					
Director	0845	1.0	134,781	1.0	138,824
Aquaculture Coordinator	0829	1.0	64,844	1.0	66,269
Dredging Coordinator	0829	1.0	57,408	1.0	64,844
Public Education Outreach Specialist	0824	1.0	43,085	1.0	44,838
Subtotal		4.0	\$300,118	4.0	\$314,775
Overtime			22,000 (1)		12,000
Turnover			(35,041)		(62,376)
<b>Total Salaries</b>		30.0	\$1,855,107	30.0	\$1,901,202

# **Coastal Resources Management Council**

		FY 2007		FY 2008		
	<b>Grade</b>	FTE	Cost	FTE	Cost	
Benefits						
Retirement			337,368		392,389	
Medical			300,767		359,698	
Medical Benefits Salary Disbursements			2,002		2,002	
FICA			140,233		144,524	
Retiree Health			58,407		69,783	
Payroll Accrual			9,497		10,061	
<b>Total Salaries and Benefits</b>		30.0	\$2,703,381	30.0	\$2,879,659	
Cost Per FTE Position			90,113		95,989	
Statewide Benefit Assessment			69,658		73,679	
Payroll Costs		30.0	\$2,773,039	30.0	\$2,953,338	
Purchased Services						
Legal Services			126,000		126,000	
Management and Consultant Services			5,000		5,000	
Clerical and Temporary Services			25,653		25,500	
Other Contract Services			82,920		82,920	
University and College Services			444,491		24,162	
Total			\$684,064		\$263,582	
<b>Total Personnel</b>		30.0	\$3,457,103	30.0	\$3,216,920	
Distribution by Source of Funds						
General Revenue		18.0	1,768,115	18.0	1,866,950	
Federal Funds		12.0	1,688,988	12.0	1,349,970	
<b>Total: All Funds</b>		30.0	\$3,457,103	30.0	\$3,216,920	

## **State Water Resources Board**

		FY 2007		FY 2008		
	Grade	FTE	Cost	FTE	Cost	
Classified						
Staff Director	137A	1.0	80,986	1.0	83,303	
Supervising Civil Engineer	135A	1.0	77,860	1.0	81,163	
Programming Services Officer	131A	3.0	174,007	3.0	179,225	
Supervising Planner	131A	1.0	61,616	1.0	63,464	
Real Estate Appraisal I	327A	1.0	58,485	1.0	61,225	
Personnel Aide	319A	1.0	34,292	1.0	34,509	
Subtotal		8.0	\$487,246	8.0	\$502,889	
Unclassified						
General Manager	845A	1.0	127,253	1.0	135,966	
<b>Total Salaries</b>		9.0	\$614,499	9.0	\$638,855	
Benefits						
Retirement			113,068		132,690	
Medical			84,871		98,731	
FICA			45,177		46,500	
Retiree Health			19,043		23,192	
Payroll Accrual			3,184		3,372	
<b>Total Salaries and Benefits</b>		9.0	\$879,842	9.0	\$943,340	
Cost Per FTE Position			97,760		104,816	
Statewide Benefit Assessment			23,351		24,915	
Payroll Costs		9.0	\$903,193	9.0	\$968,255	
Purchased Services						
Design and Engineering Services			833,100		683,100	
Buildings and Grounds Maintenance			10,800		10,800	
Management and Consultant Services			23,500		23,500	
Other Contract Services			126,468		-	
Total			\$993,868		\$717,400	
<b>Total Personnel</b>		9.0	\$1,897,061	9.0	\$1,685,655	

## **State Water Resources Board**

		FY 2007		FY 2008	
	<u>Grade</u>	FTE	Cost	FTE	Cost
Distribution by Source of Funds					
General Revenue		9.0	1,497,061	9.0	1,685,655
Restricted Receipts		-	400,000	-	-
Total: All Funds		9.0	\$1,897,061	9.0	\$1,685,655

## Transportation

## Department of Transportation Agency Summary

	FY 2007		FY 2008		
	FTE	Cost	FTE	Cost	
Distribution by Category					
Classified	780.7	40,297,025	780.7	41,991,128	
Unclassified	6.0	424,345	6.0	283,786	
Overtime		2,108,904		2,224,254	
Turnover		(2,108,872)		(2,380,470)	
Cost Allocations to Other Programs		(1,726,153)		-	
Cost Allocations from Other Programs		1,726,153		-	
<b>Total Salaries</b>	786.7	\$40,721,402	786.7	\$42,118,698	
Benefits					
Retirement		7,326,947		8,508,775	
Medical		7,675,606		9,612,990	
FICA		3,143,092	3,321		
Retiree Health		1,212,859		1,461,612	
Holiday Pay		37,739		37,739	
Payroll Accrual		207,080		220,584	
<b>Total Salaries and Benefits</b>	786.7	\$60,324,725	786.7	\$65,281,466	
Cost Per FTE Position		76,681		82,981	
Workers Compensation		4,032		4,032	
Temporary and Seasonal		-		1,323,604	
Statewide Benefit Assessment		1,469,104		1,557,731	
Payroll Costs	786.7	\$61,797,861	786.7	\$68,166,833	
Purchased Services					
Medical Services		20,406		20,403	
Design and Engineering Services		31,437,959		31,449,959	
Training and Education Services		90,692		90,693	
Buildings and Grounds Maintenance		489,353		489,353	
Information Technology		494,802		494,802	
Legal Services		56,822		56,822	
Management and Consultant Services		115,333		1,390,481	

## Department of Transportation Agency Summary

	FY 2007		F	Y 2008
	FTE	Cost	FTE	Cost
Clerical and Temporary Services		3,710		3,710
Other Contract Services		1,777,334		1,777,334
University and College Services		193,568		193,568
Total		\$34,679,979		\$35,967,125
<b>Total Personnel</b>	786.7	\$96,477,840	786.7	\$104,133,958
Distribution by Source of Funds				
Federal Funds	442.9	65,718,900	454.7	73,812,420
GARVEE	-	[5,323,419]	-	[5,812,839]
General Obligation Bonds	-	[6,222,000]	-	[6,781,493]
Other Funds	342.1	30,510,743	330.3	30,052,368
Restricted Receipts	1.7	248,197	1.7	269,170
<b>Total: All Funds</b>	786.7	\$96,477,840	786.7	\$104,133,958

## Department of Transportation Central Management

		FY 2007		FY 2008	
	Grade	FTE	Cost	FTE	Cost
Classified					
Deputy Director (DOT)	00143 A	1.0	135,655	1.0	142,744
Admstr For Hwgy & Brdge Const Oper	00140 A	1.0	99,755	-	-
Admin For Policy & Com Aff (DOT)	00139 A	1.0	95,466	1.0	98,423
Admnstr For Property/ Real Estate	00139 A	1.0	69,306	1.0	69,306
Chief Of Legal Services	00139 A	1.0	95,412	1.0	98,194
Chf Public Affairs Officer (DOT)	00137 A	1.0	80,025	1.0	82,340
Deputy Chf Of Legal Services	00137 A	2.0	292,312	2.0	170,888
Chf Facilities Mgmt Officer	02835 A	1.0	81,764	1.0	84,198
Senior Legal Counsel	00134 A	2.0	150,026	3.0	240,688
Investigative Auditor	00133 A	1.0	75,953	1.0	78,257
Legal Counsel	00132 A	1.1	70,424	1.1	72,536
Highway Safety Prgm Coord (DOT)	02831 A	2.0	135,507	2.0	252,812
Legislative Liaison Officer	00131 A	1.0	63,535	1.0	66,487
Programming Services Officer	00131 A	1.0	63,597	1.0	68,822
Chf Of Info & Public Relations	00129 A	1.0	65,512	1.0	67,432
Chief Implementation Aide	00128 A	1.0	46,195	1.0	46,195
Programmer/Analyst I (Oracle)	00128 A	2.0	126,878	2.0	130,581
Office Manager	00123 A	1.0	45,822	1.0	49,154
Senior Accountant	00023 A	1.0	46,890	1.0	48,687
Asst Adm Off	00121 A	1.0	47,026	1.0	48,398
Information & Public Relations Spec	00121 A	1.0	36,123	1.0	38,133
Legal Assistant	00119 A	1.0	35,843	1.0	38,228
Executive Assistant	00118 A	1.0	42,773	1.0	44,025
Clerk Secretary	00K16 A	1.0	43,274	1.0	44,555
Data Control Clerk	00015 A	1.0	36,197	1.0	38,019
Prin Preaudit Clerk	00014 A	1.0	37,984	1.0	39,111
Sr Word Processing Typist	00012 A	1.0	32,101	1.0	33,741
Subtotal		31.1	\$2,151,355	31.1	\$2,191,954
Unclassified					
Director, Department of Transportation	00947KF	1.0	157,548	1.0	117,137
Administrative Assistant	00825 A	2.0	110,515	2.0	113,829
Assistant Legal Counsel (Transportation)	00822 A	1.0	50,425	1.0	52,820
Highway Safety Prgm Coord (DOT)	02831 A	2.0	105,857	2.0	-
Subtotal		6.0	\$424,345	6.0	\$283,786

## Department of Transportation Central Management

		F	'Y 2007	I	FY 2008
	<b>Grade</b>	FTE	Cost	FTE	Cost
Overtime			-		15,350
Turnover			(407,460)		(54,448)
Cost Allocations from Payroll Clearing - Infr Engr.			145,466		-
<b>Total Salaries</b>		37.1	\$2,313,706	37.1	\$2,436,642
Benefits					
Retirement			428,587		504,562
Medical			335,089		397,193
FICA			168,359		185,810
Retiree Health			77,608		92,569
Payroll Accrual			11,852		12,844
<b>Total Salaries and Benefits</b>		37.1	\$3,335,201	37.1	\$3,629,620
Cost Per FTE Position			89,898		97,833
Statewide Benefit Assessment			88,505		94,694
Payroll Costs		37.1	\$3,423,706	37.1	\$3,724,314
Purchased Services					
Medical Services			45		45
Training and Educational Services			10,000		10,000
Legal Services			51,667		51,667
Clerical and Temporary Services			1,682		1,682
Other Contract Services			897,069		897,069
Total			\$960,463		\$960,463
<b>Total Personnel</b>		37.1	\$4,384,169	37.1	\$4,684,777
Distribution by Source of Funds					
Federal Funds		3.0	1,178,393	3.0	1,264,253
Other Funds		34.1	3,205,776	34.1	3,420,524
<b>Total: All Funds</b>		37.1	\$4,384,169	37.1	\$4,684,777

## Department of Transportation Management and Budget

		FY 2007		FY 2008		
	<b>Grade</b>	FTE	Cost	FTE	Cost	
Classified						
Transprt Supprt Admstr (DOT)	00145 A	1.0	123,990	1.0	127,686	
Asst Dir For Admistr Svs (DOT)	00143 A	1.0	112,939	1.0	118,027	
Assoc Director (Fin Mgmt)	00141 A	1.0	86,391	1.0	90,529	
Chief Audit and Final Review (DOT)	00143 A	1.0	115,022	1.0	118,433	
Contracts/Specs & Admin (DOT)	00139 A	1.0	94,364	1.0	97,142	
Administrator, Financial Management	00137 A	1.0	85,649	1.0	92,327	
Chief, Standards and Inspection	00136 A	1.0	64,187	1.0	66,048	
Asst Admin, Financial Mgmt	00134 A	2.0	124,193	2.0	130,690	
Programmer/Analyst II (Oracle)	00032 A	1.0	25,819	1.0	27,941	
Programmer/Analyst I (Oracle)	00028 A	1.0	22,817	1.0	24,919	
Fiscal Management Officer	00K26 A	2.0	111,107	2.0	115,038	
Executive Assistant	00118 A	2.0	76,973	2.0	83,011	
Clerk Secretary	00K16 A	1.0	42,478	1.0	46,730	
Subtotal		16.0	\$1,085,929	16.0	\$1,138,521	
Turnover			(483,060)		(\$803,322)	
Cost Allocations from Payroll Clearing - Infr Engr.			1,157,693		799,714	
<b>Total Salaries</b>		16.0	\$1,760,562	16.0	\$1,134,913	
Benefits						
Retirement			325,828		239,261	
Medical			257,445		190,062	
FICA			134,682		86,821	
Retiree Health			56,214		41,201	
Payroll Accrual			8,104		6,008	
<b>Total Salaries and Benefits</b>		16.0	\$2,542,835	16.0	\$1,698,266	
Cost Per FTE Position			158,927		106,142	
Statewide Benefit Assessment			66,902		44,262	
Payroll Costs		16.0	\$2,609,737	16.0	\$1,742,528	

## Department of Transportation Management and Budget

		FY 2007		FY 2008	
	<u>Grade</u>	FTE	Cost	FTE	Cost
Purchased Services					
Medical Services			6,455		6,455
Training and Educational Services			1,000		1,000
Building and Grounds Maintenance			2,273		2,273
Information Technology			237,944		237,944
Legal Services			3,465		3,465
Management and Consultant Services			113,036		-
Clerical and Temporary Services			1,294		1,294
Other Contract Services			532,543		532,543
Total			\$898,010		\$784,974
<b>Total Personnel</b>		16.0	\$3,507,747	16.0	\$2,527,502
Distribution by Source of Funds					
Other Funds		16.0	3,507,747	16.0	2,527,502
<b>Total: All Funds</b>		16.0	\$3,507,747	16.0	\$2,527,502

		FY 2007		FY 2008	
	Grade	FTE	Cost	FTE	Cost
Classified					
Chief Engineer (DOT)	00149 A	1.0	143,187	1.0	146,460
Deputy Chief Engineer (DOT)	00145 A	3.0	358,910	3.0	365,886
Associate Chief Engineer	00143 A	2.0	228,012	2.0	230,762
Managing Engineer (DOT)	00141 A	5.0	504,247	5.0	516,982
Chf Special Projects Engr	00140 A	1.0	94,920	1.0	97,768
Asst Motor Vehcl Admim Fld Svs	00139 A	1.0	97,826	1.0	98,671
Chf Civil Engr (Bridge Design)	00138 A	2.0	178,211	2.0	189,615
Chf Civil Engr (Const & Maint)	00138 A	3.0	271,370	3.0	232,978
Chf Civil Engr (Materials)	00138 A	1.0	90,490	1.0	92,172
Chf Civil Engr (Road Design)	00138 A	1.0	89,094	1.0	92,637
Chf Civil Engr (Tran Planning)	00138 A	1.0	90,944	1.0	93,627
Chf Civil Engr(Traffic Design)	00138 A	2.0	158,498	2.0	161,184
Admstr Extnl Cvl Rigt Prgm	00136 A	1.0	81,494	1.0	83,938
Internal Audit Manager (DOA)	00136 A	2.0	148,020	2.0	156,760
Mgr Of Survey Operations (DOT)	00135 A	1.0	83,826	1.0	86,249
Mgr,St Traffic Operat Ctr (DOT	02835 A	1.0	81,641	1.0	82,073
Sprv Civil Engr (Const & Main)	02835 A	2.0	161,982	2.0	166,755
Sprv Civil Engr (Road Design)	02835 A	2.0	159,367	2.0	164,040
Hwy Const & Maint Op Mgr	02833 A	7.0	525,977	7.0	531,104
Asst Admin, Financial Management	00134 A	1.0	59,099	1.0	47,066
Chief, Program Development	02834 A	1.0	75,502	1.0	77,066
Chf Of Elec & Trff Cnstr Projt	02833 A	1.0	75,850	1.0	76,077
Fleet Management Officer (DOT)	02833 A	1.0	75,774	1.0	77,065
Health And Safety Officer (DOT	00133 A	1.0	75,812	1.0	77,053
Prin Civil Engnr (Design)	00033 A	12.0	870,973	12.0	875,012
Prin Civil Engnr (Materials)	00033 A	7.0	529,637	7.0	547,637
Prin Civil Engr (Cont & Maint)	00033 A	3.0	225,469	3.0	234,928
Chf Real Estate Specilaist (DOT)	00032 A	3.0	220,039	3.0	226,601
Princ Prop Mgmt Officer	02832 A	1.0	69,987	1.0	72,064
Proff Land Surveyor	00032 A	5.0	357,254	5.0	292,893
Real Estate Appraiser III	00032 A	1.0	73,751	1.0	75,952
Sprvg Landscape Architect	00032 A	1.0	74,141	1.0	76,344
Chief Standars & Inspection	02831 A	1.0	70,934	1.0	73,024
Chief Preaudit Supervisor	02831 A	1.0	67,310	1.0	67,310
Industrial Rep (Bus & Indust)	00131 A	1.0	76,292	1.0	78,581
Programming Services Officer	00131 A	2.0	132,541	2.0	136,466
Sr Civil Engnr (Const & Maint)	00031 A	15.0	1,041,755	15.0	1,177,896
Sr Civil Engnr (Design)	00031 A	17.0	1,104,484	17.0	1,149,958
Sr Civil Engr (Materials)	00031 A	3.0	208,674	3.0	209,960
Sr Civil Engr (Trans Planning)	00031 A	2.0	139,977	2.0	143,384
Supervising Accountant	00131 A	1.0	68,575	1.0	71,491

		FY 2007		Y 2007 FY 2008	
	<u>Grade</u>	FTE	Cost	FTE	Cost
Supervising Accountant	02831 A	2.0	113,373	2.0	113,373
Suprvg Historic Pres Spec	00031 A	1.0	72,304	1.0	74,391
Supvr, Materials Standards Compl	00031 A	1.0	70,686	1.0	73,116
Supvsg Planner	02831 A	3.0	207,455	3.0	213,624
Sr Environmental Scientist	00030 A	1.0	62,190	1.0	64,055
Chief Comm. Liaison Officer	02829 A	1.0	38,678	1.0	63,569
Prin Real Estate Specialist	00029 A	2.0	131,937	2.0	135,861
Principal Chemist	00029 A	1.0	65,493	1.0	67,418
Principal Planner	00029 A	2.0	130,063	2.0	135,247
Real Estate Appraiser II	00029 A	3.0	190,258	3.0	195,258
Chief Implementation Aide	00028 A	1.0	63,156	1.0	65,007
Chief Implementation Aide	00128 A	1.0	54,678	1.0	57,713
Geographic Info Sys Spec II	00028 A	5.0	697,784	5.0	799,714 <sup>(1)</sup>
Monitor Advocate/Chp Coord	00028 A	1.0	54,895	1.0	56,542
Prin Accounting Pol & Method Anaylst	00028 A	1.0	46,307	1.0	46,307
Prin Historic Pres Specialist	00028 A	1.0	60,090	1.0	64,202
Prin Program Analyst	00K28 A	1.0	68,413	1.0	70,451
Principal Auditor	00028 A	1.0	63,205	1.0	65,089
Supvrg Electrical Inspector	00028 A	1.0	63,987	1.0	65,874
Civil Engineer	00027 A	14.0	710,580	14.0	755,242
Civil Engineer	02927 A	1.0	44,593	1.0	44,593
Engineering Tech IV (Const Rcrd)	00027 A	2.0	120,318	2.0	123,900
Engr Tech Iv (Materials)	00027 A	2.0	122,183	2.0	125,774
Engring Tech Iv(Adminstr Svr)	00027 A	2.9	172,347	2.9	177,603
Engrng Tech Iv (Const & Maint)	00027 A	29.0	1,739,443	29.0	1,658,598
Engrng Tech Iv (Natur Resources)	00027 A	1.0	57,772	1.0	61,887
Real Estate Appraiser I	00027 A	3.0	136,069	3.0	140,959
Principal Research Technician	00127 A	1.0	53,892	1.0	57,332
Sprvg Bridge Safety Inspector	00027 A	1.0	61,530	1.0	63,345
Sr External Equal Opp Comp Off	00027 A	4.0	223,668	4.0	227,169
Chief of Motor Pool & Maintenance	00026 A	1.0	49,267	1.0	52,119
Environmental Scientist	00026 A	2.9	141,946	2.9	148,773
Fiscal Management Officer	00K26 A	3.0	181,813	3.0	285,185
Sr Landscape Architect	00026 A	1.0	49,839	1.0	52,119
Sr Planner	00026 A	1.0	59,840	1.0	62,120
Sr Real Estate Specialist	00026 A	7.0	500,234	7.0	513,098
Survey Party Chief	00026 A	4.0	230,229	4.0	237,099
Civil Engineering Associate	00025 A	3.0	125,636	3.0	133,608
Sr Auditor	00025 A	5.0	264,292	5.0	278,468
Sr Industrial Safety Specialist	00025 A	2.0	90,159	2.0	93,360
Community Liaison Officer	00024 A	2.0	104,514	2.0	109,096

		FY 2007		FY 2008	
	Grade	FTE	Cost	FTE	Cost
Asst Building & Grounds Off	00024 A	1.0	53,169	1.0	55,116
Records Analyst	00024 A	1.0	40,288	1.0	42,797
Sr Photographic Specialist	00024 A	2.0	102,564	2.0	105,905
Bridge Safety Inspector	00023 A	3.0	151,886	3.0	156,810
Chemist	00023 A	1.0	52,156	1.0	53,705
Contract Compliance Officer	00023 A	1.0	39,125	1.0	41,472
Electrical Inspector (Trans)	00023 A	6.0	263,591	6.0	275,046
Electrical Inspector (Trans)	03423 A	3.0	139,497	3.0	145,366
Engr Tech III (Administr Svrs)	00023 A	7.0	337,084	7.0	353,712
Engr Tech III (Const & Maint)	00023 A	26.0	1,284,389	26.0	1,430,443
Engr Tech III (Const & Maint)	02923 A	2.0	91,589	2.0	98,880
Engr Tech III (Materials)	00023 A	27.0	1,478,841	27.0	1,498,350
Engr Tech III(Surveyor-In-Trng)	00023 A	2.0	103,918	2.0	107,014
Office Manager	00123 A	2.0	98,220	2.0	103,479
Office Manager	00K23 A	2.0	108,384	2.0	112,993
Real Estate Specialist	00023 A	5.0	225,388	5.0	233,189
Senior Accountant	00023 A	2.0	89,068	2.0	90,586
Senior Draftsperson	00023 A	1.0	53,327	1.0	54,882
Auditor	00K22 A	4.0	171,679	4.0	172,838
Planner	00022 A	5.0	246,885	5.0	254,969
Asst Administrative Officer	00021 A	1.0	45,695	1.0	47,066
Systems Support Technician II	00021 A	1.0	48,064	1.0	49,495
Engineering Tech II (Constr Rec)	00019 A	8.0	355,593	8.0	368,876
Engr Tech II (Const & Maint)	00019 A	41.0	1,889,443	41.0	1,911,265
Engr Tech II (Materials)	00019 A	7.0	305,309	7.0	316,244
Engr Tech II (Survey)	00019 A	6.0	261,801	6.0	265,862
Engr Tech II (Survey)	00319 A	1.0	43,515	1.0	45,515
Engr Tech II (Administratv Svs)	00019 A	2.0	90,648	2.0	91,464
Research Technician	00019 A	1.0	34,807	1.0	35,671
Road Maintenance Sprvr (Traffic)	02919 A	1.0	39,145	1.0	42,250
Automotive Service Specialist	00018 A	1.0	37,372	1.0	39,197
Billing Spec. (DOT)	00018 A	8.0	298,229	8.0	300,259
Executive Assistant	00118 A	2.0	77,771	2.0	82,888
Highway Maintenance Operator II	03418 G	1.0	41,733	1.0	41,985
Systems Support Technician I	03418 A	1.0	41,723	1.0	43,452
Clerk Secretary	00K16 A	5.0	195,770	5.0	204,644
Data Control Clerk	00015 A	2.0	80,022	2.0	80,402
Fiscal Clerk	00014 A	1.0	38,301	1.0	39,450
Engineering Technician I	00013 A	38.8	1,494,359	38.8	1,623,114
Prin Clerk-Typist	00012 A	1.0	37,439	1.0	38,561
Sr Word Processing Typist	00012 A	2.0	70,198	2.0	71,042

		FY 2007		FY 2008		
	Grade FTE	Cost	FTE	Cost		
Semi-Skilled Laborer	00310 G 2.0	34,469	2.0	35,502		
Subtotal	479.6	\$27,429,416	479.6	\$28,443,503		
Turnover		(539,949)		(1,241,703)		
Cost Allocations to Central Management		(145,466)		-		
Cost Allocations to Mangement & Budget		(1,157,693)		(799,714)		
Cost Allocations to Infrastructure Maintenance		(422,994)		-		
<b>Total Salaries</b>	479.6	\$25,163,314	479.6	\$26,402,086		
Benefits						
Retirement		4,630,049		5,483,710		
Retiree Health		782,816		961,445		
Medical		4,483,809		5,873,208		
FICA		1,927,494		2,124,121		
Holiday		1,204		1,204		
Payroll Accrual		130,664		140,166		
<b>Total Salaries and Benefits</b>	479.6	\$37,119,350	479.6	\$40,985,940		
Cost Per FTE Position		77,396		85,459		
Temporary and Seasonal		-		1,323,604		
Statewide Benefit Assessment		957,450		1,031,265		
Payroll Costs	479.6	\$38,076,800	479.6	\$43,340,809		
Purchased Services						
Design and Engineering Services		31,408,109		31,420,109		
Training and Educational Services		77,692		77,693		
Buildings and Grounds Maintenance		5,130		5,130		
Information Technology		256,858		256,858		
Legal Services		1,690		1,690		
Management and Consultant Services		2,297		1,390,481		
Clerical and Temporary Services		734		734		
Other Contract Services		340,222		340,222		
University and College Services		193,568		193,568		
Total		\$32,286,300		\$33,686,485		
<b>Total Personnel</b>	479.6	\$70,363,100	479.6	\$77,027,294		

	FY 2007		FY 2008	
	Grade FTE	Cost	FTE	Cost
Distribution by Source of Funds				
Federal Funds	439.9	64,540,507	451.7	72,548,167
GARVEE (allocation included in federal)		[5,323,419]		[5,812,839]
General Obligation Bonds (included in federal)		[6,222,000]		[6,781,493]
Other Funds	38.0	5,574,396	26.2	4,209,957
Restricted Receipts	1.7	248,197	1.7	269,170
<b>Total: All Funds</b>	479.6	\$70,363,100	479.6	\$77,027,294

## Department of Transportation Infrastructure (Maintenance)

		F	Y 2007	FY	2008
	<b>Grade</b>	FTE	Cost	FTE	Cost
Classified					
Adminstr, Hwy & Brdg Maint	00145 A	1.0	108,639	1.0	111,841
Deputy Administr, Hwy & Brdg Maint	00140 A	1.0	100,468	1.0	103,445
Hwgy Const & Maint Oper Mgr	02833 A	2.0	133,551	2.0	142,633
Chf Hwgy Maint Field Oper	02835 A	2.0	156,566	2.0	168,247
Sprv Civil Engr (Const & Main)	02835 A	1.0	74,139	1.0	76,328
Asst Admin, Financial Mgmt	00134 A	1.0	71,357	1.0	76,637
Fleet Management Officer (DOT)	02833 A	2.0	137,197	2.0	143,728
Hwy Maint Superintendent (Traffic)	02925 A	1.0	47,490	1.0	50,577
Chf Hghwy Maint Supervisor	02931 A	1.0	70,394	1.0	72,445
Sr Civil Engineer (Const & Maint)	02931 A	1.0	40,775	1.0	41,997
Programming Services Officer	00131 A	1.0	66,447	1.0	64,314
Civil Engineer	02927 A	1.0	43,053	1.0	44,943
Engineering Tech IV (Const & Maint)	02927 A	1.0	58,798	1.0	60,545
Chf Of Mtr Pool & Maintenance	02926 A	1.0	52,727	1.0	56,334
Business Management Officer	02926 A	1.0	54,727	1.0	57,233
Sr. Landscape Architect	02926 A	1.0	55,203	1.0	56,845
Highway Mant Superintendent (Roads)	02925 A	7.0	331,280	7.0	350,032
Hwy Maint Superintendent (Bridges)	02925 A	1.0	39,858	1.0	39,858
Electrical Inspector	03423 A	9.0	386,493	9.0	439,804
Office Manager	02923 A	1.0	50,483	1.0	51,983
Maintenance Superintendent	02922 A	1.0	42,118	1.0	43,944
Asst Adm Off	03421 A	1.0	44,565	1.0	45,856
Supervising Preaudit Clerk	02921 A	1.0	47,295	1.0	48,684
Road Maint Supervisor (Paving)	02919 A	1.0	43,216	1.0	44,511
Road Maintenance Superv (Bridges)	02919 A	2.0	74,427	2.0	78,227
Road Maintenance Suprvr (Roads)	02919 A	18.0	640,034	18.0	787,905
Automotive Service Specialist	03418 A	1.0	32,447	1.0	32,447
Billing Spec. (DOT)	03418 A	5.0	210,323	5.0	210,019
Diesel Truck&Hvy Equip Mechanic	00318 A	4.0	171,089	4.0	177,318
Diesel Truck&Hvy Equip Mechanic	03418 A	7.0	254,743	7.0	263,999
Highway Maintenance Operator II	00318 G	18.0	687,556	18.0	713,548
Highway Maintenance Operator II	03418 A	8.0	302,205	8.0	309,855
Executive Assistant	00118 A	2.0	72,691	2.0	76,671
Bridge Maintenance Worker	03417 G	12.0	359,216	12.0	436,541
Prop Contrl & Supply Officer	02917 A	3.0	113,521	3.0	118,368
Communications Sys Oper (DOT)	03416 A	7.0	264,060	7.0	273,521
Landscape Maintenance Technician	03416 A	1.0	34,852	1.0	35,897

## Department of Transportation Infrastructure (Maintenance)

		]	FY 2007	I	FY 2008
	<b>Grade</b>	FTE	Cost	FTE	Cost
Warehouse Supervisor	02915 A	1.0	36,903	1.0	38,010
Carpenter	03414 G	3.0	96,906	3.0	98,923
Highway Maintenance Operator I	03414 G	35.0	1,131,900	35.0	1,176,120
Highway Maintenance Operator I	00314 G	56.0	1,897,772	56.0	1,969,210
Mason	00314 G	3.0	101,618	3.0	103,089
Mason	03414 G	4.0	136,062	4.0	140,143
Mechanical Parts Storekeeper	00313 A	4.0	137,966	4.0	142,668
Mechanical Parts Storekeeper	03413 A	3.0	96,319	3.0	100,695
Highway Graphics Technician	03420 A	3.0	113,207	3.0	117,479
Laborer Supervisor	02913 G	1.0	36,716	1.0	37,817
Sr Janitor	03412 A	1.0	33,881	1.0	35,508
Motor Equipment Operator	00311 G	2.0	66,317	2.0	68,670
Motor Equipment Operator	03411 G	4.0	130,223	4.0	133,168
Semi-Skilled Laborer	03410 G	5.0	140,532	5.0	148,570
Subtotal		254.0	\$9,630,325	254.0	\$10,217,150
Overtime			2,108,904		2,208,904
Turnover			(678,403)		(280,997)
Cost Allocations from Payroll Clearing - Infr Engr.			422,994		-
<b>Total Salaries</b>		254.0	\$11,483,820	254.0	\$12,145,057
Benefits					
Retirement			1,942,483		2,281,242
Medical			2,599,263		3,152,527
FICA			912,557		924,316
Retiree Health			296,221		366,397
Holiday Pay			36,535		36,535
Payroll Accrual			56,460		61,566
<b>Total Salaries and Benefits</b>		254.0	\$17,327,339	254.0	\$18,967,640
Cost Per FTE Position			68,218		74,676

## Department of Transportation Infrastructure (Maintenance)

		F	FY 2007	F	FY 2008
	<u>Grade</u>	FTE	Cost	FTE	Cost
Workers Compensation			4,032		4,032
Statewide Benefit Assessment			356,247		387,510
Payroll Costs		254.0	17,687,618	254.0	19,359,182
Purchased Services					
Medical Services			13,906		13,903
Design and Engineering Services			29,850		29,850
Training and Educational Services			2,000		2,000
Buildings and Grounds Maintenance			481,950		481,950
Other Contract Services			7,500		7,500
Total			\$535,206		\$535,203
<b>Total Personnel</b>		254.0	\$18,222,824	254.0	\$19,894,385
<b>Distribution by Source of Funds</b> Other Funds		254.0	18,222,824	254.0	19,894,385
Total: All Funds		254.0	\$18,222,824	254.0	\$19,894,385

## Footnotes

#### **Department of Administration**

- 1. Legal services for the Judicial Nominating Commission.
- 2. Transfer of Administrative Adjudication unit from the Department of Environmental Management to the Department of Administration/Legal Services program.
- 3. Transfer of seven (7.0) Motor Vehicle Appeals Officer positions back to the Registry of Motor Vehicles in the Department of Revenue; positions do not perform primarily legal work.
- 4. Outside legal counsel engaged to assist and advise the Legal Services relating to labor relations issues and labor negotiations.
- 5. Proposed reduction of a Supervisor of Financial Reporting and Financial Management position.
- 6. Two full-time equivalent positions transferred from the Department of Administration/Budget Office to the Department of Revenue. One to the Director's Office and one to the Office of Property Valuation.
- 7. Contract services for development of cost allocation plans (FY 2007), actuarial study of retirement plans (FY 2007) and economic forecasting services (FY 2007 and FY 2008).
- 8. Transfer of Sr. Public Health Promotion Specialist position from the Department of Health in exchange for the transfer of a Policy Analyst position from the Statewide Planning program to the Department of Health (see footnote #29).
- 9. Contract services to conduct training courses and seminars for purchasing staff.
- 10. Contract services to assist the state with the building recycling and refuse contract with the goal of reducing waste disposal costs and increasing recycling at state buildings. Contract services to assist in the review and analysis of various efforts relating to Purchasing initiated by the Governor's Fiscal Fitness program.
- 11. Student interns assisting with various audits.
- 12. Contract services to assist in the preparation of a complex and comprehensive risk assessment plan.
- 13. Contract services to conduct a Quality/Peer Review, which is required as of 1/1/07 by the Institute of Internal Auditors of all internal audit agencies.
- 14. Proposed reduction of two (2.0) FTE positions in the Employee Training Unit.
- 15. Legal services relating to the creation of a retiree health trust fund.
- 16. Employee benefits consulting services with Hewitt Associates.

- 17. Outside legal counsel for the Personnel Appeal Board relating to appeals.
- 18. Overtime required at various state owned building during snow storms, building maintenance, janitorial services, etc.
- 19. Janitorial, trash removal, extermination services, ground maintenance, and HVAC system expense.
- 20. Contract services relating to the operation of the Central Power Plant.
- 21. Transfer of twenty (20.0) FTE positions to the new Office of Energy Resources.
- 22. Proposed reduction of six (6.0) Painter and two (2.0) Power Plant Operator positions.
- 23. Contract services for Leaders in Energy Efficient Design (LEEDS) training.
- 24. Stenographer for recording Contractor's Registration Board's monthly meeting.
- 25. Technical Support Interns to staff the IT help desk.
- 26. Funding related to the implementation of RI-FANS, the state's integrated financial management system.
- 27. Performers for Summer Reading Program at all public libraries and workshops for librarians to enhance services.
- 28. Statewide Library delivery network and shipping/warehousing of talking book collection at Perkins School for the Blind.
- 29. Transfer of position to the Department of Health in exchange for position transfer to the Department of Administration/Purchasing program (see footnote #8).
- 30. Federal funding to complete an updated statewide electronic land use database air photo land cover interpretation.
- 31. Consultant to provide facilitation workshops and staff training to support the development of an update to the Economic Development Policies and Plan element of the State Guide Plan.
- 32. Includes funding for RI Housing for administrative work on the lead hazard control program; funding for public relations work to assist in outreach efforts for the new Safe Routes to Schools Program; technical assistance in land use for municipalities; and to provide targeted outreach to better engage disadvantaged populations in the state's transportation planning process. Funding is also included for air quality conformity analysis for the transportation program.
- 33. FTE transferred back from Human Resources Service Center whose duties did not entail human resources.

- 34. Clothing allowance paid to Sheriffs and Capitol Police in accordance with contract provisions.
- 35. Temporary services to assist with Emergency Fuel Assistance telephone lines during November through April.
- 36. Contractual services with various non-profit agencies to conduct energy studies.
- 37. The Assessed Fringe Benefit Internal Service Fund is funded from the Statewide Benefit Assessment, which is budgeted in each agency as part of personnel funding. This assessment is intended to cover costs associated with Worker's Compensation payments, staffing of the State Employee's Worker's Compensation unit, Severance costs, Unemployment costs, and the State Employee Assistance Program. In order to avoid double counting with the funding reflected in the Statewide Benefit Assessment, the expenditures associated with the non-payroll portion of this fund are not reflected in the department or statewide totals. Funding and FTE's associated with the staffing in this fund are still included in the department and statewide totals in order to capture all state positions and associated funding.

#### **Department of Labor and Training**

1. Reduction of 12.0 FTE positions due to funding changes.

#### **Department of Revenue**

- 1. Filled positions transferred from the Department of Administration/Legal Services program in the FY 2007 enacted budget.
- 2. New positions created in the FY 2007 enacted budget.
- 3. New position created in the FY 2007 enacted budget.
- 4. Position transferred from the Department of Administration/Budget Office.
- 5. New positions requested by the Lottery Division due to auditing requirements relating to the increase in the number of video lottery terminals in recent years.
- 6. New position created in the FY 2006 enacted budget, but not filled in FY 2006; the budget recommendation anticipates the position will be filled in 2007.
- 7. New positions created in the FY 2007 enacted budget.
- 8. Two Tax Policy Analyst positions created in the FY 2007 enacted budget, but only one was funded in FY 2007. The budget recommendation anticipates one being filled in February 2007 (FY 2007) and the second filled in September 2007 (FY 2008).

- 9. Position transferred from the Department of Administration/Budget Office.
- 10. Contract services to assist with Motor Vehicle Excise Tax Phase-out calculations.
- 11. Seasonal employees hired during tax return season.
- 12. Contract services for lockbox, International Fuel Tax Association (IFTA), electronic funds transfer, and Internet portal services.
- 13. Seven Motor Vehicle Appeals Officers were transferred back to the Registry of Motor Vehicles from the Department of Administration/Legal Services because the work they perform is not primarily legal work.
- 14. Payments to current employees who provide Spanish Interpretation services in addition to required work.
- 15. Janitorial and snow removal at Middletown, Westerly and Woonsocket branches; janitorial services at Harrington Hall (Operator Control).
- 16. Security services including Brinks and Capitol Police.
- 17. Contract services for PRISM, CMAQ and CDLIS federal grant projects.
- 18. Temporary clerical and data entry services to assist with Registry backlogs.

#### **Secretary of State**

1. Reflects the addition of 0.1 FTE starting in FY 2007 to meet current program costs.

#### **Rhode Island Ethics Commission**

1. Position was upgraded during FY 2007 from a Staff Attorney IV position.

#### **Department of Children, Youth and Families**

1. Additional FTE's for the opening of the new Rhode Island Training School. These positions are funded for nine months of FY 2008 due to the new facility's scheduled opening in November, 2007.

#### **Department of Elderly Affairs**

1. Position is eliminated due to upgrade of the incumbent to an Associate Director position.

#### **Department of Health**

- 1. Reflects unavailable federal resources for lead analysis.
- 2. Reflects program reduction to Maternal and Child Health (MCH) for administrative and data analysis functions.
- 3. Reflects full program funding with no program cost allocation in FY 2008. Department's practice of allocating program payroll costs is reflected in and at the position level instead of at the summary level of all positions.
- 4. Reflects the elimination of functions/activities that are related to state and/or federal mandates for the following: Tanning 0.4; Radon Control 1.83 FTEs; Radioactive Materials 1.6 FTEs; Bottled Water 0.5 FTE; Public Swimming Pools and Spas 0.5 FTE; Environmental Health/X-Ray 0.5 FTE; and Smoking Compliance 0.5 FTE. To note: Totals may not agree due to rounding errors.

#### **Department of Human Services**

- 1. In Individual and Family Support, two new positions are added for eligibility documentation and review.
- 2. In Health Care and Quality, one new position is added for assumption of management of Medicaid benefits for most of the DCYF caseload.
- 3. Thirty-one (31) FTE are removed from dietary services at the Veteran's Home. The service will be contracted by an outside vendor.

#### Department of Mental Health, Retardation, and Hospitals

- 1. Beginning in FY 2007, 7.0 FTE associated with the Facilities and Maintenance centralization were transferred back to the Developmental Disabilities program from the Department of Administration. In the FY 2007 enacted budget, these positions were transferred to the Department of Administration.
- 2. The 21.0 FTE reduction in FY 2008 in the Developmental Disabilities program reflects a staff reduction associated with the consolidation of clients into 38 group homes.
- 3. The 200.3 FTE reduction in FY 2008 in the Hospital program reflects three structural changes in the Hospital, including: a 98.0 FTE reduction for the privatization of the Dietary Services function; a 85.0 FTE reduction for the privatization of the Housekeeping Services; and a 17.3 FTE reduction due to the consolidation of Hospital facilities from the Virks building to the Mathias building, and a restructuring of nursing, administration, and medical services staff.

#### **Elementary and Secondary Education**

1. New positions to manage the School Construction Aid program and ensure the effective implementation of new program regulations.

#### **Rhode Island Higher Education Assistance Authority**

1. A portion of personnel costs are allocated to Tuition Savings.

#### **Rhode Island Public Telecommunications Authority**

1. Represents the reduction of 1.4 vacant FTE, formerly funded under a grant from the Corporation for Public Broadcasting.

#### Corrections

- 1. Unnegotiated COLA adjustments with RIBCO and other unions for FY 2005, FY 2006, and FY 2007.
- 2. 4.0 positions added to Reintegration Center in FY 2008 for start-up and shakedown activities.
- 3. 6.0 positions (1.0 physician extender, 3.0 CO nurses, 2.0 clinical social workers) added in FY 2007 and FY 2008 to the FY 2007 enacted FTE cap to address increase in inmate population.
- 4. 6.0 CO's added in FY 2008 reflecting filling of CO FTE's held vacant in FY 2007 to conform with enacted FTE cap.

#### Judiciary

- 1. Vacant position eliminated in FY 2008 recommendation.
- 2. Reflects loss of federal funding for Adult Drug Court program.

#### **Military Staff**

- 1. Five maintenance positions added for FY 2007 and FY 2008.
- 2. One planning position added due to increase in federal funds.

#### **State Police**

- 1. Position overseeing Airport Police.
- 2. Positions for Fusion Center transferring from Datalogic/Homeland Security Grants.
- 3. Datalogic positions for Project Safekids and RILETS Technician for local police departments.

#### **Office of the Public Defender**

1. Adult Drug Court loss of federal funds.

#### **Department of Environmental Management**

- 1. Number of positions decreased from FY 2007 level to reflect vacancies and removal of positions from the roster.
- Transfer of Administrative Adjudication Hearing Officers (3.0 FTE) from the Department of Environmental Management to the Department of Administration/Legal Services Program. Layoff of unclassified Administrative Assistant and classified Senior Word Processing Typist (2.0 FTE)
- 3. Elimination of Chief of Planning and Development position due to retirement of incumbent in first quarter of FY 2008.
- 4. Elimination of vacant Deputy Chief of Enforcement.
- 5. Number of positions decreased from FY 2007 level to reflect vacancies and removal of positions from the roster.
- 6. Number of positions increased from FY 2007 level to reflect filled status.
- 7. Elimination of Senior Natural Resource Specialist in the Planning Division due to impending retirement of incumbent (1.0 FTE). Elimination of vacant Environmental Criminal Investigator position in Criminal Investigation (1.0 FTE).
- 8. Number of positions decreased from FY 2007 level to reflect vacancies and removal of positions from the roster.
- 9. Layoff of Principal Sanitary Engineer in the Wastewater Treatment Facility Sludge Management Program due to program contraction (1.0 FTE). Layoff of an Air Quality Specialist and a Supervising Air Quality Specialist due to Stage II Vapor Recovery Program contraction (2.0 FTE).

#### **Coastal Resources Management Council**

1. Overtime costs completely federally funded. Costs for engineering team to attend semimonthly night time meeting when needed for expertise on applications. Also includes clerical and fiscal overtime.

#### **State Water Resource Board**

1. Water audits FY 2006 reappropriation of Supplemental water study unspent balance in 07 req.

#### **Department of Transportation**

1. Reflects the transfer back to the Department of Transportation of seven Information Technology FTEs which were originally part of the Department of Administration consolidation effort included in the FY 2007 working budget.

# Glossary

#### Glossary

#### **Benefits**

Benefits paid to state employees include **Retirement**, the state's contribution to the Employee Retirement System (including payments to retirees for health insurance, and, for members of the Laborer's International Union, the portion of salary increases contributed to the union's national pension plan); **FICA**, the state's cost for social security and Medicare tax contributions; **Medical**, the annual cost of all medical (including dental and vision plans) plans; (which includes Medical Benefits Salary Disbursements, the bonus amount paid to employees who waive medical insurance); and **Retiree Health**, the portion of employee post-retirement medical costs paid by the state. Under **Other Benefits** are included certain special contract stipends, employer cost group TDI payments, and group life insurance.

#### Classifications

The classification of state service is divided initially into four classes of employment: (1) statutory, (2) unclassified, (3) classified, and (4) non-classified. *Statutory* positions are those established by law with the salary determined by the legislature (or in the case of legislators, by the Constitution itself). *Unclassified* positions are those established by law and governed by the unclassified pay plan, and include generally the employees of elected officials, courts, boards and commissions, and various positions of a policy-making character. *Classified* positions are those covered by the merit system with salaries governed by the classified pay plan. *Non-classified* positions are those administrative staff and faculty positions working under contract terms for the Board of Governors for Higher Education, the Board of Regents for Elementary and Secondary Education, and certain employees of employment there are also limited period positions which are established to meet emergencies, seasonal requirements or unusually heavy work loads during the year of which are limited to the time period established in a specific federal grants.

#### Cost Allocation Adjustments

Funding for cost allocated positions are now appropriated and displayed in the expending agency/program to record the true costs with its associated expenditures program.

#### Distribution by Source of Funds

The Personnel Supplement depicts the distribution of each agency and program's personnel costs and FTE's by source of funds. Theses funds are: General Revenue (state tax and departmental receipts credited for discretionary appropriation), Federal Funds (categorical and block grants from the federal government), Restricted Receipts (receipts to be collected and expended for purposes confined to those specified in the R.I. General Laws), Other Funds (funds not included in the previous three categories, including university and college tuition fees, the dedicated gas tax, and R.I. Capital Plan funds), and Internal Service Funds (programs providing certain state services that are provided centrally, which are shown for display purposes in the supplement since the costs are reflected in the budgets of the user agencies). A separate subcategory, Garvee/Motor Fuel Bond Funds, is also presented. These are positions involved in the accelerated highway construction program that are financed by funds borrowed against future pledges of Federal highway funds and two cents of the gasoline tax. The Personnel Supplement depicts personnel expenditures in all these fund sources, with the exception of the State Assessed Fringe Benefit Fund (see statewide benefit assessment entry below).

#### Educational Incentives

Upon successful completion of a four-course curriculum incentive in-service training program approved by the personnel administrator, a state employee shall be granted a one-step pay increment next above the current base step (or if the employee is at the maximum of the grade the employee shall receive a pay increment equal in amount to the last step in the pay grade), the increment to be retained, separate and apart from any salary or longevity increase that the employee may at that time or thereafter receive (RIGL 36-4-14). The incentive program was amended in FY 2001. The above applies only to employees hired before July 1, 2001. Employees are limited to a single four-course incentive. Employees hired after July 1, 2001 are eligible for plan or plans provided for in the Personnel Rules.

#### Full-Time Equivalent (FTE) Positions

This presentation is made on the basis of full-time equivalent positions (FTE). As specified in the FY 1998 Appropriation Act, positions whose employment does not exceed twenty-six consecutive weeks, or whose scheduled hours do not exceed nine hundred twenty-five hours in a one-year period, are not included as FTE positions. For all included positions with assigned hours, the FTE count of a position or positions is based upon the ratio of part-time to full-time hours for that class of position (35 or 40 hours); for limited period positions, it is the fraction equaling the number of planned pay periods divided by 26. The Appropriation Act for the current year establishes an FTE cap for each department and agency. The cap is not defined by program or funding source, but on a department-wide basis. Adjustments to the FTE cap can be made at the recommendation of the State Budget Office by agreement of the Governor, the Speaker of the House, and the Senate majority Leader. The Personnel Supplement depicts the current year and budget year request, including any requested increases or decreases. Certain positions that perform federal funded sponsored research in Public Higher Education are no included in the FTE cap and are shown separately.

#### Internal Service Funds

This fund category represents services provided by a designated agency to other departments and agencies under a vendor-buyer relationship. The cost of the service is a general fund appropriation to the buying agency in specific non-personnel codes, with the vendor agency itemizing the operational costs within the internal service fund.

#### Longevities

Most classified and unclassified employees are granted longevity increases according to the following formula:

Years of Service	Percentage Increase on Base Rate			
5	5%			
11	10%			
15	15%			
20	17.5%			
25	20%			

Nonclassified employees of the Board of Governors for Higher Education, Board of Regents for Elementary and Secondary Education, and the Rhode Island Public Telecommunications Authority are entitled to a longevity payments (RIGL 16-59-7.2, 16-60-7.2, 16-61-8.1, respectively) in the amount of five percent (5%) of base salary after ten (10) years of service and increasing to a total of ten percent (10%) of base salary after twenty (20) years of service. The longevity payments apply only to employees under the grade of nineteen (19).

Employees of the National Association of Government Employees (N.A.G.E) are entitled to a longevity payment in the amount of five percent (5%) of base salary after fifteen (15) years of service, seven and one-half percent (7.5%) of base salary after twenty (20) years of service and ten percent (10%) of base salary after twenty-five (25) years of service.

#### Pay Schedules

Listed with each classified and unclassified position in the supplement is a pay grade. The specific current base pay range for the grade can be found in the Appendix, under the classified or unclassified section. Letter designation to the right of the grade indicates the following:

- A, B, C (or no letter code) a graduated annual salary
- D a per diem or per meeting pay
- E a per diem or per meeting pay
- F a flat annual pay
- G a graduated hourly wage
- H a flat hourly wage
- J Lottery Commission pay schedules
- K a flat annual pay
- W a per week pay
- - no amounts scheduled currently

Letter designation to the left of the grade indicates the pay schedule for those positions in the Council 94 and Rhode Island Probation and Parole unions that were recently granted parity.

For example, the pay schedule for a senior clerk typist position is listed as 309A, classified, will be found in the table under the classified section next to grade 309.

Non-classified positions listed in the supplement include the pay range (in thousands) or flat pay currently scheduled for the position.

#### Payroll Accrual

Annually, at the end of the fiscal year, the State Controller's Office charges accrued payroll costs to all accounts that normally have payroll charges. The purpose of this accrual is to comply with basic principles of accounting by recognizing expenditures in the period incurred. Since the first pay period of each fiscal year does not always begin on July 1, some days of this pay period are worked in the old fiscal year, and some in the new fiscal year. In most years, in order to account for the additional cost associated with one net additional day each fiscal year, the state budgets a payroll accrual amount. The agencies budget 0.4 percent of certain payroll codes (direct salaries, overtime, Retirement, FICA) for payroll accrual, the equivalent of one-tenth of one pay period.

#### Personnel Supplement

Section 35-3-7(a) of the Rhode Island General Laws require the Governor to submit "a personnel supplement detailing the number and titles of positions of each agency and the estimates of personnel costs for the next fiscal year." The supplement lists by Department/Agency and by program the FTE positions by job title, the number of FTE's for each title, and the total salary cost for each title. Sums are provided for Salaries, Salaries and Benefits, Payroll Costs (which includes the Statewide Benefit Assessment, Worker's Compensation, and Temporary and Seasonal employment), Total Personnel (which includes Purchased Services).

#### Purchased Services

In addition to payroll items, purchased services are also listed in this document. Purchased services are defined as contracts with private firms or individuals for personal services that would otherwise be performed by state employees.

#### Salaries and Wages

The current year (FY 2007) and budget year (FY 2008) salary cost includes current educational incentives and prospective step and longevity increases. Also included are negotiated and estimated salary adjustments, retroactive payments, caseload settlements, and contract stipends under the various union contracts. Salaries also include overtime payments. Other salary categories depicted separately are limited period personnel, holiday pay (included in salaries and benefits) and temporary and seasonal wages (included in payroll costs).

#### Statewide Benefit Assessment

A biweekly assessment is applied to the amount of salaries and wages paid from all accounts and funds, effective August 1999 (Office of Management and Budget Circular A-87). This assessment is to pay for the following employee fringe benefits: services provided by the Donley Center; services of the Workers' Compensation Court; and the Division of Workers' Compensation administrative costs related to workers' compensation activities. The assessment was applied to: the above employee benefits; payments to Workers' Compensation providers; Workers' Compensation benefit payments to employees; the cost of operating the internal service fund; Unemployment Compensation payments; the Employee Assistance program; and payments to employees for unused leave upon their termination from state service.

The biweekly assessment is deposited into a separate fund, entitled the Assessed Fringe Benefits Administrative Fund. It is estimated that the biweekly assessment will be 3.8 percent of salaries and wages in FY 2007 and 3.9 percent in FY 2007, except for Military Staff, State Police troopers, Marshalls, Sheriffs, Capitol Police, and Lottery employees, whose assessment is 1.1 percent. The amounts budgeted in FY 2008 in the internal service fund, which are funded by the amounts to be charged to the agencies, are as follows: Workers' Compensation (\$16.698 million), Employee Assistance (\$175,000), Unemployment (\$846,061), and unused leave (\$8.176 million). The total displayed in the Personnel Supplement is \$25.895 million.

#### Turnover

This is the value of expected vacancies (salary only) budgeted for the current and budget years. There are two kinds of turnover expectancy. The first is normal savings which occur from employees leaving state service and new employees being hired, usually after a modest delay and at a lower cost than the departing employee. The second is managed turnover where the department or agency, by design, leaves positions vacant in order to achieve a certain level of savings.

#### Unemployment Compensation

Unemployment Compensation costs are not depicted separately as a personnel cost in the individual agency programs, unless they reflect estimated severance costs due to expected program reductions. They are reflected in the statewide benefit assessment.

#### Workers' Compensation Costs

With the exception of the some costs in the Departments of Corrections, Administration, and Children, Youth, and Families (for assault cases), Workers' Compensation benefit costs are not depicted separately as a personnel cost in the individual agency programs. They are now reflected in the statewide benefit assessment.